This is a summary English language version of the original Japanese Asset Management Report available on our Website. However, no assurance or warranties are given with respect to the accuracy or completeness of this summary English language version. The Japanese original shall prevail in the case of any discrepancies between this summary English language version and the Japanese original.

# **Invincible Investment Corporation**

#### **Asset Management Report**

Fiscal Period ended December 31, 2015 (July 1, 2015 to December 31, 2015)

#### Contents

Greetings from Naoki Fukuda, Executive Director of Invincible Investment Corporation and President & CEO of Consonant Investment Management Co., Ltd.

**Summary of Financial Results** 

Further External Growth

Continuous Improvement of Financial Condition

Strong Performance of Hotel Assets

- I. Asset Management Report
- II. Balance Sheet
- III. Statement of Income
- IV. Statement of Unitholders' Equity
- V. Notes
- VI. Statement of Cash Distribution
- VII. Statement of Cash Flows (Reference Information)

Overview of Unitholders/Investment Units

Portfolio Data

Newly Acquired 6 Hotels (acquired in January 2016)

Information for Unitholders

# Greetings from Naoki Fukuda, Executive Director of Invincible Investment Corporation and President & CEO of Consonant Investment Management Co., Ltd.

I would like to take this opportunity to express my sincere gratitude and appreciation to all investors in Invincible Investment Corporation ("INV") for your continued support.

It is my pleasure to provide you with a report on INV's asset management and financial results for the 25th period (covering the period from July 1, 2015 to December 31, 2015; the "Reporting Period").

During the Reporting Period, we conducted our second global public offering (the "Capital Increase") in two years that raised JPY 29.3 billion in funds. The proceeds from the Capital Increase were used together with new loans to acquire 11 hotels and 3 residential properties in July 2015. In August 2015, we acquired 3 hotels by utilizing the excess cash on hand from the Capital Increase along with new loans. As of the end of the Reporting Period, our portfolio consisted of 111 properties, and our asset size was JPY 173.8 billion (based on the acquisition price).

With respect to the property operations, the average daily rate (ADR) for hotels increased substantially, due in large part to the steep increase in the number of international inbound visitors to Japan, which nearly reached 20 million visitors annually. INV has adopted a variable rent structure at most of the hotels it owns, under which any increase in hotel revenue directly leads to an increase in INV's revenue. INV's operating revenue increased by JPY 1,889 million, or 38.0%, from the previous period to JPY 6,863 million due to the revenue contribution of the newly acquired assets referenced above together with an increase in variable rent revenue.

In regards to financial operations, we refinanced all existing loans in July 2015, and concurrently converted all debt to unsecured debt, lengthened and diversified the debt maturity periods and further reduced the interest rates. As of the end of the Reporting Period, the average interest rate on loans was 0.63%, substantially lower than 1.06% as of the end of the previous period.

As a result, net income increased by JPY 657 million, or 28.6%, from the previous period to JPY 2,952 million, and DPU (distribution per unit) increased by JPY 327, or 38.0%, from the previous period to JPY 1,187 (the total of JPY 948 from distribution of earnings per unit and JPY 239 from excess profit distribution per unit). The annual DPU for 2015, the sum of the DPU for the June and December 2015 fiscal periods, was JPY 2,047, a considerable increase of JPY 741, or 56.7%, from the previous year.

In January 2016, INV acquired 5 hotels and 1 residential property by utilizing cash-on-hand and new loans. INV also renewed the MOU with Fortress-related special purpose companies, concerning preferential negotiation rights for the acquisition of 10 additional hotels, including "Sheraton Grande Tokyo Bay Hotel." As of February 29, 2016, INV had preferential negotiation rights regarding 25 hotels and 9 residential properties. We will further seek to build a portfolio that demonstrates both high growth and stability by utilizing this extensive sponsor pipeline. With respect to INV's internal growth, we will continue our efforts to maximize the rent revenue from the hotel portfolio, which is expected to achieve high growth in the medium to long-term. In regards to financial operations, we will aim to further strengthen our bank formation and will also make efforts to diversify debt maturity periods, fix some of the interest rates and diversify financing methods, including issuing REIT bonds.

We maintain our policy to "increase distribution per unit," and will implement strategic initiatives to maximize unitholders' value.

Your continued support is highly appreciated.

Marki Fukuda

Naoki Fukuda

Executive Officer, Invincible Investment Corporation

President & CEO, Consonant Investment Management Co., Ltd.

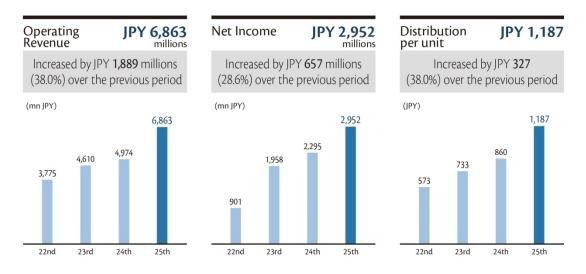
Fixed	The 25th fiscal period (the fiscal period ended	Per investment unit JPY
Distributions	December 2015)	1,187

(Note) The forward-looking statements, forecasts and goals mentioned above are based on available information, assumptions and estimates as of the end of February, 2016. These assumptions and estimates are unavoidably uncertain, and could be affected by various risks and factors beyond INV's control. Thus, no guarantee can be made regarding the realization of such future forecasts and targets, and actual results may vary significantly.

# Summary of Financial Results

	Period from January 1, 2014 to June 30, 2014	Period from July 1, 2014 to December 31, 2014	Period from January 1, 2015 to June 30, 2015	Period from July 1, 2015 to December 31, 2015
Operating Revenue (Thousands of yen)	3,775,772	4,610,717	4,974,760	6,863,775
Ordinary Income (Thousands of yen)	902,420	1,958,607	2,295,909	2,953,293
Net Income (Thousands of yen)	901,815	1,958,002	2,295,304	2,952,688
Net Assets (Thousands of yen)	36,373,796	61,392,392	61,731,550	91,758,194
Total Assets (Thousands of yen)	79,261,754	130,477,232	136,299,746	185,918,871
Net Assets per Unit (Yen)	23,121	23,005	23,132	28,731
Net Assets/Total Assets (%)	45.9	47.1	45.3	49.4
Distribution per Unit (Yen)	573	733	860	1,187
Number of Units Issued (Unit)	1,573,179	2,668,686	2,668,686	3,193,686

(Note) Figures are rounded down to the indicated unit and percentages are rounded to one decimal place. However, "Net Assets per Unit" are rounded to the nearest yen.

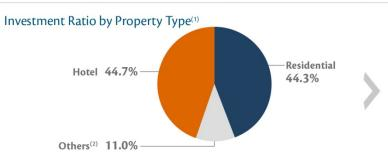


(Note) Figures are rounded down to the indicated unit and percentages are rounded to one decimal place.

# Further External Growth

### **External Growth Supported by Stronger Sponsor Support**

	As of end of the 24th fiscal period (Jun. 30, 2015)
# of Properties	94
Acquisition Price (mn JPY)	131,188
Appraisal Value (mn JPY)	146,874



(Note 1) Based on acquisition price (Note 2) "Others" includes Office, Retail and Parking lot.

# **Acquisition Summary**

Property Name	Property Type	Location	Acquisition Value (JPY mn)	Appraisal Value at acquisition (JPY mn)	Acquisition Date
Hotel MyStays Haneda	Hotel	Ota Ward, Tokyo	7,801	7,880	Jul. 2015
Hotel MyStays Kameido P1	Hotel	Koto Ward, Tokyo	5,594	5,650	Jul. 2015
Hotel MyStays Ueno Iriyaguchi	Hotel	Taito Ward, Tokyo	3,821	3,860	Jul. 2015
Hotel MyStays Kameido P2	Hotel	Koto Ward, Tokyo	3,742	3,780	Jul. 2015
Hotel Vista Shimizu	Hotel	Shizuoka City, Sizuoka Prefecture	2,198	2,220	Jul. 2015
Super Hotel Shinbashi/ Karasumoriguchi	Hotel	Minato Ward, Tokyo	1,624	1,640	Jul. 2015
Flexstay Inn Higashi-Jujo	Hotel	Kita Ward, Tokyo	1,277	1,290	Jul. 2015
Hotel MyStays Utsunomiya	Hotel	Utsunomiya City, Tochigi Prefecture	1,237	1,250	Jul. 2015
Flexstay Inn Kawasaki-Kaizuka	Hotel	Kawasaki City, Kanagawa Prefecture	980	990	Jul. 2015
Comfort Hotel Toyama	Hotel	Toyama City, Toyama Prefecture	979	989	Jul. 2015
Flexstay Inn Kawasaki-Ogawacho	Hotel	Kawasaki City, Kanagawa Prefecture	906	915	Jul. 2015
Flexstay Inn Ekoda	Hotel	Nerima Ward, Tokyo	5,069	5,120	Aug. 2015
Super Hotel Tokyo-JR Tachikawa Kitaguchi	Hotel	Tachikawa City, Tokyo	1,170	1,180	Aug. 2015
Super Hotel JR Ueno-iriyaguchi	Hotel	Taito Ward, Tokyo	1,130	1,140	Aug. 2015
Hotel MyStays Shinsaibashi	Hotel	Osaka, Osaka	3,160	3,190	Jan. 2016
Comfort Hotel Kurosaki	Hotel	Kitakyushu, Fukuoka	1,148	1,160	Jan. 2016
Comfort Hotel Maebashi	Hotel	Maebashi, Gunma	1,128	1,140	Jan. 2016
Comfort Hotel Tsubame-Sanjyo	Hotel	Sanjyo, Niigata	1,010	1,020	Jan. 2016
Comfort Hotel Kitami	Hotel	Kitami, Hokkaido	851	860	Jan. 2016
City Court Kitaichijo	Residence	Sapporo City, Hokkaido	1,782	1,800	Jul. 2015
Lieto Court Mukojima	Residence	Sumida Ward, Tokyo	1,683	1,700	Jul. 2015
Lieto Court Nishi-Ojima	Residence	Koto Ward, Tokyo	1,634	1,650	Jul. 2015
Royal Parks Momozaka	Residence	Osaka, Osaka	2,910	2,940	Jan. 2016
			-,,	-,	,



# Hotels Covered by Preferential Negotiation Rights

	Hotel Name	Asset Type	Location	No. of Rooms
1	Hotel MyStays Gotanda Station	Limited Service Hotel	Shinagawa-ku, Tokyo	333
2	Hotel MyStays Akasaka	Limited Service Hotel	Minato-ku,Tokyo	327
3	Hotel MyStays Kanazawa	Limited Service Hotel	Kanazawa,Ishikawa	244
4	Hotel MyStays Fukuoka-Tenjin	Limited Service Hotel	Fukuoka, Fukuoka	217
5	Hotel MyStays Yokohama-Kannai	Limited Service Hotel	Yokohama, Kanagawa	166
6	Hotel MyStays Hamamatsucho	Limited Service Hotel	Minato-ku, Tokyo	105
7	RihgaRoyal Hotel Kyoto	Full Service Hotel	Kyoto, Kyoto	489
8	Narita Excel Hotel Tokyu	Full Service Hotel	Narita, Chiba	706
9	Art Hotels Sapporo	Full Service Hotel	Sapporo, Hokkaido	418
10	Best Western Hotel Fino Sapporo	Limited Service Hotel	Sapporo, Hokkaido	242
11	Best Western Hotel Fino Oita	Limited Service Hotel	Oita, Oita	145
12	Takamatsu Tokyu REI Hotel	Limited Service Hotel	Takamatsu, Kagawa	191
13	Hotel Naqua City Hirosaki	Full Service Hotel	Hirosaki, Aomori	134
14	Beppu Kamenoi Hotel	Resort Hotel	Beppu, Oita	322
15	Fusaki Resort Village	Resort Hotel	Ishigaki, Okinawa	195
16	Sheraton Grande Tokyo Bay Hotel	Full Service Hotel	Urayasu, Chiba	1,016
17	Hotel Shin-Osaka Conference Center	Limited Service Hotel	Osaka, Osaka	397
18	Art Hotels Asahikawa	Full Service Hotel	Asahikawa, Hokkaido	265
19	Hotel MyStays Kanazawa Castle	Limited Service Hotel	Kanazawa, Ishikawa	206
20	Hotel JAL City Matsuyama	Full Service Hotel	Matsuyama, Ehime	161
21	Hotel Ueno East	Limited Service Hotel	Taito-ku, Tokyo	150
22	(tentative) Hotel Mystays Honmachi 3-chome (Osaka)	Limited Service Hotel	Osaka, Osaka	120
23	Hotel MyStays Sapporo Nakajima Park	Limited Service Hotel	Sapporo, Hokkaido	86
24	Flexstay Inn Sakuragicho	Limited Service Hotel	Yokohama, Kanagawa	70
25	MyCUBE by MYSTAYSI Asakusa Kuramae	Limited Service Hotel	Taito-ku, Tokyo	64
	Total			6,769

(Note 2) The term of validity of the MOU is from January 20, 2016, the date of execution of the new MOU, to January 19, 2017.

(Note 3) As of the end of February 2016, INV does not have any plan to acquire any of the properties listed above. There is no guarantee that INV will be granted an opportunity for considering acquisition of the properties or be able to acquire the properties.

# Continuous Improvement of Financial Conditions

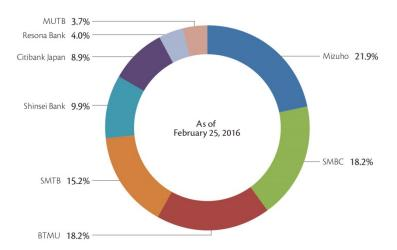
- LTV ratio based on appraisal value was 44% as of the latest date
- Stable bank formation mainly consists of megabanks and mega trust banks

Borrowings (1)

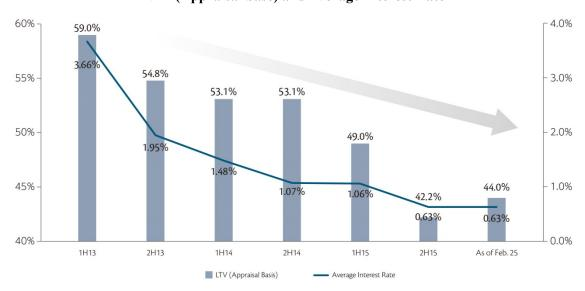
Loans	Term	Balance (¥ mn)	Interest Rate
	3yrs.	28,979	1MT + 0.4%
New Syndicate Loan (E)	4yrs.	28,979	1MT + 0.5%
New Syndicate Loan (E)	5yrs.	28,979	1MT + 0.4%
	10mo.	1,080	1MT + 0.2%
Term Loan (A)	4yrs.	3,682	1MT + 0.5%
	3yrs.	4,250	1MT + 0.4%
Term Loan (B)	5yrs.	4,250	1MT + 0.6%
	1yrs.	498	1MT + 0.2%
Total / Average Interest Rate	4yrs.	100,697	0.63%

(Note 1) C-tax loan isn't included in calculation of average loan term. Average Interest Rate of Loans; based on assumption 1 month TIBOR as of January 22, 2016, although 2 month TIBOR is applied as the base rate of the first payment period for Term Loan (B).

#### **Bank Formation**



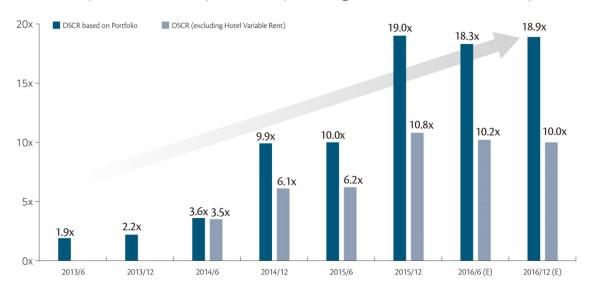
### LTV (2) (Appraisal base) and Average Interest Rate (3)



- (Note 2) LTV (Appraisal base) is calculated using the following formula: Interest - Bearing Debts (excluding c-tax loan) / Total Appraisal Value
- (Note 3) The average interest rate is calculated using the following formula:

  (Total of loan amount outstanding at the end of each fiscal period multiplied by applicable interest rate at the end of each fiscal period for each of loans) / The loan amount outstanding at the end of each fiscal period

# DSCR (Based on Portfolio) (4) / DSCR (Excluding Hotel Variable Rent Portion) (5)

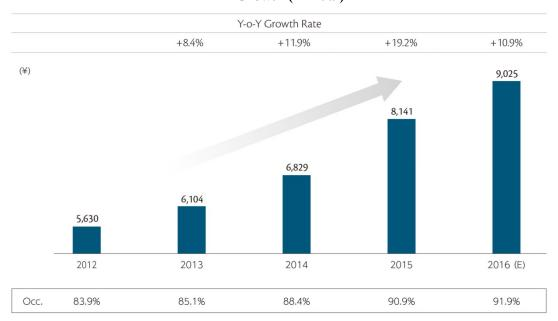


- (Note 4) DSCR (Based on Portfolio) is calculated using the following formula; (Operating Income + Depreciation Expenses + Profit/Loss derived from Sale of Real Estate) ÷ (Contract Payment Amount + Interest Amount)
- (Note 5) DSCR (Excluding Hotel Variable Rent) is calculated using the following formula; (Operating Income Hotel Variable Rental Income + Depreciation Expenses + Profit/Loss derived from Sale of Real Estate) ÷ (Contract Payment Amount + Interest Amount)

# Strong Performance of Hotel Assets

- Japan saw a record 19.73 million foreign visitors in 2015, up 47.1%. The number of inbound Asian tourists is not impacted by volatility in Chinese equity market and continues to increase in 2016
- Average daily rate (ADR) of hotels increased. Increase in hotel revenues leads to growth of INV's revenues.

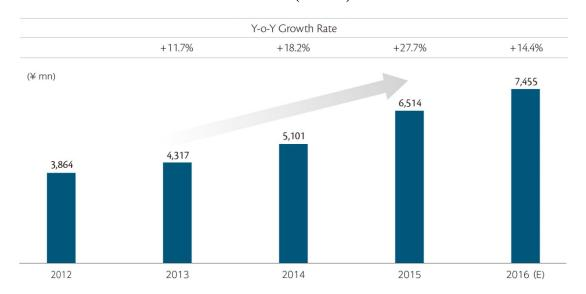
ADR Growth (Annual) (1)



### ADR Monthly Trend (1)



# NOI Growth (Annual) (1)(2)



# NOI Monthly Trend (1)



(Note 1) Based on 32 hotels in our portfolio, as of the end of December 31, 2015 which include all hotels with variable rent structures except for Hotel MyStays Haneda, which opened on September 26, 2014 and have no comparable results, Super Hotel Shinbashi/Karasumoriguchi, Comfort Hotel Toyama, Super Hotel JR Uenoiriyaguchi and Super Hotel Tokyo - JR Tachikawa Kitaguchi, that are also excluded because their leases have only fixed rent.

(Note 2) Pre-acquisition GOP and NOI are based on the actual results provided by sellers and adjusted to reflect for trust fees and insurance premiums assuming the properties had been held by Invincible.

# I. Asset Management Report

### **Overview of Asset Management**

### 1 Trends in Investment Corporation's Operating Results

By Period			21st Fiscal Period	22nd Fiscal Period	23rd Fiscal Period	24th Fiscal Period	25th Fiscal Period
Calcı	ılated period		Jul. 1, 2013 to Dec. 31, 2013	Jan. 1, 2014 to Jun. 30, 2014	Jul. 1, 2014 to Dec. 31, 2014	Jan. 1, 2015 to Jun. 30, 2015	Jul. 1, 2015 to Dec 31, 2015
	Operating revenues	(Note 1) (Thousands of yen)	2,740,449	3,775,772	4,610,717	4,974,760	6,863,775
	(Rental revenues)	(Thousands of yen)	2,740,449	2,772,419	4,610,717	4,974,760	6,863,775
Ope	Operating expenses	(Thousands of yen)	1,474,679	1,541,127	1,840,796	2,163,828	2,494,667
Operating	(Property-related expenses)	(Thousands of yen)	1,261,221	1,281,791	1,586,854	1,834,039	2,178,165
Results	Operating income	(Thousands of yen)	1,265,770	2,234,644	2,769,920	2,810,931	4,369,108
51	Ordinary income	(Thousands of yen)	353,360	902,420	1,958,607	2,295,909	2,953,293
	Net income	(Thousands of yen)	352,755	901,815	1,958,002	2,295,304	2,952,688
	Total assets (change from last period)	(a) (Thousands of yen) (%)	79,176,632 (1.3)	79,261,754 0.1	130,477,232 64.6	136,299,746 4.5	185,918,871 36.4
Asset Condition	Interest-bearing debt	(Thousands of yen)	41,310,000	41,000,850	67,260,000	72,301,000	91,699,000
ndition	Net assets (change from last period)	(b) (Thousands of yen) (%)	35,844,824 9.1	36,373,796 1.5	61,392,392 68.8	61,731,550 0.6	91,758,194 48.6
	Total contribution	(Thousands of yen)	29,134,389	29,134,389	53,096,413	53,096,413	82,465,438
Divide	Total distribution	(c) (Thousands of yen)	372,843	901,431	1,956,146	2,295,069	3,790,905
Dividend Status	Dividend payout ratio	(Note 2) (%)	105.7	100.0	99.9	100.0	102.5
	Number of investment units Issued and outstanding	(d) (Units)	1,573,179	1,573,179	2,668,686	2,668,686	3,193,686
Information	Net assets per unit	(b) / (d) (yen (Note 3))	22,785	23,121	23,005	23,132	28,731
р	Distribution per unit (Profit distribution per unit) (Excess profit distribution per unit)	(c) / (d) (yen) (yen) (yen)	237	573	733	860	1,187
			237	573	733	860	948
	Return on assets	Ol-4- 4) (9/)	_	_	_	_	239
	(change over year)	(Note 4) (%)	0.4	1.1	1.9	1.7	1.8
	Return on equity	(Note 4) (%)	0.9	2.3 2.5	3.7	3.5	3.6
Finance	(change over year)	(Note 4) (70)	1.0		4.0	3.7	3.8
Financial Measures	Capital ratio (change from last period)	(b) / (a) (Note 4) (%) (%)	2.0 45.3	5.0	7.9	7.5	7.6
	NOI (Net Operating Income)	(Note 4) (Thousands of yen)	2,006,648	0.6 2,018,542	3,861,122	(1.8) 4,127,486	5,961,324

(Note 1) Consumption taxes etc. are not included in operating income.

- (Note 2) Dividend payout ratio is calculated by dividing profit distribution by unit by net income that period. However, for the period after the 21st Fiscal Period, it is calculated by dividing the total profit distribution amount by net income.
- (Note 3) Distribution by unit is rounded to the nearest unit.
- (Note 4) Published benchmarks are calculated as below, and ratios are rounded to one decimal place.

  Return on Assets = Ordinary Income / (Total Assets at Start of Reporting Period + Total Assets at End of Reporting Period) / 2 x 100

Return on Equity = Net Income this period / (Net Assets at Start of Reporting Period + Net Assets at End of Reporting Period)  $/ 2 \times 100$ 

Capital Ratio = Net Assets at End of Reporting Period /Total Assets at End of Reporting Period x 100

Rental NOI = Rental Revenues – Leasing Costs + Fiscal Period Depreciation Expenses

#### **2 Operating Conditions**

#### (1) Main trends in the Investment Corporation

INV was established in January 2002 in accordance with the Investment Trust and Investment Corporation Act (Act No. 198 of 1951, as amended; the "Investment Trust Act"). In May 2004, INV was listed on the Osaka Securities Exchange (application for delisting was made in August 2007), and in August 2006 was listed on the Real Estate Investment and Trust Securities Section of the Tokyo Stock Exchange (Ticker Code: 8963)

After the merger with LCP Investment Corporation ("LCP") was implemented on February 1, 2010, INV issued new investment units through a third-party allotment on July 29, 2011 and refinanced its debt. Calliope Godo Kaisha ("Calliope"), an affiliate of the Fortress Investment Group LLC ("FIG" and together with Calliope and other affiliates of FIG, collectively the "Fortress Group") was the main allottee, and the sponsor changed to the Fortress Group.

Ever since the commencement of sponsorship from the Fortress Group, INV has been focused its efforts on improving the earning power of its portfolio and establishing a revenue base in order to implement stable distributions, and has strengthened the lender formation through new borrowings and the refinancing of existing bank borrowings, and thereby has established a financial base for future growth.

With this platform as a base, in June 2014, Consonant Investment Management Co., Ltd., the asset manager to which INV entrusts the management of its assets (the "Asset Manager") revised the Investment Guidelines for INV, and added hotels as a core asset class alongside residential properties with a view towards expanding investments in the hotel sector in which demand is forecast to rise going forward. INV's portfolio as at the end of the previous period ended June 2015 comprised 94 properties (23 hotels, 63 residential properties and eight others) with a total acquisition price of JPY 131,188 million, and market capitalization as at such date was JPY 174,265 million.

In the fiscal period ended December 2015 (the "Reporting Period"), INV conducted a global public offering for the second consecutive year (the "Capital Increase"), and with the funds raised through the Capital Increase and new loans, acquired 11 hotels and three residential properties (the "Acquisition") and refinanced all existing loans (the "Refinancing"; collectively with the Capital Increase and the Acquisition, the "Measures"). In addition, on June 25, 2015, INV entered into a Memorandum of Understanding (the "MOU") with affiliates of sponsor Fortress Group, thereby acquiring preferential negotiating rights regarding the acquisition of 21 hotels and nine residential properties, securing a pipeline for external growth.

Through implementation of the Measures, INV achieved further DPU growth and an increase in scale for both the portfolio and market capitalization. Furthermore, INV converted all loans into unsecured debt, further strengthening its financial soundness and stability.

In addition, INV acquired three hotels as of August 28, 2015 which increased the portfolio size to 111 properties (an increase of 17 properties from the previous period end) with a total acquisition price of JPY 173,815 million (an increase of JPY 42,627 million from the previous period end) and a market capitalization of JPY 224,835 million (an increase of JPY 50,570 million from the previous year end) as of the end of the Reporting Period. INV was included in the FTSE EPRA / NAREIT Global Real Estate Index Series regarded as a prominent benchmark by many global property funds from September 21, 2015, due to expansion of market capitalization and enhancement of liquidity through our initiatives.

#### (2) Operational Environment and Performance

In the Reporting Period, certain segments of the Japanese economy such as exports were influenced by weakness in emerging economies. However, there were many bright spots to highlight due to strong

corporate earnings which helped spur real annualized GDP growth of 1.0% for the period from July to September 2015 year-on-year. The employment and wage environment showed further improvement as the unemployment rate for December 2015 fell to 3.3%, the jobs-to-applicants ratio was 1.27x, and the number of unemployed declined for the 67th consecutive month. Going forward, while it is necessary to take note of risks such as the growing concerns over the slowdown in overseas economics primarily in emerging countries, the decline in worldwide stock values and the low price of crude oil, the moderate domestic economic upswing is expected to continue due to the recovery in consumer spending on the back of the improved employment and wage environment. Furthermore, there is underlying economic support from the impact of the government's financial policy, the Bank of Japan's large-scale monetary easing policy, and the strengthening of corporate profits in connection with the decline in raw material costs associated with the decline in the price of crude oil.

Regarding the real estate investment market, real estate transaction prices continued to rise in Tokyo and other large cities as a result of Japan's economic recovery and expectations of an end to deflation. According to the Japanese Real Estate Investor Survey (October 2015) conducted by the Japan Real Estate Institute, investors expect capitalization rates for offices, residences, retail facilities, and hotels to continue to decline. 87% of the survey respondents said that they would make new investments over the next year, showing that investment demand remains high. In particular, investors expect hotel capitalization rates to decrease by 0.4 points in both Tokyo and Osaka compared with the previous survey, as investment demand continues to grow.

Regarding the property rental market, Tokyo office building vacancy rates continue to decline while vacancy rates are bottoming out in parts of other major cities such as Osaka and Nagoya. Rents increased mainly for newly constructed buildings and premium properties in the Tokyo area as corporations consolidate their floor space as well as expand leasing space in the same building.

In the hotel segment, the Japanese government's promotion of tourism initiatives such as airport capacity expansion, the entry of LCC's into the Japanese market, and the relaxation of visa requirements for some Asian countries, coupled with macro structural changes such as a sharp increase in the number of cross-border travelers due to the global rise of the middle-income bracket, has led to a significant increase in the number of international visitors to Japan from China and Southeast Asian countries such as Thailand, Malaysia, the Philippines, Indonesia and Vietnam. This robust combination helped Japan log a record high of 19.737 million visitors in 2015 (47.1% increase from the 13.413 million visitors of the previous year), and the number of foreigners entering Japan exceeded the number of Japanese departing for the first time in 45 years. The influx of inbound visitors has dramatically increased the demand for hotel accommodation, in some cases causing a shortage in some regions.

With respect to the residential sector, market rent trends for small-type city-center properties continue to improve. Under the positive circumstances in the macro environment, INV implemented a rent increase program for both new leases and renewals as well as an initiative to reduce residential leasing costs based on a market analysis of each unit and property. As a result, in the Reporting Period, INV realized a rent increase for 42.8% of the new residential lease contracts or a rent increase of 0.2% compared to the previous rent, and a rent increase for 39.1% of contract renewals or a rent increase of 1.3% compared to the previous rent. while maintaining a high contract renewal rate of 85.5% in 2015. The average occupancy rate increased from 93.7% (January to June 2015) to 95.6% (July to December 2015) while maintaining a high renewal rate in contract renewals (85.5% per year in 2015). Furthermore, INV acquired three residential properties from the sponsor group on July 16, 2015 at a total price of JPY 5,099 million, adding further stability to the portfolio.

In the hotel segment, INV acquired 12 properties in total from the sponsor group on July 16 and on August 28, 2015, INV acquired two hotels from a third party, for a total price of JPY 37,528 million. In terms of internal growth, in addition to the abovementioned external factors, the hotel operators adeptly captured inbound demand through strong revenue management techniques. 33 of the INV's hotels (Note 1) recorded significant growth metrics in the Reporting Period led by an occupancy rate (Note 2) of 91.4% (+1.7 points year-on-year for 32 properties (Note 3)), ADR (Note 4) of JPY 8,784 (+18.5% year-on-year), and RevPAR (Note 5) of JPY8,026 (+20.7% year-on-year). The ratio of overseas sales (Note 7) at 31 of the hotels (Note 6) increased to 31.8% (+ 12.2 points year-on-year).

As a result, INV maintained a high average occupancy rate of 98.0% across the entire portfolio, and the NOI increased by 44.4% from the previous period to JPY 5,961 million.

At the end of the Reporting Period, the number of properties held by INV totaled 111, including 37 hotels, 66 residential properties, seven office buildings and retail facilities, as well as one parking lot, at a total acquisition price of JPY 173,815 million and total leasable area of 296,546.92m2.

As a result of the internal growth performance, trends in the real estate investment and rental market, as well as the strong performance of the hotels, the total appraisal value at the end of the Reporting Period was JPY 214,952 million, an increase of JPY 25,024 million (+13.2%) year-on-year (Note 8). The increase came

primarily from the hotels, as the appraisal value of the 37 hotels increased JPY 23,753 million (+21.7%) year-on-year (Note 8), significantly enhancing the overall portfolio asset value. The portfolio has an unrealized gain of JPY 45,700 million (Note 9) and an unrealized gain ratio of 27.0% (Note 9).

- (Note 1) Of the 37 acquired hotels, the following hotels on fixed rents are excluded: Super Hotel Shinbashi-Karasumoriguchi, Comfort Hotel Toyama, Super Hotel Tokyo-JR Tachikawa Kitaguchi and Super Hotel JR Ueno-Iriyaguchi.
- (Note 2) "Occupancy rates" are calculated in accordance with the following formula:

  Occupancy rates = total number of occupied rooms during a certain period ÷ total number of rooms available during the same period (number of rooms x number of days)
- (Note 3) Hotel Mystays Haneda for which there are no performance figures for the same period in the previous year is excluded, in addition to the properties excluded per Note 1.
- (Note 4) "ADR" means average daily rate, and is calculated by dividing total room sales (excluding service fees) for a certain period by the total number of days per room for which each room was occupied during the same period.
- (Note 5) "RevPar" means revenue per available room per day, and is calculated by dividing total room sales for a certain period by total number of rooms available (number of rooms x number of days) during the same period, and is the same as the figure obtained by multiplying occupancy rates by ADR.
- (Note 6) Of the 37 acquired hotels, the following hotels are excluded as the tenant does not disclose the ratio of overseas sales: APA Hotel Yokohama-Kannai, Hotel Nets Hakodate, Super Hotel Shinbashi-Karasumoriguchi, Comfort Hotel Toyama, Super Hotel Tokyo JR-Tachikawa Kitaguchi and Super Hotel JR Ueno-Iriyaguchi.
- (Note 7) "Overseas sales ratio" is the ratio of sales amount through overseas web agents to revenues.
- (Note 8) The comparison was made after the following were added to the total appraisal value of the portfolio assets as of the end of the previous period: (i) of the 66 residential properties, the appraisal value as of May 1, 2015 of the three properties acquired as of July 16, 2015, of the 37 hotels, (ii) the appraisal value as of May 1, 2015 of the 11 properties acquired as of July 16, 2015, (iii) the appraisal value as of August 10, 2015 of Flexstay Inn Ekoda, which is one of three hotels acquired as of August 28, 2015, and (iv) the appraisal value as of July 31, 2015 of the remaining two properties
- (Note 9) The unrealized gain is calculated using the following formula: the appraisal value as of the end of the Reporting Period book value as of the end of the Reporting Period The unrealized gain ratio is calculated using the following formula: the unrealized gain ÷ book value as of the end of the Reporting Period

#### (3) Overview of Fund Raising

#### (i) Equity Finance

INV executed (i) a global public offering of investment units that closed on July 15, 2015 (number of new investment units issued: 500,000; total issue value: JPY 27,970 million) and (ii) a third-party allotment in conjunction with the global offering that closed on August 12, 2015 (number of new investment units issued: 25,000; total issue value: JPY 1,398 million), in order to procure part of the funds for the acquisition of 11 new hotels and three residential properties.

#### (ii) Debt Finance

INV implemented the borrowing of New Syndicate Loan (E) (amount borrowed: JPY 88,338 million; interest rate: variable interest rate of one-month JPY TIBOR plus 0.40%, 0.50%, 0.60% and 0.20%) on July 16, 2015, with Sumitomo Mitsui Banking Corporation, The Bank of Tokyo-Mitsubishi UFJ and Mizuho Bank, Ltd. as arrangers, in order to refinance New Syndicate Loan (C), New Syndicate Loan (D) and Prudential LPS Loan B, along with using a portion of the funds to acquire 11 new hotels and three residential properties. Through the Refinancing, INV converted the entire debt to unsecured debt, lengthened and diversified the debt maturity and further reduced borrowing costs.

In addition, INV implemented the borrowing of Term Loan (A) (amount borrowed: JPY 3,682 million; interest rate: one-month JPY TIBOR plus 0.5%) from Mizuho Bank, Ltd. on August 28, 2015 for use as a portion of the fund and related expenses to acquire three hotels.

Furthermore, INV repaid the portion of the New Syndicate Loan (E) on November 30, 2015 in the amount of JPY 321 million that corresponds to the borrowings equivalent to the expected consumption tax refund (Note 1) using the consumption tax refunds from to the three hotels acquired on February 6, 2015.

As a result of the above measures, INV's interest-bearing debt outstanding balance was JPY 90,619 million and the Loan-to-Value ratio was 48.7% (Note 2) as of the end of the Reporting Period and, the average

interest rate was 0.63% (Note 3), a significant reduction from 1.06% as of the end of the previous period.

- (Note 1) Borrowings corresponding to the expected consumption tax refund mean the borrowings which will be prepaid in the amount equivalent to the refund of consumption tax and local tax, which were paid in relation to the acquisition of the trust beneficiary interests acquired by the borrowings executed at the same time, in the case where the above-mentioned consumption tax refunds are received. The same shall apply hereinafter.
- (Note 2) The calculation for the Loan-to-Value ratio uses the calculation formula below:

  Loan-to-Value ratio = amount of interest-bearing debt (excluding JPY 1,080 million borrowings corresponding to the expected consumption tax refund) ÷ amount of total assets at end of the Reporting Period x 100
- (Note 3) The average borrowing interest rate (annual rate) is calculated by the weighted average based on the outstanding balance of borrowings, excluding borrowings corresponding to the expected consumption tax refund. In addition, the said rate is rounded to two decimal places.

#### 3 Changes in Number of Investment Units Issued and Outstanding

Changes in the number of investment units issued and outstanding and unitholders' equity by the end of the reporting period are as follow.

Date	Type of issue	units issued and outstanding (units)		Reference		
		Increase	Total	Increase	Total	
January 18, 2002	Private placement for incorporation	400	400	200,000,000	200,000,000	(Note 1)
December 26, 2003	Private placement	2,700	3,100	1,012,500,000	1,212,500,000	(Note 2)
January 9, 2004	Private Placement	1,350	4,450	506,250,000	1,718,750,000	(Note 2)
January 21, 2004	Private placement	1,333	5,783	499,875,000	2,218,625,000	(Note 2)
January 27, 2004	Private placement	267	6,050	100,125,000	2,318,750,000	(Note 2)
January 28, 2004	Private placement	800	6,850	300,000,000	2,618,750,000	(Note 2)
January 31, 2004	Private placement	266	7,116	99,750,000	2,718,500,000	(Note 2)
February 5, 2004	Private placement	800	7,916	300,000,000	3,018,500,000	(Note 2)
February 7, 2004	Private placement	1,333	9,249	499,875,000	3,518,375,000	(Note 2)
May 17, 2004	Public offering	9,000	18,249	3,377,250,000	6,895,625,000	(Note 3)
February 7, 2005	Public offering	10,650	28,899	3,937,667,100	10,833,292,100	(Note 4)
July 31, 2006	Public offering	25,000	53,899	8,301,125,000	19,134,417,100	(Note 5)
February 1, 2010	Unit split	215,596	269,495	_	19,134,417,100	(Note 6)
February 1, 2010	Merger	367,200	636,695	_	19,134,417,100	(Note 7)
July 29, 2011	Third-party allotment	711,597	1,348,292	6,999,979,689	26,134,396,789	(Note 8)
December 20, 2013	Third-party allotment	224,887	1,573,179	2,999,992,580	29,134,389,369	(Note 9)
July	Public	1,040,000	2,613,179	22,747,920,000	51,882,309,369	(Note 10)

16, 2014	offering					
August 13, 2014	Third-party allotment	55,507	2,668,686	1,214,104,611	53,096,413,980	(Note 11)
July 15, 2015	Public offering	500,000	3,168,686	27,970,500,000	81,066,913,980	(Note 12)
August 12, 2015	Third-party allotment	25,000	3,193,686	1,398,525,000	82,465,438,980	(Note 13)

- (Note 1) The Investment Corporation was incorporated through a private placement at a price of 500,000 yen per unit.
- (Note 2) New investment units were issued in a private placement at a price of 375,000 yen per unit to raise funds for the acquisition of new properties.
- (Note 3) New investment units were issued in a public offering at a price of 395,000 yen per unit (375,250 yen after deducting the underwriters' discount) to raise funds for the acquisition of new properties.
- (Note 4) New investment units were issued in a public offering at a price of 385,140 yen per unit (369,734 yen after deducting the underwriters' discount) to raise funds for the acquisition of new properties.
- (Note 5) New investment units were issued in a public offering at a price of 348,740 yen per unit (332,045 yen after deducting the underwriters' discount) to raise funds for the acquisition of new properties.
- (Note 6) An investment unit slit of 5 units per 1 unit was conducted.
- (Note 7) A merger by absorption pursuant to Article 147 of the Act on Investment Trusts and Investment Corporations was conducted with LCP, with INV as the surviving entity. As a result of the merger by absorption, 4 investment units of INV (after the investment unit split) were allotted for each LCP investment unit. The number of LCP investment units issued as of the time of the merger by absorption was 91,800 units.
- (Note 8) New investment units were issued in a third party allotment at a price of 9,837 yen per unit to make repayment of existing debt, etc.
- (Note 9) New investment units were issued in a third party allotment at a price of 13,340 yen per unit to make repayment of existing debt, etc.
- (Note 10) New investment units were issued in a public offering at a price of 22,688 yen per unit (21,873 yen after deducting the underwriters' discount) to raise funds for the acquisition of new properties.
- (Note 11) New investment units were issued in a third party allotment at a price of 21,873 yen per unit for the purpose of cash reserve to appropriate to repayment in future borrowings.
- (Note 12) New investment units were issued in a public offering at a price of 57,817 yen per unit (55,941 yen after deducting the underwriters' discount) to appropriate a portion of funds for the acquisition of new properties.
- (Note 13) New investment units were issued in a third party allotment at a price of 55,941 yen per unit for the purpose of cash reserve to appropriate a portion of funds for the acquisition of properties in future.

Trends in Trading Prices of Investment Securities

The highest and lowest prices (trading prices) in the Real Estate Investment and Trust Securities Section of the Tokyo Securities Exchange on which the investment securities of INV are listed are as follow.

Real Estate Investment and Trust Securities Section, Tokyo Securities Exchange

(Unit: yen)

Period	21st Fiscal	22nd Fiscal	23rd Fiscal	24th Fiscal	25th Fiscal
	Period	Period	Period	Period	Period
Closing	December	June 2014	December	June 2015	December
Month	2013		2014		2015
Highest	20,000	24,760	50,900	66,400	76,400
Lowest	12,610	16,740	23,020	44,500	57,900

#### **4** Distribution Performance

With respect to distributions for the Reporting Period, it was determined to distribute all unappropriated retained earnings, excluding fractions of distribution per investment unit that are less than one yen, with the aim of having the maximum amount of profit distribution deducted as expenses based on application of the special taxation provisions (Article 67-15 of the Act on Special Measures Concerning Taxation). As a result, the distribution per unit for the Reporting Period was determined to be JPY 948. In addition to this, based

on the policy on distributions in excess of the amount of profit prescribed by the Articles of Incorporation of INV, it was determined to distribute JPY 763 million as refund of investment in order to equalize the aggregate amount of the distribution, since the amount of profit distribution is expected to decrease significantly due to the occurrence of (i) expenses regarding the issuance of new investment units and (ii) the one-time expenses regarding refinancing. As a result, the excess profit distribution per investment unit was determined to be JPY 239.

, 2015 ec. 31,
ec. 31,
ec. 31,
28,323
28,323
_
90,905
1,187
27,614
948
63,290
15,270
239
_
_
53,290
220
744
239
5

#### 5 Future Operational Policy and Issues to be Addressed

Forecast for Next Period and Issues to be Addressed

Since July 2011, INV has enhanced unitholder value by significantly increasing DPU with the Fortress Group as its sponsor. Going forward, INV will implement various strategies to maintain further growth, including the following measures.

- · Continuous acquisition of properties from sponsor and third parties
- · Further internal growth at hotel properties
- · Obtain credit rating
- Diversification of financing measures, including the issuance of invest corporation bonds

Details of the future growth strategy are as follows.

#### (i) External growth strategy

#### **New Property Acquisitions**

As its basic strategy, INV will move forward with the acquisition of new properties focusing on hotels, where continued growth in portfolio revenues is anticipated. INV will also acquire a certain proportion of residential properties and hotels using fixed rent schemes, which contribute to stable revenue. This acquisition strategy will enable INV to build a portfolio with a good balance between growth and stability. In regards to hotels, INV will take into consideration the trends in foreign visitors, demands of business and leisure customers, the competitive hotel environment, and leasing contract types when making investment decisions, with the aim of acquiring properties where growth and stability of gross operating profit (GOP) and rental revenue are forecasted to increase.

In regards to residential properties, INV will analyze occupancy rates, rental market trends, the presence of competing properties and other factors, and consider acquiring mainly small-type properties in large cities with strong competitiveness. In addition, INV will consider acquiring family-type properties in the case where it is determined by INV to be beneficial to portfolio diversification regarding residential properties.

In recent years, the property acquisition environment has become increasingly severe, however, INV, as shown below, has continued to achieve steady external growth from the pipeline of the sponsor, the Fortress Group.

Properties Acquired from affiliates of the Fortress Group

Date	Details	Total acquisition price
September 2012	Acquired 24 residential properties	JPY 14,043 million
May 2014	Acquired two hotels	JPY 5,435 million
July 2014	Acquired 18 hotels	JPY 39,938 million
February 2015	Acquired two hotels	JPY 4,911 million
July 2015	Acquired 11 hotels and three residential properties	JPY 35,258 million
August 2015	Acquired one hotel	JPY 5,069 million
January 2016	Acquired five hotels and one residential property	JPY 10,207 million
Total	67 properties (of which 28 are residential and 39 are hotels)	JPY 114,861 million (of which residential: JPY 22,052 million; hotels: JPY 92,809 million)

The Fortress Group manages four dedicated Japanese real estate funds, including the Fortress Japan Opportunity Funds I and II. The Fortress Group's committed equity is over JPY 300 billion and the number of properties that the Fortress Group is invested in exceeds 1,400. In order to ensure future growth options for the portfolio, INV entered into an updated MOU with the Fortress Group that provides preferential negotiation rights with respect to the acquisition of 25 hotels and nine residential properties as of January 20, 2016 (see the table below) (Note 1).

In addition, by utilizing the property transaction information available through the Fortress Group and INV's own network, INV will continuously consider and implement the acquisition of properties from third parties that will contribute to stability and growth in revenue and cash flow and an increase in DPU.

No	. Asset Name	Asset Type (Note 8)	Location	No. of Rooms
1	Hotel MyStays Station	Gotanda Limited Service Hotel	Shinagawa-ku, Tokyo	333

No.	Asset Name	Asset Type (Note 8)	Location	No. of Rooms
2	Hotel MyStays Akasaka (Note 2)	Limited Service Hotel	Minato-ku,Tokyo	327
3	<i>′</i>	Limited Service Hotel	Kanazawa-shi, Ishikawa	244
4	Hotel MyStays Fukuoka-Tenjin	Limited Service Hotel	Fukuoka-shi, Fukuoka	217
5	Hotel MyStays Yokohama-Kannai (Note 3)	Limited Service Hotel	Yokohama-shi, Kanagawa	166
6	Hotel MyStays Hamamatsucho	Limited Service Hotel	Minato-ku, Tokyo	105
7	Rihga Royal Hotel Kyoto (Note 4)	Full Service Hotel	Kyoto-shi, Kyoto	489
8	Narita Excel Hotel Tokyu	Full Service Hotel	Narita-shi, Chiba	706
9	Art Hotels Sapporo	Full Service Hotel	Sapporo-shi, Hokkaido	418
10	Best Western Hotel Fino Sapporo	Limited Service Hotel	Sapporo-shi, Hokkaido	242
11	Best Western Hotel Fino Oita	Limited Service Hotel	Oita-shi, Oita	145
12	Takamatsu Tokyu REI Hotel	Limited Service Hotel	Takamatsu-shi, Kagawa	191
13	Hotel Naqua City Hirosaki	Full Service Hotel	Hirosaki-shi, Aomori	134
14	Beppu Kamenoi Hotel	Resort Hotel	Beppu-shi, Oita	322
15	Fusaki Resort Village	Resort Hotel	Ishigaki-shi, Okinawa	195
16	Sheraton Grande Tokyo Bay Hotel (Note 5)		Urayasu-shi, Chiba	1,016
17	Hotel Shin-Osaka Conference Center	Limited Service Hotel	Osaka-shi, Osaka	397
18	Art Hotels Asahikawa	Full Service Hotel	Asahikawa-shi, Hokkaido	265
19	Hotel MyStays Kanazawa Castle	Limited Service Hotel	Kanazawa-shi, Ishikawa	206
20	Hotel JAL City Matsuyama	Full Service Hotel	Matsuyama-shi, Ehime	161
21	Hotel Ueno East	Limited Service Hotel	Taito-ku, Tokyo	150
22	(Provisional Name) Hotel MyStays Hommachi 3-chome (Osaka) (Note 6)	Limited Service Hotel	Osaka-shi, Osaka	120
23	Hotel MyStays Sapporo Nakajima Park	Limited Service Hotel	Sapporo-shi, Hokkaido	86
24		Limited Service Hotel	Yokohama-shi, Kanagawa	70
25	MyCUBE by MYSTAYS Asakusa Kuramae (Note 7)	Limited Service Hotel	Taito-ku, Tokyo	64
Н	otel Subtotal			6,769
26	Gran Charm Hiroo	Residential/Small Type	Shibuya-ku, Tokyo	121
27	Plestay Win Kinshicho	Residential/Small Type	Sumida-ku, Tokyo	92
28	Gran Charm Kichijoji	Residential/Small Type	Musashino-shi, Tokyo	28
29		Residential/Small Type	Noda-shi, Chiba	240
30		Residential/Small Type	Urayasu-shi, Chiba	54
31		• • • • • • • • • • • • • • • • • • • •	Urayasu-shi, Chiba	54
32	Gran Charm Urayasu 5	Residential/Small Type	Urayasu-shi, Chiba	54
33	Gran Charm Minami Gyotoku I	Residential/Small Type	Ichikawa-shi, Chiba	52
34	Gran Charm Minami Gyotoku II	Residential/Small Type	Ichikawa-shi, Chiba	48
Res	idential Property Subtotal			743

- (Note 1) The term of validity of the MOU is from January 20, 2016, the date of execution of the new MOU, to January 19, 2017. Properties highlighted in the above table show the new properties added to the subject properties of the MOU. Regarding the 34 properties listed above, there is no guarantee that INV will be granted an opportunity for considering acquisition of the properties or be able to acquire the properties.
- (Note 2) Hotel MyStays Akasaka is scheduled to be completed in June 2016, and is scheduled to open in August 2016.
- (Note 3) Hotel MyStays Yokohama –Kannai is scheduled to be completed in September 2016, and is scheduled to open in October 2016.
- (Note 4) Rihga Royal Hotel Kyoto is scheduled to partially reopen on September 1, 2016 after renewal and fully reopen on November 1, 2016.
- (Note 5) Extension work regarding the Annex site of Sheraton Grande Tokyo Bay Hotel is now underway and is scheduled to be completed in February 2017.
- (Note 6) (Provisional Name) Hotel MyStays Hommachi 3-chome (Osaka) is scheduled to be completed in October 2017, and is scheduled to open in December 2017.
- (Note 7) MyCUBE by MYSTAYS Asakusa Kuramae is scheduled to be completed in April 2016, and is scheduled to open in June 2016.
- (Note 8) Each "Asset Type" above is as follows:
  - "Limited Service Hotel" refers to a hotel focusing on revenues from room stay and offer limited service regarding foods and beverages, banquet, spa or gymnasium facilities.
  - "Full Service Hotel" refers to a hotel having sections of stay, foods and beverages, and banquet.
  - "Resort Hotel" refers to a hotel located at tourist destinations or recreational lots, having sections of stay, foods and beverages, and incidental facilities.
  - "Small Type" refers to a residential property in which the majority of dwelling units are less than 30 m2.

#### **Property Sales**

While INV places priority on increasing unitholders' value through external growth by taking into account the increased level of activity in the real estate trading market, it also plans to consider the possibility of property sale upon consideration of the portfolio sector composition, geographic distribution and competitiveness of each property, as appropriate.

#### (ii) Strategy for internal growth

#### (Hotels)

Of the 37 hotels owned by INV as at the end of the fiscal period ended December 2015, 32 hotels use a variable rent scheme. In the variable rent scheme, in principle, INV receives gross operating profit (GOP) after deducting management fees for the hotel operator, and INV's variable rent scheme is set up so that INV can directly enjoy the hotel revenue upside. For 29 hotels, MHM, a hotel operator in the sponsor group, has implemented strict revenue management seeking to maximize revenue. INV will continue to accurately ascertain and analyze operating conditions of its hotels, the conditions of nearby hotels, market trends and other factors through operation meetings and other contact with hotel operators and will focus on operations that maximize rent income.

#### (Residential properties and others)

INV will continue to strengthen its collaborative ties with Property Management (PM) companies and brokers to further boost occupancy rates and earning capabilities of its properties. With respect to INV's residential properties, while keeping in mind the on-season in the residential rental market that occurs during the fiscal period ending June 2016, INV will focus on increasing an occupancy rate, rent for new lease contracts as well as for lease renewals for each of its properties as well as formulating net leasing management policies in order to continue maximizing profits.

Further, the implementation of appropriate maintenance and repair plans is of the utmost importance in maintaining and enhancing the competitiveness and market value of the properties as well as ensuring stable operations and high tenant satisfaction. Therefore, INV will continue to monitor current strategic plans with flexible implementation as it sees fit.

#### (iii) Financial strategy

INV will, in continuation of the strengthening of its financial base via the refinancing implemented in July

2015 resulting in its debt becoming unsecured borrowing and the new borrowings implemented in August 2015 and January 2016, promote a financial strategy that envisages obtaining a future credit rating and diversifying financing measures, including issuing investment corporation bonds. Also, INV seeks to maximize unitholders' value by way of lengthening and diversification of borrowing terms, further reduction of borrowing costs, fixing interest rates taking into consideration the interest rate trends, solicitation of new financial institutions and strengthening of its lender formation.

#### (iv) Compliance risk management

While the executive officer of INV concurrently serves as the representative director at the Asset Manager, two supervisory directors (an attorney and a certified public account) oversee the execution of the executive officer's duties via the Board of Directors of INV. In addition, the compliance officer of the Asset Manager attends each meeting of the Board of Directors in the capacity of an observer.

The Asset Manager has a compliance officer who is responsible for compliance with laws, regulations and other relevant matters as well as overall management of transactions with sponsor related parties. Moreover, it has in place a compliance committee which, chaired by such compliance officer, is in charge of deliberating on compliance with laws, regulations and other relevant matters as well as transactions with sponsor related parties. Compliance committee meetings are attended by an outside expert (an attorney) who, sitting in as a compliance committee member, conducts rigorous deliberations on the existence of conflicts of interest in transactions with sponsor related parties as well as strict examinations with respect to INV's compliance with laws and regulations.

INV intends to continually take steps to strengthen its compliance structure.

#### 6 Significant subsequent events

INV acquired five hotels and one residential property in the fiscal period ending June 30, 2016 (26th fiscal period) by utilizing excess cash-on-hand and new borrowings, without issuing new equity.

As a result, the total number of properties held by INV as of the date of this document increased to 117 properties (comprising 67 residential properties, 42 hotels, and eight others) with a total acquisition price of JPY 184,022 million.

(a) Acquisition of Assets
On January 22, 2016, INV acquired five hotels and one residential property as described in the following table.

Use	Propert y Numbe r	Property Name	Location	Acquisition Price (mn JPY) (Note 1)	Appraisal Value (mn JPY) (Note 2)	Seller	Category of Specified Assets
	D38	Hotel Mystays Shinsaibashi	Osaka-shi, Osaka	3,160	3,190	Aki TokuteiM okuteki Kaisha	Trust Beneficial Interest
	D39	Comfort Hotel Kurosaki	Kitakyushu- shi, Fukuoka	1,148	1,160	Navaro TokuteiM okuteki Kaisha	Trust Beneficial Interest
Hotel	D40	Comfort Hotel Maebashi	Maebashi-s hi, Gunma	1,128	1,140	Navaro TokuteiM okuteki Kaisha	Trust Beneficial Interest
	D41	Comfort Hotel Tsubamesanj o	Sanjo-shi, Nigata	1,010	1,020	Navaro TokuteiM okuteki Kaisha	Trust Beneficial Interest
	D42	Comfort Hotel Kitami	Kitami-shi, Hokkaido	851	860	Navaro TokuteiM okuteki Kaisha	Trust Beneficial Interest
		Subtotal		7,297	7,370		
Resi- dentia	A103	Royal Parks Momozaka	Osaka-shi, Osaka	2,910	2,940	Momo TokuteiM okuteki Kaisha	Trust Beneficial Interest
	Subtotal			2,910	2,940		
		Total		10,207	10,310		

<sup>(</sup>Note 1) Acquisition price does not include adjustments for property taxes, city planning taxes, national or local consumption taxes; hereinafter the same.

<sup>(</sup>Note 2) The appraisal value of Hotel Mystays Shinsaibashi is based on that as of November 20, 2015 by a report of the Japan Real Estate Institute. The appraisal value of Comfort Hotel Kurosaki, Comfort Hotel Maebashi, Comfort Hotel Tsubamesanjo and Comfort Hotel Kitami are based on that as of November 20, 2015 by reports of Daiwa Real Estate Appraisal Co., Ltd. Royal Parks Momozaka is based on the appraisal value as of November 20, 2015 by a report of Morii Appraisal & Investment Consulting, Inc.

#### (b) Borrowing of Funds

INV implemented the new borrowings described in the following table on January 22, 2016 for use as a portion of the fund and related expenses to acquire properties described in "(a) Acquisition of Assets".

#### Term Loan (B)

Lender	Borrowin g Date	Borrowing Amount (mn JPY)	Interest Rate (per annum) (Note 1)	Principal Maturity Date	Borrowing Method
Sumitomo Mitsui Trust Bank, Limited	January 22, 2016	4,250	0.55% (Note 1) Variable interest rate (Note 2) (Note 5)	January 22, 2019	Unsecured / non guarantee
Mitsubishi UFJ Trust and Banking Corporation	January 22, 2016	4,250	0.75% (Note 1) Variable interest rate (Note 3) (Note 5)	January 22, 2021	Unsecured / non guarantee
Sumitomo Mitsui Trust Bank, Limited	January 22, 2016	498	0.35% (Note 1) Variable interest rate (Note 4) (Note 5)	January 22, 2017	Unsecured / non guarantee
Total		8,998			

- (Note 1) Interest rate applicable for the period from January 22, 2016 to February 28, 2016
- (Note 2) One-month JPY TIBOR (Base Rate) + spread (0.4%)
- (Note 3) One-month JPY TIBOR (Base Rate) + spread (0.6%)
- (Note 4) One-month JPY TIBOR (Base Rate) + spread (0.2%)
- (Note 5) With respect only to the first interest calculation period, the two-month JPY TIBOR will be applied as the base rate, instead of the one-month JPY TIBOR.

#### **Overview of the Investment Corporation**

#### 1 Overview of Investment

By Period	21st Fiscal	22nd Fiscal	23rd Fiscal	24th Fiscal	25th Fiscal
	Period	Period	Period	Period	Period
Results Dates As of Dec. 31,		As of Jun. 30,	As of Dec. 31,	As of Jun. 30,	As of Dec. 31,
2013		2014	2014	2015	2015
Number of	10,000,000	10,000,000	10,000,000	10,000,000	10,000,000
investment					

units					
authorized					
Number of	1,573,179	1,573,179	2,668,686	2,668,686	3,193,686
investment					
units issued					
and					
Unitholders'	29,134	29,134	53,096	53,096	82,465
capital					
Number of	8,783	10,005	12,148	10,731	10,587
total					
unitholders					

# 2 Notes regarding Unitholders

Major unitholders at the end of the reporting period are as below.

Name	Number of units held	% of total number of investment units issued and outstanding
Calliope Godo Kaisha	609,942	19.09
The Master Trust Bank of Japan, Ltd. (trust account)	457,742	14.33
Japan Trustee Services Bank, Ltd. (trust account)	380,895	11.92
Trust & Custody Services Bank, Ltd. (securities investment trust account)	327,963	10.26
Rayo Godo Kaisha	149,925	4.69
The Nomura Trust and Banking Co., Ltd. (investment trust account)	132,316	4.14
STATE STREET BANK AND TRUST COMPANY	75,193	2.35
STATE STREET BANK AND TRUST COMPANY 505225	68,976	2.15
NORTHERN TRUST CO. (AVFC) RE IEDU UCITS	47,899	1.49

CLIENTS NON LENDING 15		
PCT TREATY ACCOUNT		
Total	2,295,660	71.88

(Note 1) Percentages are rounded down to two decimal places.

#### **3** Notes regarding Directors

Directors at the end of the reporting period are as below.

Position	Name	Primary	Directors'
		Responsibilities	remuneration for
			operating period
			(thousands of yen)
Executive Director	Naoki Fukuda	President and CEO,	
		Consonant Investment	
		Management Co. Ltd.	
Supervisory Director	Takashi Takahashi	Attorney, Ocean	2,400
		General Law Office	
	Hiroyuki Fujimoto	Tax accountant, CPA	2,400
		Fujimoto Office	
Auditor	Ernst & Young		30,800
	ShinNihon LLC		

(Note) Executive and supervisory directors do not hold the Investment Corporation's units either in their names or in the names of third parties. In addition, while they may be directors of organizations not listed above, those organizations as well as those listed above have no conflicts of interest with the Investment Corporation.

Determination policy for dismissal or non-reappointment of Auditor

The auditing agreement with the auditor is renewed every accounting period. Dismissals are made in accordance with the Investment Trust Act, and in addition, non-reappointments are considered by the board of directors of INV by comprehensively taking into account the auditing quality, auditor remuneration, and other various circumstances.

Business suspension order issued to an Auditor

Ernst & Young ShinNihon LLC, the Auditor of INV ("Ernst & Young ShinNihon"), received

business suspension order from the Financial Services Agency on December 22, 2015, as set forth below,

- a. Subject of the order
- Ernst & Young ShinNihon LLC
- b. Contents of the order
- Suspension of accepting new engagements for 3 months (from January 1, 2016, to March 31, 2016)
- Operational improvement order (improvement of the operational management system, etc.)
- c. Reason of the order
- With respect to Ernst & Young ShinNihon, the seven certified public accountants thereof had, in negligence of due care, attested the financial statements of TOSHIBA CORPORATION for years that ended March 31, 2010, 2012 and 2013 containing material misstatements as if the statements contained no material misstatements.
- The operations of Ernst & Young ShinNihon are significantly inappropriate.

# 4 Asset Management Company, Asset Custody Companies, and General Administrative Agents

The asset management company, asset custody companies, and general administrative agents at the end of the Reporting Period are as below.

Delegation Category	Name		
Asset management company	Consonant Investment Management Co., Ltd.		
Asset custody company	Sumitomo Mitsui Trust Bank, Limited		
General administrative agent (institutional	Sumitomo Mitsui Trust Bank, Limited		
operations (Note 1) administration of investors'			
registry, etc.)			
General administrative agent (institutional	Consonant Investment Management Co., Ltd.		
operations (Note 2))			
General administrative agent (auditing	EP Consulting Services Corporation		
operations, etc.)			
Special account management company	Mitsubishi UFJ Trust and Banking Corporation		
	Limited (Note 3) /Sumitomo Mitsui Trust Bank,		
	Limited (Note 4)		

(Note 1) Of the administrative tasks for the Investment Corporation's institutional operations, tasks

- related to the mailing of general unitholders' meetings and the receipt and counting of voting forms are delegated
- (Note 2) (i) Tasks related to the running of general unitholders' meetings for INV (excluding tasks related to the mailing of general unitholders' meetings and the receipt and counting of voting forms), (ii) Tasks related to the running of the meetings of the Board of Directors of INV, and (iii) the aforementioned in (i) or tasks incidental or related to (ii) are delegated.
- (Note 3) Conducts administrative tasks related to the creation, maintenance, and disposition of transfer savings account registers for special accounts of unitholders of the INV before the merger (former Tokyo Growth REIT Fund) as well as tasks related to other transfer savings account registers.
- (Note 4) Conducts administrative tasks related to the creation, maintenance, and disposition of transfer savings account registers for special accounts of unitholders of the former LCP as well as tasks related to other transfer savings account registers.

# **Status of Investment Corporation's Assets under Management**

# 1 Composition of Investment Corporation's Assets

			Previous perio	d	Reporting peri	od
	Purpose		(as of June	30, 2015)	(as of December 31, 2015)	
Type of Asset		Geographic Area (Note 1)	Amount Held (millions of yen) (Note 2)	Ratio of Total Assets (%)	Amount Held (millions of yen) (Note 2)	Ratio of Total Assets (%)
		Greater Tokyo area	_	_	_	_
	Residential	Major regional cities	_	_	_	_
		Subtotal	_	_	_	_
		Greater Tokyo area	708	0.5	707	0.4
	Office/Retail	Major regional cities	_	_	_	_
Real		Subtotal	708	0.5	707	0.4
Estate		Greater Tokyo area	100	0.1	100	0.1
	Hourly parking	Major regional cities	_	_	_	_
		Subtotal	100	0.1	100	0.1
	Hotel	Greater Tokyo area	_	_	_	_
		Major regional cities	_			
		Subtotal	_	_	_	_
	Total real estate		809	0.6	808	0.4
		Greater Tokyo area	43,525	31.9	45,941	24.7
	Residential	Major regional cities	11,743	8.6	13,505	7.3
		Subtotal	55,269	40.5	59,446	32.0
		Greater Tokyo area	7,056	5.2	7,037	3.8
Real	Office/Retail	Major regional cities	5,928	4.3	5,877	3.2
estate in		Subtotal	12,984	9.5	12,914	6.9
trust		Greater Tokyo area	_	_		
	Hourly parking, etc.	Major regional cities	_	_		
		Subtotal	_	_		
		Greater Tokyo area	37,553	27.6	67,207	36.1
	Hotel	Major regional cities	20,658	15.2	23,037	12.4
		Subtotal	58,211	42.7	90,245	48.5
	Total Real Estate in T	rust	126,465	92.8	162,606	87.5

	Purpose		Previous period		Reporting period	
Type of Asset		Geographic Area (Note 1)	(as of June 30, 2015)		(as of December 31, 2015)	
			Amount Held (millions of yen) (Note 2)	Ratio of Total Assets (%)	Amount Held (millions of yen) (Note 2)	Ratio of Total Assets (%)
	Deposits and Other Assets		9,024	6.6	22,504	12.1
Total Agests (Note 2)		136,299	100.0	185,918	100.0	
	Total Assets (Note 3)		(127,274)	(93.4)	(163,414)	(87.9)

- (Note 1) Greater Tokyo area refers to Tokyo, Kanagawa, Chiba and Saitama .
- (Note 2) "Amount held" is from the balance sheet as of the end of the reporting period and is calculated by deducting the accumulated depreciation from the acquisition price (including acquisition related costs).
- (Note 3) The figure indicated in"( )" in "total assets" shows the amount relevant to the real estate actually held among the covered assets.

### 2 Major Properties

The overview of the Investment Corporation's major properties (top 10 properties by book value) at the end of the reporting period is as below.

	Name of Property		Leasable Area (m²)	Leased Area (m²)	Occupancy Rate (%) (Note)	Ratio of Rental Revenue (%)	Main Use
D21	APA Hotel Yokohama-Kannai	8,266	6,568.51	6,568.51	100.0	3.4	Hotel
D24	Hotel MyStays Haneda	7,759	5,400.16	5,400.16	100.0	3.0	Hotel
A75	Spacia Ebisu	6,599	7,794.91	7,454.27	95.6	3.0	Residential
D3	Hotel MyStays Kyoto-shijo	5,904	7,241.51	7,241.51	100.0	5.4	Hotel
D25	Hotel MyStays Kameido P1	5,576	4,349.67	4,349.67	100.0	2.7	Hotel
D35	Flexstay Inn Ekoda	5,055	3,932.93	3,932.93	100.0	1.2	Hotel
D4	MyStays Shin-Urayasu Conference Center	4,829	6,232.30	6,232.30	100.0	3.2	Hotel
D5	Hotel MyStays Maihama	4,783	2,456.36	2,456.36	100.0	2.8	Hotel
B14	Lexington Plaza Nishigotanda	4,730	6,033.58	6,033.58	100.0	2.2	Office Retail Facilities
D27	Hotel MyStays Kameido P2	3,726	2,793.99	2,793.99	100.0	1.8	Hotel
	Total		52,803.92	52,463.28	99.4	28.6	-

(Note) "Occupancy Rate" is computed by dividing the leased area by leasable area, and rounded to one decimal place.

### 3 Asset Portfolio Including Real Estate

The portfolio of the properties (real estate accounts of assets and liabilities within assets in trust) held by the Investment Corporation at the end of the reporting period is as below.

	Name of Property	Location (Note 1)	Type of Ownership	Leasable Area (m²)	Appraisal Value as of December 31, 2014 (millions of yen) (Note 2)	Book Value (millions of yen)
A26	Nisshin Palacestage Daitabashi	1-31-2 Izumi, Suginami-ku, Tokyo	Trust beneficiary interests	1,771.13	1,140	1,133
A27	Nisshin Palacestage Higashi- Nagasaki	5-4-1 Nagasaki, Toshima-ku, Tokyo	Trust beneficiary interests	2,681.94	1,260	1,101
A28	Growth Maison Gotanda	2-26-6 Nishi-Gotanda, Shinagawa-ku, Tokyo	Trust beneficiary interests	1,051.50	983	833
A29	Growth Maison Kameido	6-58-16 Kameido, Koto-ku, Tokyo	Trust beneficiary interests	1,367.96	1,100	995
A30	Emerald House	3-27-18 Itabashi, Itabashi-ku, Tokyo	Trust beneficiary interests	2,152.31	1,310	1,391
A31	Harmonie Ochanomizu	2-5-5 Yushima, Bunkyo-ku, Tokyo	Trust beneficiary interests	1,748.24	1,320	1,362
A32	Suncrest Shakujii-Koen	3-15-35 Takanodai, Nerima-ku, Tokyo	Trust beneficiary interests	3,029.16	1,070	1,078
A33	Growth Maison Shin-Yokohama	3-16-2 Shin-Yokohama, Kohoku-ku, Yokohama-shi, Kanagawa	Trust beneficiary interests	1,858.44	1,180	977
A34	Belle Face Ueno-Okachimachi	1-27-5 Higashi-Ueno, Taito-ku, Tokyo	Trust beneficiary	1,351.11	1,020	967

	Name of Property	Location (Note 1)	Type of Ownership	Leasable Area (m²)	Appraisal Value as of December 31, 2014 (millions of yen) (Note 2)	Book Value (millions of yen)
			interests			
A35	Grand Rire Kameido	3-39-12 Kameido, Koto-ku, Tokyo	Trust beneficiary interests	1,562.26	969	840
			Trust			
A36	Growth Maison Ikebukuro	3-31-14 Nishi-Ikebukuro, Toshima-ku, Tokyo	beneficiary	952.89	868	762
			interests			
			Trust			
A37	Growth Maison Yoga	1-15-15 Okamoto, Setagaya-ku, Tokyo	beneficiary	1,015.34	702	755
			interests			
			Trust			
A38	Route Tachikawa	3-7-6 Nishikicho, Tachikawa-shi, Tokyo	beneficiary	1,368.57	634	644
			interests			
			Trust			
A39	Shibuya-Honmachi Mansion	2-35-2 Honmachi, Shibuya-ku, Tokyo	beneficiary	1,167.50	615	656
			interests			
			Trust			
A40	City Heights Kinuta	4-13-15 Kinuta, Setagaya-ku, Tokyo	beneficiary	1,235.93	486	647
			interests			
	Acseeds Tower Kawaguchi-	2-5-13 Namiki, Kawaguchi-shi, Saitama	Trust			
A41	Namiki	2-3-13 Namiki, Kawaguchi-shi, Saltama	beneficiary	1,210.74	709	556
			interests			
			Trust			£1.=
A42	Capital Heights Kagurazaka	71-1 Enokicho, Shinjuku-ku, Tokyo	beneficiary	1,126.65	562	617
			interests			
A 42	Callaga Squara Mashida	2 4 4 Nakamashi Mashida shi Tal	Trust	1 047 75	520	545
A43	College Square Machida	3-4-4 Nakamachi, Machida-shi, Tokyo	beneficiary	1,047.75	530	565
			interests			
A44	Belair Meguro	1-2-15 Meguro, Meguro-ku, Tokyo	Trust beneficiary	557.05	596	565
			beneficiary			

	Name of Property	Location (Note 1)	Type of Ownership	Leasable Area (m²)	Appraisal Value as of December 31, 2014 (millions of yen) (Note 2)	Book Value (millions of yen)
			interests			
A45	Wacore Tsunashima I	2-7-47 Tarumachi, Kohoku-ku, Yokohama -shi, Kanagawa	Trust beneficiary interests	907.46	512	539
			Trust			
A46	Foros Nakamurabashi	1-6-6 Koyama, Nerima-ku, Tokyo	beneficiary	815.77	564	526
			interests			
			Trust			
A47	Growth Maison Kaijin	5-29-51 Kaijin, Funabashi-shi, Chiba	beneficiary	2,040.27	444	525
			interests			
			Trust			
A48	College Square Machiya	7-3-1 Arakawa, Arakawa-ku, Tokyo	beneficiary	871.35	530	467
			interests			
			Trust			
A51	City House Tokyo Shinbashi	6-19-1 Shinbashi, Minato-ku, Tokyo	beneficiary	3,364.00	3,060	2,367
			interests			
			Trust			
A52	Winbell Kagurazaka	6-15 Shin-Ogawacho, Shinjuku-ku, Tokyo	beneficiary	4,032.70	3,810	3,085
			interests			
			Trust			
A53	Nishiwaseda Cresent Mansion	3-18-9 Nishi-Waseda, Shinjuku-ku, Tokyo	beneficiary	4,310.77	2,380	1,879
			interests			
			Trust			
A54	Lexington Square Akebonobashi	3-8 Yochomachi, Shinjuku-ku, Tokyo	beneficiary	1,987.88	1,740	1,354
			interests			
			Trust			
A56	Casa Eremitaggio	1-14-15 Nakane, Meguro-ku, Tokyo	beneficiary	1,197.19	1,050	975
			interests			
A59	Towa City Coop Shinotsuka	5-49-7 Higashi-Ikebukuro, Toshima-ku,	Trust	1,627.13	1,040	827
	II	Tokyo	beneficiary			

A61   Bichsel Musashiseki   I-22-7   Sekimachi-Kita, Nerima-ku, beneficiary interests   I-20-24   695   555     A62   Lexel Manston Ueno   3-10-2 Matsugaya, Taito-ku, Tokyo   beneficiary interests   I-96-945   I-140   877     A63   Towa City Coop Sengencho   4-338-2 Sengencho, Nishi-ku, Yokohama -shi, Kanagawa   I-15-16   Haginomachi, Aoba-ku, Sendai-shi, Miyagin   I-15-16   Haginomachi, Miyagino-ku, Sendai-shi, Miyagino-ku, Sendai-shi, Miyagin   I-15-16   Haginomachi, Miyagino-ku, Sendai-shi, Miyagino-ku, Sendai-		Name of Property	Location (Note 1)	Type of Ownership	Leasable Area (m²)	Appraisal Value as of December 31, 2014 (millions of yen) (Note 2)	Book Value (millions of yen)
A61   Bichsel Musashiseki   1-22-7   Sekimachi-Kita, Nerima-ku, Deneficiary interests   1,220.24   695   555     A62   Lexel Mansion Ueno Musugaya   3-10-2 Matsugaya, Taito-ku, Tokyo   beneficiary interests   1,969.45   1,140   877     A63   Towa City Coop Sengencho   4-338-2 Sengencho, Nishi-ku, Yokohama shi, Kanagawa   beneficiary interests   1,969.45   1,140   877     A64   Royal Park Omachi   2-11-10 Omachi, Aoba-ku, Sendai-shi, Miyagi interests   1,929.59   545   394     A65   Lexington Square   1-15-16   Haginomachi, Miyagino-ku, Sendai-shi, Miyagi interests   1,528.58   450   296     A66   Visconti Kakuozan   2-44   Otanacho, Chikusa-ku, Nagoya-shi, Aichi   5   1,33-18 Izumi, Suginami-ku, Tokyo   beneficiary interests   1,430.64   1,110   882     A71   Lexington Square Daitabashi   1-33-18 Izumi, Suginami-ku, Tokyo   beneficiary interests   1,430.64   1,110   882     A72   Lexington Square Honjo   4-20-6   Higashikomagata, Sumida-ku, Tokyo   beneficiary interests   1,430.64   1,110   882     A73   AMS TOWER Minami 6-Jo   2-5-15 Minami 6-Jo Nishi, Chuo-ku, Saporo-shi, Hokkaido   1,015				interests			
A62         Lexel Mansion Ueno Matsugaya         3-10-2 Matsugaya, Taito-ku, Tokyo         beneficiary interests         1,969.45         1,140         877           A63         Towa City Coop Sengencho         4-338-2 Sengencho, Nishi-ku, Yokohama -shi, Kanagawa         Trust beneficiary interests         3,426.36         1,350         1,027           A64         Royal Park Omachi         2-11-10 Omachi, Aoba-ku, Sendai-shi, Miyagi         Trust beneficiary interests         1,929.59         545         394           A65         Lexington Square Haginomachi         1-15-16 Haginomachi, Miyagino-ku, Sendai-shi, Miyagi         Trust beneficiary interests         1,528.58         450         296           A66         Visconti Kakuozan         2-44 Otanacho, Chikusa-ku, Nagoya-shi, Aichi         Trust beneficiary interests         57         257         235           A71         Lexington Square Daitabashi         1-33-18 Izumi, Suginami-ku, Tokyo         beneficiary interests         1,430.64         1,110         882           A72         Lexington Square Honjo Azumabashi         4-20-6 Higashikomagata, Sumida-ku, Tokyo         Trust beneficiary interests         784.74         581         454           A73         AMS TOWER Minami 6-Jo         2-5-15 Minami 6-Jo Nishi, Chuo-ku, Supporo-shi, Hokkaido         Trust beneficiary interests         4,460.56         1,180         1,015	A61	Bichsel Musashiseki		beneficiary	1,220.24	695	555
According   Acco				Trust			
A63   Towa City Coop Sengencho   4-338-2 Sengencho, Nishi-ku, Yokohama   shi, Kanagawa   1,350   1,027	A62		3-10-2 Matsugaya, Taito-ku, Tokyo	,	1,969.45	1,140	877
-shi, Kanagawa interests  A64 Royal Park Omachi  A65 Lexington Square Haginomachi  A66 Visconti Kakuozan  A71 Lexington Square Daitabashi  A72 Lexington Square Honjo A73 AMS TOWER Minami 6-Jo  A75 Spacia Ebisu  -shi, Kanagawa  -shi, Kanagawa  interests  Trust beneficiary interests				Trust			
A64   Royal Park Omachi	A63	Towa City Coop Sengencho	4-338-2 Sengencho, Nishi-ku, Yokohama	beneficiary	3,426.36	1,350	1,027
A64         Royal Park Omachi         2-11-10 Omachi, Aoba-ku, Sendai-shi, Miyagi         beneficiary interests         1,929.59         545         394           A65         Lexington Square Haginomachi         1-15-16 Haginomachi, Miyagino-ku, Sendai-shi, Miyagi         Trust beneficiary interests         1,528.58         450         296           A66         Visconti Kakuozan         2-44 Otanacho, Nagoya-shi, Aichi         Chikusa-ku, beneficiary interests         705.75         257         235           A71         Lexington Square Daitabashi         1-33-18 Izumi, Suginami-ku, Tokyo         beneficiary interests         1,430.64         1,110         882           A72         Lexington Square Honjo Azumabashi         4-20-6 Higashikomagata, Sumida-ku, Tokyo         Trust beneficiary interests         784.74         581         454           A73         AMS TOWER Minami 6-Jo         2-5-15 Minami 6-Jo Nishi, Chuo-ku, Sapporo-shi, Hokkaido         Trust beneficiary interests         4,460.56         1,180         1,015           A75         Spacia Ebisu         3-6-22 Higashi, Shibuya-ku, Tokyo         Trust Trust         7,794.91         7,780         6,599		, , , , , , , , , , , , , , , , , , ,	-shi, Kanagawa	interests			
A65 Lexington Square Haginomachi Sendai-shi, Miyagi interests Trust beneficiary interests Trust Trust Drust Trust Trust Drust Trust Drust Trust Trust Drust Drust Trust Drust		Royal Park Omachi		Trust			
A65 Lexington Square Haginomachi Sendai-shi, Miyagi Trust beneficiary interests  A66 Visconti Kakuozan  A71 Lexington Square Daitabashi  A72 Lexington Square Honjo Azumabashi  A73 AMS TOWER Minami 6-Jo  A75 Spacia Ebisu  A65 Lexington Square Daitabashi I-15-16 Haginomachi, Miyagino-ku, Sendai-shi, Miyagi  A15-16 Haginomachi, Miyagino-ku, beneficiary interests  Trust beneficiary 705.75  A50 Pacia Ebisu  A50 Pacia Ebisu  Trust beneficiary 1,430.64  1,110 R82  Trust beneficiary interests  Trust beneficiary 784.74  581 Pacia Ebisu  A73 AMS TOWER Minami 6-Jo  Saporo-shi, Hokkaido  Trust beneficiary interests  Trust beneficiary 1,430.64  Trust beneficiary interests  Trust beneficiary interests  Trust beneficiary interests  Trust beneficiary 1,440.56  Trust beneficiary interests  A75 Spacia Ebisu  A76 Spacia Ebisu  A77 Spacia Ebisu  A78 AMS TOWER Minami 6-Jo Nishi, Chuo-ku, Saporo-shi, Hokkaido  Trust beneficiary interests  Trust beneficiary 1,440.56  Trust beneficiary 1,794.91  Trust 1,794.91	A64			beneficiary	1,929.59	545	394
A66 Visconti Kakuozan  A67 Visconti Kakuozan  Lexington Square Haginomachi A68 Visconti Kakuozan  Lexington Square Daitabashi A70 Lexington Square Honjo A71 Lexington Square Honjo A71 AMS TOWER Minami 6-Jo  A75 Spacia Ebisu  Lexington Square Daitabashi  Lexington Square Daitabashi  Lexington Square Honjo A75 Spacia Ebisu  Logica Haginomachi, Miyagino-ku, Sendai-shi, Miyagino-ku, Sendai-shi, Miyagi  Logica Haginomachi, Miyagino-ku, Sendai-shi, Miyagino-ku, Seneficiary interests  Lexington Square Daitabashi  Lexington Square Honjo  4-20-6 Higashikomagata, Sumida-ku, Sumida-ku, Seneficiary interests  Trust  Lexington Square Honjo  4-20-6 Higashikomagata, Sumida-ku, Seneficiary interests  Trust  beneficiary  784.74 581 454  454  455  475  476  476  476  477  476  476				interests			
A66 Visconti Kakuozan  2-44 Otanacho, Chikusa-ku, Nagoya-shi, Aichi  Trust beneficiary interests  Trust  A71 Lexington Square Daitabashi  A72 Lexington Square Honjo Azumabashi  A73 AMS TOWER Minami 6-Jo  A75 Spacia Ebisu  Sendai-shi, Miyagi  Sendai-shi, Miyagi  Sendai-shi, Miyagi  Sendai-shi, Miyagi  Sendai-shi, Miyagi  Sendai-shi, Miyagi  Trust  beneficiary interests		Lexington Square Haginomachi	1-15-16 Haginomachi, Miyagino-ku, Sendai-shi, Miyagi	Trust			
A66 Visconti Kakuozan  2-44 Otanacho, Chikusa-ku, beneficiary interests  Trust beneficiary 705.75  257 235  A71 Lexington Square Daitabashi  1-33-18 Izumi, Suginami-ku, Tokyo  Example 1-33-18 Izumi, Suginami-ku, Tokyo  A72 Lexington Square Honjo Azumabashi  A73 AMS TOWER Minami 6-Jo  A75 Spacia Ebisu  Trust beneficiary 1,430.64  1,110 882  Trust beneficiary 784.74 beneficiary 784.74 beneficiary 1,440.56 Interests  Trust beneficiary 4,460.56 I,180 1,015  Trust beneficiary interests  Trust beneficiary 1,4460.56 I,180 1,015	A65			beneficiary	1,528.58	450	296
A66 Visconti Kakuozan  2-44 Otanacho, Nagoya-shi, Aichi  Trust  Lexington Square Daitabashi  A72 Lexington Square Honjo Azumabashi  A73 AMS TOWER Minami 6-Jo  Spacia Ebisu  2-44 Otanacho, Nagoya-shi, Aichi  Phanacho, Nagoya-shi, Aichi  Chikusa-ku, beneficiary interests  Trust  7,794.91  7,780  6,599				interests			
A71 Lexington Square Daitabashi 1-33-18 Izumi, Suginami-ku, Tokyo beneficiary interests  A72 Lexington Square Honjo Azumabashi 1-34-20-6 Higashikomagata, Sumida-ku, Tokyo interests  A73 AMS TOWER Minami 6-Jo  A75 Spacia Ebisu  A76 Spacia Ebisu  A77 Nagoya-shi, Aichi beneficiary interests  Trust 581 1,180 1,015 interests		Visconti Kakuozan		Trust			
A71 Lexington Square Daitabashi 1-33-18 Izumi, Suginami-ku, Tokyo beneficiary interests  A72 Lexington Square Honjo Azumabashi Tokyo 4-20-6 Higashikomagata, Sumida-ku, Tokyo beneficiary interests  A73 AMS TOWER Minami 6-Jo 2-5-15 Minami 6-Jo Nishi, Chuo-ku, Sapporo-shi, Hokkaido Trust beneficiary interests  A75 Spacia Ebisu 3-6-22 Higashi, Shibuya-ku, Tokyo Trust 7,794.91 7,780 6,599	A66			beneficiary	705.75	257	235
A71 Lexington Square Daitabashi 1-33-18 Izumi, Suginami-ku, Tokyo beneficiary interests  A72 Lexington Square Honjo Azumabashi 1-34-20-6 Higashikomagata, Sumida-ku, Tokyo beneficiary interests  A73 AMS TOWER Minami 6-Jo 2-5-15 Minami 6-Jo Nishi, Chuo-ku, Sapporo-shi, Hokkaido Trust beneficiary interests  A75 Spacia Ebisu 3-6-22 Higashi, Shibuya-ku, Tokyo Trust 7,794.91 7,780 6,599				interests			
A72 Lexington Square Honjo Azumabashi  A73 AMS TOWER Minami 6-Jo A75 Spacia Ebisu  A74 Lexington Square Honjo 4-20-6 Higashikomagata, Sumida-ku, Tokyo  4-20-6 Higashikomagata, Sumida-ku, beneficiary interests  Trust beneficiary 581 454  Trust beneficiary 4,460.56 1,180 1,015  Trust Trust beneficiary 7794.91 7,780 6,599				Trust			
A72 Lexington Square Honjo Azumabashi  A73 AMS TOWER Minami 6-Jo Spacia Ebisu  A75 Spacia Ebisu  A76 Higashikomagata, Sumida-ku, Tokyo  Trust beneficiary interests  7,794.91  7,780  6,599	A71	Lexington Square Daitabashi	1-33-18 Izumi, Suginami-ku, Tokyo	beneficiary	1,430.64	1,110	882
A72 Lexington Square Honjo Azumabashi  4-20-6 Higashikomagata, Sumida-ku, Tokyo  Tokyo  Trust  A73 AMS TOWER Minami 6-Jo Sapporo-shi, Hokkaido  A75 Spacia Ebisu  4-20-6 Higashikomagata, Sumida-ku, Tokyo  Trust beneficiary interests  Trust beneficiary interests  Trust  7,794.91  7,780  6,599							
A72 Azumabashi Tokyo beneficiary 784.74 581 434  A73 AMS TOWER Minami 6-Jo Sapporo-shi, Hokkaido  A75 Spacia Ebisu  Tokyo  Tokyo  Tokyo  Trust beneficiary interests  Trust beneficiary interests  Trust 7,794.91  7,780  6,599		Lexington Square Honio	4-20-6 Higashikomagata Sumida-ku		<b>5</b> 0 1 5 1	-0.5	,
A73 AMS TOWER Minami 6-Jo  2-5-15 Minami 6-Jo Nishi, Chuo-ku, Sapporo-shi, Hokkaido  Trust beneficiary interests  Trust  5-5-15 Minami 6-Jo Nishi, Chuo-ku, Sapporo-shi, Hokkaido  Trust 5-7,794.91  7,780  6,599	A72			_	784.74	581	454
A73 AMS TOWER Minami 6-Jo  2-5-15 Minami 6-Jo Nishi, Chuo-ku, Sapporo-shi, Hokkaido  1,015  1,180  1,015  A75 Spacia Ebisu  3-6-22 Higashi, Shibuya-ku, Tokyo  3-6,599							
Sapporo-sni, Hokkaido	Δ72	AMS TOWER Minami 6 Io			1 160 56	1 190	1.015
A75 Spacia Ebisu 3-6-22 Higashi, Shibuya-ku, Tokyo 7,794.91 7,780 6,599	A/3	AMS TOWER Minami 6-Jo		_	4,400.30	1,160	1,013
A75 Spacia Ebisu 3-6-22 Higashi, Shibuya-ku, Tokyo 7,794.91 7,780 6,599							
I DUIGIGIA V	A75	Spacia Ebisu	3-6-22 Higashi, Shibuya-ku, Tokyo	beneficiary	7,794.91	7,780	6,599

	Name of Property	Location (Note 1)	Type of Ownership	Leasable Area (m²)	Appraisal Value as of December 31, 2014 (millions of yen) (Note 2)	Book Value (millions of yen)
			interests			
A76	Neo Prominence	3-21-5 Shimo, Kita-ku, Tokyo	Trust beneficiary interests	3,574.70	1,860	1,635
A77	Invoice Shin-Kobe Residence	3-3-8 Ikutacho Chuo-ku, Kobe-shi, Hyogo	Trust beneficiary interests	2,773.71	1,410	1,217
A78	Cosmo Court Motomachi	3-12-20 Motomachi Dori Chuo-ku, Kobe-shi, Hyogo	Trust beneficiary interests	2,310.49	1,070	936
A79	Revest Honjin	2-13 Torii Dori Nakamura-ku, Nagoya -shi, Aichi	Trust beneficiary interests	1,933.80	784	649
A80	Revest Matsubara	3-13-12 Matsubara Naka-ku ,Nagoya -shi, Aichi	Trust beneficiary interests	1,955.40	770	636
A81	Sun Terrace Minami Ikebukuro	2-22-6 Minami Ikebukuro, Toshima-ku, Tokyo	Trust beneficiary interests	898.70	701	605
A82	Alba Noritake Shinmachi	3-6-8 Noritake Shinmachi, Nishi-ku, Nagoya-shi, Aichi	Trust beneficiary interests	1,731.68	712	586
A83	Revest Meieki Minami	2-13-33 Meiekiminami, Nakamura-ku, Nagoya-shi, Aichi	Trust beneficiary interests	1,634.60	723	577
A84	Revest Heian	2-13-17 Heian, Kita-ku, Nagoya-shi, Aichi	Trust beneficiary interests	1,554.03	666	574
A85	Vendir Hamaotsu Ekimae	1-2-15 Hama Otsu, Otsu-shi, Shiga	Trust beneficiary	2,670.66	684	556

	Name of Property	Location (Note 1)	Type of Ownership	Leasable Area (m²)	Appraisal Value as of December 31, 2014 (millions of yen) (Note 2)	Book Value (millions of yen)
			interests			
A86	Salvo Sala	2-6-21 Shimanouchi Chuo-ku, Osaka -shi, Osaka	Trust beneficiary interests	1,428.12	623	526
			Trust			
A87	Excellente Kagurazaka	128-1 Yamabukicho Shinjuku-ku, Tokyo	beneficiary interests	701.92	613	529
		3-4-11 Edobori, Nishi-ku, Osaka-shi, Osaka	Trust			
A88	Luna Court Edobori		beneficiary	1,185.50	568	506
			interests			
	Winntage Kobe Motomachi	7-2-2 Motomachi Dori, Chuo-ku, Kobe -shi, Hyogo	Trust			
A89			beneficiary	1,433.35	594	491
			interests			
	Queen's Court Fukuzumi	1-3-10 Fukuzumi, Koto-ku, Tokyo	Trust			
A90			beneficiary	765.18	564	444
			interests			
	Corp Higashinotoin	380-1 Kawaranomachi, Higashinotoin Dori Nijo Kudaru, Chukyo-ku, Kyoto -shi, Kyoto	Trust			
A91			beneficiary	1,029.05	500	433
			interests			
			Trust			
A92	Belair Oimachi	5-14-17 Higashi Oi, Shinagawa-ku, Tokyo	beneficiary	530.60	487	403
		,	interests			
			Trust			
A93	Siete Minami-Tsukaguchi	3-18 Minami Tsukaguchimachi, Amagasaki-shi, Hyogo	beneficiary	1,020.86	428	363
		, , , , , , , , , , , , , , , , , , , ,	interests			
A94			Trust			
	Prime Life Sannomiya Isogami Koen	4-3-23 Isogamidori ,Chuo-ku, Kobe -shi Hyogo	beneficiary	789.12	432	361
			interests			
	HERMITAGE NANBA	4-10-3 Sakuragawa Naniwa-ku, Osaka	Trust			
A95	WEST	-shi, Osaka	beneficiary	992.76	418	346

	Name of Property	Location (Note 1)	Type of Ownership	Leasable Area (m²)	Appraisal Value as of December 31, 2014 (millions of yen) (Note 2)	Book Value (millions of yen)
			interests			
A96	Century Park Shinkawa 1-bankan	4-1-2 Shinkawamachi Minato-ku, Nagoya-shi, Aichi	Trust beneficiary interests	1,477.62	418	327
A97	West Avenue	1-5-17 Nishi, Kunitachi-shi, Tokyo	Trust beneficiary interests	794.80	327	320
A98	Little River Honmachibashi	1-34 Honmachibashi Chuo-ku, Osaka -shi, Osaka	Trust beneficiary interests	974.81	381	304
A99	Prime Life Mikage	2-25-11 Mikage Tsukamachi Higashi Nada-ku, Kobe-shi, Hyogo	Trust beneficiary interests	761.18	337	287
A100	City Court Kitaichijo	1-6-3 Kitaichijohigashi, Chuo-ku, Sapporo-shi, Hokkaido	Trust beneficiary interestst	5,230.18	1,860	1,880
A101	Lieto Court Mukojima	5-45-10 Mukojima, Sumida-ku, Tokyo	Trust beneficiary interestst	2,940.20	1,700	1,761
A102	Lieto Court Nishi-Ojima	2-41-14 Oshima, Koto-ku, Tokyo	Trust beneficiary interestst	2,048.28	1,690	1,697
		Subtotal		119,803.11	68,592	60,305
В8	Kindai Kagakusha Building	2-7-15, Ichigaya Tamachi, Shinjuku-ku, Tokyo	Trust beneficiary interestst	1,451.54	1,030	1,224
В9	Shinjuku Island	6-5-1 Nishi-Shinjuku, Shinjuku-ku, Tokyo	Real estate	526.43	524	707
B14	Lexington Plaza Nishigotanda	5-2-4 Nishigotanda, Shinagawa-ku, Tokyo	Trust beneficiary interests	6,033.58	4,030	4,730

	Name of Property	Location (Note 1)	Type of Ownership	Leasable Area (m²)	Appraisal Value as of December 31, 2014 (millions of yen) (Note 2)	Book Value (millions of yen)
B15	Cross Square NAKANO	5-24-18 Nakano, Nakano-ku, Tokyo	Trust beneficiary interests	2,145.00	945	1,082
B16	Ohki Aoba Building	9-7 Futsukacho, Aoba-ku, Sendai-shi, Miyagi	Trust beneficiary interests	2,178.41	677	742
B17	Lexington Plaza Hachiman	3-1-50 Hachiman, Aoba-ku, Sendai-shi, Miyagi	Trust beneficiary interests	8,419.15	3,500	3,131
B18	AEON TOWN Sukagawa	105 Furukawa, Sukagawa-shi, Fukushima	Trust beneficiary interests	18,440.58	2,330	2,002
		Subtotal		39,194.69	13,036	13,621
C1	Times Kanda-Sudacho4th	1-22-7, 1-22-15 Kanda sudacho, Chiyoda-ku, Tokyo	Real estate	81.04	112	100
		Subtotal		81.04	112	100
D1	Hotel MyStays Kanda	1-2-2 Iwamotocho, Chiyoda-ku, Tokyo	Trust beneficiary interestst	2,585.72	5,000	2,864
D2	Hotel MyStays Asakusa	1-21-11 Honjyo,Sumida-ku, Tokyo	Trust beneficiary interests	3,327.38	5,330	2,581
D3	Hotel MyStays Kyoto-shijo	52, Kasaboko-cho, Higashiiru, Aburanokoji, Shijyo-dori, Shimogyo, Kyoto-shi, Kyoto	Trust beneficiary interests	7,241.51	13,400	5,904
D4	MyStays Shin-Urayasu Conference Center	2-1-4, Akemi, Urayasu-shi, Chiba	Trust beneficiary interests	6,232.30	6,200	4,829
D5	Hotel MyStays Maihama	3-5-1, Tekko-dori, Urayasu-shi, Chiba	Trust beneficiary interests	2,456.36	5,640	4,783

	Name of Property	Location (Note 1)	Type of Ownership	Leasable Area (m²)	Appraisal Value as of December 31, 2014 (millions of yen) (Note 2)	Book Value (millions of yen)
D6	Hotel Vista Premio Dojima	2-4-1, Sonezakishinchi, Kita-ku, Osaka	Trust beneficiary interests	9,445.32	5,560	3,760
D7	Hotel MyStays Nagoya-Sakae	2-23-22, Higashisakura, Naka-ku, Nagoya, Aichi	Trust beneficiary interests	9,064.71	4,920	2,857
D8	Hotel MyStays Sakaisuji-Honmachi	1-4-8, Awaji-machi, Chuo-ku, Osaka-shi, Osaka	Trust beneficiary interests	4,188.83	7,010	2,471
D9	Hotel MyStays Yokohama	4-81, Sueyoshi-cho, Naka-ku, Yokohama-shi, Kanagawa	Trust beneficiary interests	7,379.43	3,310	2,068
D10	Hotel MyStays Nippori	5-43-7, Higashi-Nippori, Arakawa-ku, Tokyo	Trust beneficiary interests	1,719.29	3,760	1,867
D11	Hotel MyStays Fukuoka-Tenjin-Minami	3-14-20, Haruyoshi, Chuo-ku, Fukuoka-shi, Fukuoka	Trust beneficiary interests	3,412.71	3,330	1,545
D12	Flexstay Inn Iidabashi	3-26, Shin-Ogawa-cho, Shinjuku-ku, Tokyo	Trust beneficiary interests	2,953.38	1,760	1,365
D13	Hotel MyStays Ueno Inaricho	1-5-7, Matsugaya, Taito-ku, Tokyo	Trust beneficiary interests	1,150.76	2,680	1,303
D14	Flexstay Inn Shinagawa	1-22-19, Kitashinagawa, Shinagawa-ku, Tokyo	Trust beneficiary interests	1,134.52	1,670	1,231
D15	Flexstay Inn Tokiwadai	1-52-5, Tokiwadai, Itabashi-ku, Tokyo	Trust beneficiary interests	2,539.75	1,840	1,237

	Name of Property	Location (Note 1)	Type of Ownership	Leasable Area (m²)	Appraisal Value as of December 31, 2014 (millions of yen) (Note 2)	Book Value (millions of yen)
D16	Flexstay Inn Sugamo	3-6-16, Sugamo, Toshima-ku, Tokyo	Trust beneficiary interests	2,089.86	2,120	1,173
D17	Hotel MyStays Otemae	1-3-2, Tokui-cho, Chuo-ku, Osaka-shi, Osaka	Trust beneficiary interests	4,956.66	2,960	1,180
D18	Flexstay Inn Kiyosumi Shirakawa	1-12-16, Tokiwa, Koto-ku, Tokyo	Trust beneficiary interests	2,673.64	999	745
D19	Flexstay Inn Nakanobu P1	4-27-12, Futaba, Shinagawa-ku, Tokyo	Trust beneficiary interests	770.56	709	585
D20	Flexstay Inn Nakanobu P2	4-27-8, Futaba, Shinagawa-ku, Tokyo	Trust beneficiary interests	391.49	341	284
D21	APA Hotel Yokohama Kannai	3-37-2, Sumiyoshi-cho, Naka-ku, Yokohama-shi, Kanagawa	Trust beneficiary interests	6,568.51	8,870	8,266
D22	Hotel Nets Hakodate	26-17, Motomachi, Hakodate-shi, Hokkaido	Trust beneficiary interests	7,961.26	2,890	2,762
D23	Flexstay Inn Shirogane	5-10-15, Shirogane, Minato-ku, Tokyo	Trust beneficiary interests	1,754.06	2,180	2,117
D24	Hotel MyStays Haneda	5-1-13, Haneda, Ota-Ku, Tokyo	Trust beneficiary interests	5,400.16	8,150	7,759
D25	Hotel MyStays Kameido P1	6-32-1, Kameido, Koto-Ku, Tokyo	Trust beneficiary interests	4,349.67	6,680	5,576

	Name of Property	Location (Note 1)	Type of Ownership	Leasable Area (m²)	Appraisal Value as of December 31, 2014 (millions of yen) (Note 2)	Book Value (millions of yen)
D26	Hotel MyStays Ueno Iriyaguchi	5-5-13, Ueno, Taito-Ku, Tokyo	Trust beneficiary interests	2,247.92	4,290	3,808
D27	Hotel MyStays Kameido P2	6-7-8, Kameido, Koto-Ku, Tokyo	Trust beneficiary interests	2,793.99	4,480	3,726
D28	Hotel Vista Shimizu	1-23, Masagomachi, Shimizu-Ku, Shizuoka-shi, Sizuoka	Trust beneficiary interests	3,559.81	2,260	2,186
D29	Super Hotel Shinbashi/ Karasumoriguchi	5-16-4, Shinbashi, Minato-Ku, Tokyo	Trust beneficiary interests	1,403.89	1,720	1,627
D30	Flexstay Inn Higashi-Jujo	2-10-2, nakajujo, Kita-Ku, Tokyo	Trust beneficiary interests	1,714.53	1,330	1,279
D31	Hotel MyStays Utsunomiya	2-4-1, Higashishukugo, Utsunomiya, Tochigi	Trust beneficiary interests	11,733.23	1,250	1,242
D32	Flexstay Inn Kawasaki-Kaizuka	1-13-2, Kaizuka, Kawasaki-Ku, Kanagawa	Trust beneficiary interests	1,190.57	1,010	977
D33	Comfort Hotel Toyama	1-3-2, Takara-machi, Toyama-shi, Toyama	Trust beneficiary interests	3,305.64	1,030	979
D34	Flexstay Inn Kawasaki-Ogawacho	15-9, Ogawa-cho, Kawasaki-Ku, Kawasaki, Kanagawa	Trust beneficiary interests	725.60	933	906
D35	Flexstay Inn Ekoda	8-6, Sakaecho, Nerima-ku, Tokyo	Trust beneficiary interests	3,932.93	5,220	5,055

	Name of Property	Location (Note 1)	Type of Ownership	Leasable Area (m²)	Appraisal Value as of December 31, 2014 (millions of yen) (Note 2)	Book Value (millions of yen)
D36	Super Hotel Tokyo-JR Tachikawa Kitaguchi	2-21-9, Akebono, Tachikawa-shi, Tokyo	Trust beneficiary interests	1,832.97	1,210	1,173
D37	Super Hotel JR Ueno-iriyaguchi	7-9-14, Ueno, Taito-ku, Tokyo	Trust beneficiary interests	1,279.16	1,170	1,134
				137,468.08	133,212	95,223
		Total		296,546.92	214,952	169,251

- (Note 1) "Location" is, in principle, based on the indicated address (*jyukyohyoji*), except that if the *jyukyohyoji* system has not been implemented for such property, the location is based on the land number (*banchi*).
- (Note 2) "Appraisal Value" is the value appraised or researched as of the end of the fiscal period in accordance with the Articles of Incorporation of INV and the regulations of the Investment Trust Association, Japan by Asset Research and Development Inc., the Japan Real Estate Institute, Morii Appraisal & Investment Consulting Inc., Tanizawa Sogo Appraisal Co., Ltd. or Daiwa Real Estate Appraisal Co., Ltd.

Occupancy trends for the leasing operations of the real estate and accounts of assets and liabilities within assets in trust that the Investment Corporation holds are as below.

			24th Fisc	al Period		25th Fiscal Period				
		(Jai	nuary 1, 2015	to June 30, 20	015)	(July 1, 2015 to December 31, 2015)				
	Name of Property	Number of Tenants (at end of period) (unit)	Occupancy Rate (at end of period) (%) (Note 1)	Rental Revenue (during period) (Thousands of yen) (Note 2)	Ratio of Rental Revenue (%)	Number of Tenants (at end of period) (unit)	Rate (at end of period) (%) (Note 1)	Rental Revenue (during period) (Thousands of yen) (Note 2)	Ratio of Rental Revenue (%)	
A26	Nisshin Palacestage Daitabashi	1	96.9	36,844	0.7	1	96.1	39,112	0.6	
A27	Nisshin Palacestage Higashi- Nagasaki	1	94.9	44,729	0.9	1	96.8	44,131	0.6	
A28	Growth Maison Gotanda	1	100.0	27,343	0.5	1	100.0	27,351	0.4	
A29	Growth Maison Kameido	1	95.4	32,304	0.6	1	97.0	33,293	0.5	
A30	Emerald House	1	100.0	49,104	1.0	1	97.9	42,204	0.6	
A31	Harmonie Ochanomizu	1	88.3	39,126	0.8	1	90.8	37,837	0.6	

			24th Fisc	al Period			25th Fisc	al Period	
		(Jan	nuary 1, 2015	to June 30, 20	015)	(July	1, 2015 to D	ecember 31, 2	(015)
	Name of Property	Number of Tenants (at end of period) (unit)	Occupancy Rate (at end of period) (%) (Note 1)	Rental Revenue (during period) (Thousands of yen) (Note 2)	Ratio of Rental Revenue (%)	Number of Tenants (at end of period) (unit)	Occupancy Rate (at end of period) (%) (Note 1)	Rental Revenue (during period) (Thousands of yen) (Note 2)	Ratio of Rental Revenue (%)
A32	Suncrest Shakujii-Koen	1	97.4	37,730	0.8	1	97.0	36,341	0.5
A33	Growth Maison Shin-Yokohama	1	97.0	35,451	0.7	1	97.2	35,887	0.5
A34	Belle Face Ueno-Okachimachi	1	100.0	32,607	0.7	1	100.0	30,622	0.4
A35	Grand Rire Kameido	1	100.0	26,619	0.5	1	100.0	26,619	0.4
A36	Growth Maison Ikebukuro	1	88.1	22,670	0.5	1	97.6	25,305	0.4
A37	Growth Maison Yoga	1	94.9	21,633	0.4	1	94.8	22,164	0.3
A38	Route Tachikawa	1	96.6	21,399	0.4	1	96.6	21,787	0.3
A39	Shibuya-Honmachi Mansion	1	89.9	19,356	0.4	1	96.4	20,262	0.3
A40	City Heights Kinuta	1	94.6	17,773	0.4	1	89.2	17,163	0.3
A41	Acseeds Tower Kawaguchi- Namiki	1	100.0	25,008	0.5	1	86.0	24,609	0.4
A42	Capital Heights Kagurazaka	1	94.4	18,625	0.4	1	97.2	18,605	0.3
A43	College Square Machida	1	100.0	17,876	0.4	1	100.0	17,484	0.3
A44	Belair Meguro	1	100.0	15,914	0.3	1	96.0	16,591	0.2
A45	Wacore Tsunashima I	1	98.0	18,004	0.4	1	91.9	18,189	0.3
A46	Foros Nakamurabashi	1	90.5	17,217	0.3	1	100.0	17,872	0.3
A47	Growth Maison Kaijin	1	87.3	21,007	0.4	1	96.7	22,357	0.3
A48	College Square Machiya	1	100.0	14,706	0.3	1	100.0	14,706	0.2
A51	City House Tokyo Shinbashi	1	97.1	90,344	1.8	1	98.6	91,326	1.3
A52		1	95.4	104,468	2.1	1	98.3	102,344	1.5
A53	Nishiwaseda Cresent Mansion	1	92.1	70,977	1.4	1	97.5	70,527	1.0
A54	Lexington Square Akebonobashi	1	93.5	48,581	1.0	1	98.8	49,358	0.7
A56	Casa Eremitaggio	1	84.2	29,901	0.6	1	100.0	30,488	0.4
A59	Towa City Coop Shinotsuka II	1	96.3	34,194	0.7	1	96.4	33,697	0.5
A61	Bichsel Musashiseki	1	98.5	24,505	0.5	1	97.1	24,129	0.4
A62	Lexel Mansion Ueno Matsugaya	1	100.0	35,737	0.7	1	100.0	34,353	0.5
A63	Towa City Coop Sengencho	1	83.0	52,944	1.1	1	93.1	54,348	0.8

			24th Fisc	al Period			25th Fisc	al Period	
		(Jai	nuary 1, 2015	to June 30, 20	015)	(July	1, 2015 to D	ecember 31, 2	015)
	Name of Property	Number of Tenants (at end of period) (unit)	Occupancy Rate (at end of period) (%) (Note 1)	Rental Revenue (during period) (Thousands of yen) (Note 2)	Ratio of Rental Revenue (%)	Number of Tenants (at end of period) (unit)	Occupancy Rate (at end of period) (%) (Note 1)	Rental Revenue (during period) (Thousands of yen) (Note 2)	Ratio of Rental Revenue (%)
A64	Royal Park Omachi	1	98.3	24,471	0.5	1	98.3	25,904	0.4
A65	Lexington Square Haginomachi	1	92.4	18,432	0.4	1	92.6	17,373	0.3
A66	Visconti Kakuozan	1	78.3	9,818	0.2	1	86.3	9,620	0.1
A71	Lexington Square Daitabashi	1	93.0	30,511	0.6	1	90.1	31,704	0.5
A72	Lexington Square Honjo Azumabashi	1	91.1	18,066	0.4	1	97.0	17,679	0.3
A73	AMS TOWER Minami 6-Jo	1	83.3	44,973	0.9	1	94.3	46,125	0.7
A75	Spacia Ebisu	1	93.6	197,748	4.0	1	95.6	203,351	3.0
A76	Neo Prominence	1	94.9	62,980	1.3	1	96.6	63,002	0.9
A77	Invoice Shin-Kobe Residence	1	88.4	46,339	0.9	1	94.9	46,814	0.7
A78	Cosmo Court Motomachi	1	96.2	34,751	0.7	1	96.2	37,098	0.5
A79	Revest Honjin	1	100.0	31,672	0.6	1	98.8	31,945	0.5
A80	Revest Matsubara	1	89.5	28,540	0.6	1	93.1	28,756	0.4
A81	Sun Terrace Minami Ikebukuro	1	97.4	22,455	0.5	1	97.4	22,630	0.3
A82	Alba Noritake Shinmachi	1	98.6	26,107	0.5	1	91.0	25,999	0.4
A83	Revest Meieki Minami	1	100.0	26,205	0.5	1	100.0	26,282	0.4
A84	Revest Heian	1	92.0	23,843	0.5	1	100.0	23,297	0.3
A85	Vendir Hamaotsu Ekimae	1	88.4	30,148	0.6	1	88.4	30,247	0.4
A86	Salvo Sala	1	94.4	23,373	0.5	1	98.0	24,735	0.4
A87	Excellente Kagurazaka	1	97.1	17,033	0.3	1	91.2	18,265	0.3
A88	Luna Court Edobori	1	94.0	20,055	0.4	1	96.0	20,341	0.3
A89	Winntage Kobe Motomachi	1	94.7	22,706	0.5	1	85.9	22,271	0.3
A90	Queen's Court Fukuzumi	1	100.0	16,720	0.3	1	95.9	17,033	0.2
A91	Corp Higashinotoin	1	95.7	17,199	0.3	1	97.9	17,945	0.3
A92	Belair Oimachi	1	96.1	15,641	0.3	1	96.4	14,857	0.2
A93	Siete Minami-Tsukaguchi	1	92.6	16,097	0.3	1	95.0	16,431	0.2
A94	Prime Life Sannomiya Isogami Koen	1	93.8	14,106	0.3	1	100.0	14,943	0.2

			24th Fisc	al Period			25th Fisc	al Period	
		(Jai	nuary 1, 2015	to June 30, 20	015)	(July	1, 2015 to D	ecember 31, 2	015)
	Name of Property	Number of Tenants (at end of period) (unit)	Occupancy Rate (at end of period) (%) (Note 1)	Rental Revenue (during period) (Thousands of yen) (Note 2)	Ratio of Rental Revenue (%)	Number of Tenants (at end of period) (unit)	Rate (at end of period) (%) (Note 1)	Rental Revenue (during period) (Thousands of yen) (Note 2)	Ratio of Rental Revenue (%)
A95	HERMITAGE NANBA WEST	1	95.7	15,596	0.3	1	91.2	15,790	0.2
A96	Century Park Shinkawa 1-bankan	1	91.0	17,322	0.3	1	91.0	16,411	0.2
A97	West Avenue	1	75.0	11,025	0.2	1	80.0	10,366	0.2
A98	Little River Honmachibashi	1	96.9	13,698	0.3	1	100.0	13,332	0.2
A99	Prime Life Mikage	1	86.8	11,367	0.2	1	100.0	12,003	0.2
A10 0	City Court Kitaichijo (Note 4)	_	_	_	_	1	96.6	59,410	0.9
A10 1	Lieto Court Mukojima (Note 4)	_	-	_	-	1	97.6	47,395	0.7
A10 2	Lieto Court Nishi-Ojima (Note 4)	_	_	_	_	1	100.0	44,694	0.7
	Subtotal	63	93.7	2,013,728	40.5	66	95.9	2,175,138	31.7
В8	Kindai Kagakusha Building	1	100.0	38,607	0.8	1	100.0	38,433	0.6
В9	Shinjuku Island	1	100.0	(Note 3)	(Note 3)	1	100.0	(Note 3)	(Note 3)
B14	Lexington Plaza Nishigotanda	8	100.0	141,089	2.8	7	100.0	150,219	2.2
B15	Cross Square NAKANO	1	70.8	32,032	0.6	1	79.1	36,311	0.5
B16	Ohki Aoba Building	1	100.0	40,168	0.8	1	100.0	39,494	0.6
B17	Lexington Plaza Hachiman	1	100.0	165,200	3.3	1	100.0	166,052	2.4
B18	AEON TOWN Sukagawa	1	100.0	141,739	2.8	1	100.0	142,027	2.1
	Subtotal	14	98.4	576,034	11.6	13	98.9	589,738	8.6
C1	Times Kanda-Sudacho4th	1	100.0	2,700	0.1	1	100.0	2,700	0.0
	Subtotal	1	100.0	2,700	0.1	1	100.0	2,700	0.0
D1	Hotel MyStays Kanda	1	100.0	111,428	2.2	1	100.0	117,428	1.7
D2	Hotel MyStays Asakusa	1	100.0	126,298	2.5	1	100.0	142,768	2.1
D3	Hotel MyStays Kyoto-shijo	1	100.0	282,858	5.7	1	100.0	370,894	5.4
D4	MyStays Shin-Urayasu Conference Center	1	100.0	164,208	3.3	1	100.0	217,548	3.2
D5	Hotel MyStays Maihama	1	100.0	142,571	2.9	1	100.0	188,788	2.8
D6	Hotel Vista Premio Dojima	1	100.0	187,248	3.8	1	100.0	216,812	3.2
D7	Hotel MyStays Nagoya-Sakae	1	100.0	155,746	3.1	1	100.0	201,397	2.9

			24th Fisc	al Period			25th Fisc	al Period	
		(Jai	nuary 1, 2015	to June 30, 20	015)	(July	7 1, 2015 to D	ecember 31, 2	015)
	Name of Property	Number of Tenants (at end of period) (unit)	Occupancy Rate (at end of period) (%) (Note 1)	Rental Revenue (during period) (Thousands of yen) (Note 2)	Ratio of Rental Revenue (%)	Number of Tenants (at end of period) (unit)	Rate (at end of period) (%) (Note 1)	Rental Revenue (during period) (Thousands of yen) (Note 2)	Ratio of Rental Revenue (%)
D8	Hotel MyStays Sakaisuji-Honmachi	1	100.0	163,179	3.3	1	100.0	240,538	3.5
D9	Hotel MyStays Yokohama	1	100.0	107,111	2.2	1	100.0	134,323	2.0
D10	Hotel MyStays Nippori	1	100.0	81,080	1.6	1	100.0	83,977	1.2
D11	Hotel MyStays Fukuoka-Tenjin-Minami	1	100.0	95,816	1.9	1	100.0	125,043	1.8
D12	Flexstay Inn Iidabashi	1	100.0	54,096	1.1	1	100.0	59,153	0.9
D13	Hotel MyStays Ueno Inaricho	1	100.0	57,552	1.2	1	100.0	61,488	0.9
D14	Flexstay Inn Shinagawa	1	100.0	52,213	1.0	1	100.0	56,956	0.8
D15	Flexstay Inn Tokiwadai	1	100.0	62,141	1.2	1	100.0	69,464	1.0
D16	Flexstay Inn Sugamo	1	100.0	57,339	1.2	1	100.0	57,405	0.8
D17	Hotel MyStays Otemae	1	100.0	79,292	1.6	1	100.0	121,301	1.8
D18	Flexstay Inn Kiyosumi Shirakawa	1	100.0	36,131	0.7	1	100.0	43,269	0.6
D19	Flexstay Inn Nakanobu P1	1	100.0	23,094	0.5	1	100.0	24,491	0.4
D20	Flexstay Inn Nakanobu P2	1	100.0	11,989	0.2	1	100.0	13,100	0.2
D21	APA Hotel Yokohama Kannai	1	100.0	189,256	3.8	1	100.0	236,234	3.4
D22	Hotel Nets Hakodate	1	100.0	89,046	1.8	1	100.0	124,347	1.8
D23	Flexstay Inn Shirogane	1	100.0	52,591	1.1	1	100.0	57,114	0.8
D24	Hotel MyStays Haneda (Note 4)		_	-	-	1	100.0	204,721	3.0
D25	Hotel MyStays KameidoP1 (Note 4)	ĺ	_		-	1	100.0	182,201	2.7
D26	Hotel MyStays Ueno Iriyaguchi (Note 4)	ĺ	_		-	1	100.0	121,374	1.8
D27	Hotel MyStays KameidoP2 (Note 4)		_	_	_	1	100.0	125,072	1.8
D28	Hotel Vista Shimizu (Note 4)					1	100.0	81,760	1.2
D29	(Note 5)	_	_	_	_	1	100.0	36,303	0.5
D30	Flexstay Inn Higashi-Jujo (Note 4)	_	_	_	_	1	100.0	45,317	0.7
D31	Hotel MyStays Utsunomiya (Note 4)					1	100.0	110,292	1.6
D32	Flexstay Inn Kawasaki-Kaizuka (Note 4)					1	100.0	35,764	0.5
D33	Comfort Hotel Toyama (Note 4)			_	_	1	100.0	33,030	0.5

			24th Fisc	al Period		25th Fiscal Period				
		(Jai	nuary 1, 2015	to June 30, 20	015)	(July	(July 1, 2015 to December 31, 2015)			
	Name of Property	Number of Tenants (at end of period) (unit)	Occupancy Rate (at end of period) (%) (Note 1)	Rental Revenue (during period) (Thousands of yen) (Note 2)	Ratio of Rental Revenue (%)	Number of Tenants (at end of period) (unit)	Rate (at end of period) (%) (Note 1)	Rental Revenue (during period) (Thousands of yen) (Note 2)	Ratio of Rental Revenue (%)	
D34	Flexstay Inn Kawasaki-Ogawacho (Note 4)	l	ı	l	_	1	100.0	31,266	0.5	
D35	Flexstay Inn Ekoda (Note 5)	_	_	_	_	1	100.0	84,916	1.2	
D36	Super Hotel Tokyo-JR Tachikawa Kitaguchi (Note 5)			_	_	1	100.0	21,704	0.3	
D37	Super Hotel JR Ueno-iriyaguchi (Note 5)	ı	ı	l	_	1	100.0	18,623	0.3	
	Subtotal	23	100.0	2,382,297	47.9	37	100.0	4,096,198	59.7	
	Total	101	96.9	4,974,760	100.0	117	98.2	6,863,775	100.0	

- (Note 1) "Occupancy Rate" is computed by dividing the leased area by leasable area, and is rounded to one decimal place.
- (Note 2) "Rental Revenue (during period)" indicates each property's leasing operation revenues during the fiscal period, and has been rounded down to the nearest thousand yen.
- (Note 3) Undisclosed due to inability to gain approval from the property tenant for document disclosure.
- (Note 4) Since the property was acquired as of July 16, 2015, the calculation period of the rental revenue of the relevant property for the Reporting Period was set for the period commenced on July 16, 2015 and ended on December 31, 2015.
- (Note 5) Since the property was acquired as of August 28, 2015, the calculation period of the rental revenue of the relevant property for the Reporting Period was set for the period commenced on August 28, 2015 and ended on December 31, 2015.

#### 4 Status of Size and Market Value of Trading Assets

No relevant items

#### 5 Status of Other Assets

Trust beneficiary interests in real estate and real estate held in trust are listed together in the "3 Asset Portfolio Including Real Estate" above. As of the end of this reporting period, there are no investments in specified assets that are significant investment targets for INV outside of the above 3.

#### 6 Asset Holdings Outside of Japan or the Region

There are no relevant items outside of Japan or the region.

#### Capital expenditures for properties held by INV

### 1 Schedule for capital expenditures

The schedule for the principal capital expenditures for property maintenance construction, etc. as of the end of the fiscal period for the properties held by INV is as follows.

					Estimated (	Cost (Thousan	ds of yen)
N	ame of Property	Location	Purpose	Scheduled Time of Implementation	Total	Payment for the Fiscal	Advance Payments
D1	Hotel MyStays Kanda	Chiyoda-ku, Tokyo	Renovation work on guest rooms, the front desk, etc.	From January 2016 to June 2016	125,000	_	_
A53	Nishiwaseda Cresent Mansion	Shinjuku-ku, Tokyo	Outer wall repair work	From January 2016 to June 2016	47,000	_	
A62	Lexel Mansion Ueno Matsugaya	Taito-ku, Tokyo	Outer wall repair work	From January 2016 to June 2016	37,000	_	_
B14	Lexington Plaza Nishigotanda	Shinagawa-ku, Tokyo	Electrical equipment repair work	From January 2016 to June 2016	25,000	_	_
B17	Lexington Plaza Hachiman	Sendai-shi, Miyagi	Asphalt renewal work on rooftop parking lots	From January 2016 to June 2016	15,500	_	-

# 2 Capital expenditures for the fiscal period ended December 31, 2014

The principal construction constituting capital expenditures for the real estate assets for the fiscal period ended June 30, 2015 is as follows. Capital expenditures for the fiscal period was 171,320 thousand yen, and together with 24,408 thousand yen of repair cost included in this fiscal period's expenses, construction work totaling 195,729 thousand yen was implemented.

N	ame of Property	Location	Purpose	Time of Implementation	Payment (Thousands of yen)	
A26	Nisshin Palacestage Daitabashi	Suginami-ku, Tokyo	Replacing intercom equipment	From July 2015 to December 2015	5,586	
A32	Suncrest Shakujii-Koen	Nerima-ku, Tokyo	Rooftop waterproofing work	From July 2015 to December 2015	15,912	
A32	Suncrest Shakujii-Koen	Nerima-ku, Tokyo	Replacing emergency power generator installations	From July 2015 to December 2015	8,486	
D6	Hotel Vista Premio Dojima	Osaka-shi, Osaka	Bathroom work	From July 2015 to December 2015	2,950	
D9	Hotel MyStays Yokohama	Yokohama-shi , Kanagawa	Replacing a storage battery for the direct-current power supply system	From July 2015 to December 2015	4,190	
Other	construction	176,709				
			Total		213,834	

### 3 Reserved funds for long-term maintenance plan (repair reserves)

INV has reserved funds, as below, from the cash flow of the relevant fiscal period towards large-scale maintenance repairs in the medium to long term future in accordance with the long-term maintenance plan for each property.

	21st Fiscal	22nd Fiscal	23rd Fiscal	24th Fiscal	25th Fiscal
	Period	Period	Period	Period	Period
Fiscal period	From July 1, 2013 to December 31, 2013	From January 1, 2014 to June 30, 2014	From July 1, 2014 to December 31, 2014	From January 1, 2015 to June 30, 2015	From July 1, 2015 to December 31, 2015
Reserved funds at beginning of	571,543	524,730	579,682	738,365	852,699
period	thousand yen	thousand yen	thousand yen	thousand yen	thousand yen
	165,271	199,177	268,495	283,147	352,490
Amount reserved (Note)	thousand yen	thousand yen	thousand yen	thousand yen	thousand yen
	212,084	144,225	109,812	168,813	222,439
Amount reversed (Note)	thousand yen	thousand yen	thousand yen	thousand yen	thousand yen

	21st Fiscal	22nd Fiscal	23rd Fiscal	24th Fiscal	25th Fiscal
Fiscal period	Period	Period	Period	Period	Period
Amount carried over for next	524,730	579,682	738,365	852,699	982,750
fiscal period	thousand yen				

(Note) The amount reserved for the relevant fiscal period includes the reserves for acquired properties, and the amount reversed includes the reserves for disposed properties.

# **Overview of Liabilities and Expenses**

# 1 Statement of Operating Expenses

(Thousands of yen)

I4	24th Fiscal Period	25th Fiscal Period
Item	Jan. 1, 2015 to Jun. 30, 2015	Jul. 1, 2015 to Dec. 31, 2015
(a) Asset management fees	180,000	180,000
(b) Asset custodian fees	6,342	6,794
(c) Administrative services fees	22,055	25,170
(d) Directors' remuneration	4,800	4,800
(e) Other operating expenses	116,590	99,736
Total	329,789	316,501

# **2** Borrowing Conditions

Borrowing conditions by financial institution at the end of this reporting period are as below.

	Туре		Balance at Start	Balance at End	Average				
		Borrowing	of Reporting	of Reporting	Interest	Repayment	Payment		
	Lender	Date	Period	Period	Rate	Date	Method	Purpose	Notes
			(Thousands of	(Thousands of	(%) (Note				
			yen)	yen)	1)				
	Sumitomo Mitsui Banking		_	360,000					Unsecur
C1	Corporation			300,000			01.4.2		ed/
Short-term	The Bank of Tokyo-Mitsubishi	Jul. 16, 2015			0.330	May 16, 2016	(Note 3) (Note 4)	(Note 2)	with no
Debt	UFJ, Ltd.		_	360,000					guarant
	Mizuho Bank, Ltd.		_	360,000					ee
	Subtotal		_	1,080,000					
	Sumitomo Mitsui Banking								
	Corporation		12,000,000	ı					
	The Bank of Tokyo-Mitsubishi								Secured
Long-term	UFJ, Ltd.		12,000,000	_					/ with
Debt	Mizuho Bank, Ltd.	Jul. 17, 2014	12,000,000		0.930	Jul. 14, 2017	(Note 5)	(Note 2)	no guarant
	Shinsei Bank, Limited.		6,500,000	_					ee
	Citibank Japan Ltd.		6,500,000	_					

					İ	I	I	1 1
Sumitomo Mitsui Trust &		5,000,000	_					
Banking Co., Ltd.								
Resona Bank, Limited		2,100,000	_					
Sumitomo Mitsui Banking		1 257 000						
Corporation		1,357,000						
The Bank of Tokyo-Mitsubishi		1,357,000	_					
UFJ, Ltd.		1,337,000						
Mizuho Bank, Ltd.		1,357,000	_					Secured / with
Shinsei Bank, Limited.	Feb. 6, 2015	650,000	_	0.930	Feb. 6, 2018	(Note 5)	(Note 2)	no guarant
Citibank Japan Ltd.		650,000	_					ee
Sumitomo Mitsui Trust Bank,	Í	470.000						
Limited		470,000						
Resona Bank, Limited.		400,000						
Sumitomo Mitsui Banking			5 002 000					
Corporation			5,992,000					
The Bank of Tokyo-Mitsubishi		_	5,992,000					
UFJ, Ltd.			3,992,000					
Mizuho Bank, Ltd.		_	5,992,000					
Shinsei Bank, Limited.		-	3,330,000					Unsecur ed /
Citibank Japan Ltd	Jul. 16, 2015	_	3,000,000	0.530	Jul. 16, 2018	(Note 4)	(Note 2)	guarant
Sumitomo Mitsui Trust Bank,	·	_	2,670,000					ee
Limited								
Resona Bank, Limited		_	1,335,000					
Mitsubishi UFJ Trust and	Ì		((8,000					
Banking Corporation		_	668,000					
Sumitomo Mitsui Banking		_	5,992,000					
Corporation			3,992,000					* *
The Bank of Tokyo-Mitsubishi		_	5,992,000					Unsecur ed /
UFJ, Ltd.	Jul. 16, 2015		3,772,000	0.630	Jul. 16, 2019	(Note 4)	(Note 2)	with no guarant
Mizuho Bank, Ltd.		_	5,992,000					ee
Shinsei Bank, Limited.		_	3,330,000					

	Total		72,301,000	91,699,000					
	Subtotal		9,960,000	_					
			2,570,000	_	1.900	Mar. 31, 2019			ee
Deot iii ti ust	(Note 6)	2012	1,830,000	_	1.900	Mar. 31, 2020	(11010 3)	(11010-2)	no guarant
Long-term	Mitsubishi UFJ Trust and Banking Corporation	Sep. 28.	2,860,000	_	1.900	Mar. 31, 2019	(Note 5)	(Note 2)	Secured / with
			2,700,000	-	1.900	Mar. 31, 2018			a
	Subtotal	I	62,341,000	90,619,000		Γ	ı	ı	1
	Mizuho Bank, Ltd	Aug. 28, 2015		3,682,000	0.630	Aug. 28, 2019	(Note 4)	(Note 2)	Unsecu ed / with no guaran ee
	Mitsubishi UFJ Trust and Banking Corporation		_	668,000					
	Resona Bank, Limited	Jul. 16, 2015	_	1,335,000	0.730 Jul. 16, 2		0 (Note 4) (Note		ed /
	Sumitomo Mitsui Trust Bank, Limited		_	2,670,000		Jul. 16, 2020			
	Citibank Japan Ltd		_	3,000,000					
	Shinsei Bank, Limited.		_	3,330,000					
	Mizuho Bank, Ltd.		_	5,992,000					Unsecu
	The Bank of Tokyo-Mitsubishi UFJ, Ltd.		_	5,992,000					
	Sumitomo Mitsui Banking Corporation	- 5,992,000							
	Mitsubishi UFJ Trust and Banking Corporation		_	668,000					
	Resona Bank, Limited		_	1,335,000					
	Sumitomo Mitsui Trust Bank, Limited		_	2,670,000					
	Citibank Japan Ltd		_	3,000,000					

<sup>(</sup>Note 1) Average interest rate is the daily weighted average number of the period according to the number of days, and is rounded to three decimal place.
(Note 2) The funds raised through borrowings are mainly used to acquire real estate properties or

trust beneficiary interests and to prepay the borrowings.

- (Note 3) INV repaid the portion of the principal (JPY 321 million) accompanied with the receipt of consumption tax refund on November 30, 2015.
- (Note 4) The balance at the end of the period will be repaid in full of the repayment date
- (Note 5) INV prepaid the balance of all secured borrowing at the end of the period on July 16, 2015.
- (Note 6) Mitsubishi UFJ Trust and Banking Corporation is the trustee of the REIT of which the Investment Corporation is the beneficiary, and has borrowed funds on Sep. 28, 2012 from Prudential Mortgage Asset Holdings 1 Japan Investment Limited Partnership of Prudential Financial Inc. Group. The Investment Corporation received said loan (after deduction of reserves) as grant of trust principal of said REIT from Mitsubishi UFJ Trust and Banking Corporation on the same date.

#### 3 Investment Corporation Bonds

Nothing applicable.

#### 4 Short-Term Investment Corporation Bonds

Nothing applicable.

#### 5 Investment Unit Options

Nothing applicable.

# Buying and Selling, etc. of Real Estate and Asset-Backed Securities, etc. and Infrastructure Assets and Infrastructure Related-Assets

			Acquisition
	Name of Property	Acquisition Date	Acquisition Price (Thousands of yen)
A100	City Court Kitaichijo	Jul. 16, 2015	1,782,000
A101	Lieto Court Mukojima	Jul. 16, 2015	1,683,000
A102	Lieto Court Nishi-Ojima	Jul. 16, 2015	1,634,000
D24	Hotel MyStays Haneda	Jul. 16, 2015	7,801,000
D25	Hotel MyStays Kameido P1	Jul. 16, 2015	5,594,000
D26	Hotel MyStays Ueno Iriyaguchi	Jul. 16, 2015	3,821,000
D27	Hotel MyStays Kameido P2	Jul. 16, 2015	3,742,000
D28	Hotel Vista Shimizu	Jul. 16, 2015	2,198,000
D29	Super Hotel Shinbashi/ Karasumoriguchi	Jul. 16, 2015	1,624,000
D30	Flexstay Inn Higashi-Jujo	Jul. 16, 2015	1,277,000
D31	Hotel MyStays Utsunomiy	Jul. 16, 2015	1,237,000
D32	Flexstay Inn Kawasaki-Kaizuka	Jul. 16, 2015	980,000
D33	Comfort Hotel Toyama	Jul. 16, 2015	979,000
D34	Flexstay Inn Kawasaki-Ogawacho	Jul. 16, 2015	906,000
D35	Flexstay Inn Ekoda	Aug. 28, 2015	5,069,000
D36	Super Hotel Tokyo-JR Tachikawa Kitaguchi	Aug. 28, 2015	1,170,000
D37	Super Hotel JR Ueno-iriyaguchi	Aug. 28, 2015	1,130,000
	Total		42,627,000

(Note) Acquisition price do not include various costs (brokerage commissions, taxes and other public charges) required for acquisition or transfer of the property, and indicate the purchase and sale price of the property as described in the trust beneficiary purchase agreement.

### 2 Buying and Selling, etc. of Other Assets

Assets other than those described above were mostly bank deposits or bank deposits within assets in trust.

### 3 Survey of Prices, etc. of Specified Assets

### Real Estate Transactions

Acquis ition / Dispos al		Name of Property	Specified Assets Type	Transaction Date	Acquisition / or Disposal Price (Thousands of yen)	Real Estate Appraisal Value (Thousands of yen)	Name of Appraiser	Date of Appraisal			
	D24	Hotel MyStays Haneda				7,801,000	7,880,000				
	D25	Hotel MyStays Kameido P1			5,594,000	5,650,000					
	D26	Hotel MyStays Ueno Iriyaguchi			3,821,000	3,860,000					
	D27	Hotel MyStays Kameido P2			3,742,000	3,780,000					
	D28	Hotel Vista Shimizu			2,198,000	2,220,000					
	D29	Super Hotel Shinbashi/ Karasumoriguchi	Jul. 16, 2015 trust beneficiary interests	1,624,000	1,640,000						
	D30	Flexstay Inn Higashi-Jujo		beneficiary	trust beneficiary	1,277,000	1,290,000		M 1 2015		
	D31	Hotel MyStays Utsunomiya				1,237,000	1,237,000	1,250,000	Japan Real Estate Institute	May 1, 2015	
Acquis ition	D32	Flexstay Inn Kawasaki- Kaizuka				beneficiary		980,000	990,000		
	D33	Comfort Hotel Toyama				icsts	979,000	989,000			
	D34	Flexstay Inn Kawasaki- Ogawacho						906,000	915,000		
	A100	City Court Kitaichijo			1,782,000	1,800,000					
	A101	Lieto Court Mukojima			1,683,000	1,700,000					
	A102	Lieto Court Nishi-Ojima			1,634,000	1,650,000					
	D35	Flexstay Inn Ekoda			5,069,000	5,120,000		Aug. 10, 2015			
	D36	Super Hotel Tokyo-JR Tachikawa Kitaguchi		Aug. 28, 2015	1,170,000	1,180,000	Daiwa Real Estate	Jul. 31, 2015			
	D37	Super Hotel JR Ueno-iriyaguchi			1,130,000	1,140,000	Appraisal Co., Ltd.	Jul. 31, 2015			

(Note 1) Acquisition price do not include various costs (brokerage commissions, taxes and other public charges) required for acquisition of the property, and indicate the purchase and sale

price of the property as described in the trust beneficiary purchase agreement.

(Note 2) The real estate appraisal described above is conducted by applying "Real Estate Appraisal Standard Section 3: appraisals concerning prices of real estate subject to securitization."

#### 4 Transactions with Interested Parties

(1) Transactions

Nothing applicable.

(2) Commissions Paid

Nothing applicable.

#### 5 Transactions between the Asset Manager in Other Businesses of the Asset Manager

As the Asset Manager (Consonant Investment Management Co., Ltd.) does not engage in any other business, such as the first financial instruments business and the second financial instruments business, the building lots and buildings transaction business, or the designated real estate joint business, there are no applicable transactions.

#### **Financial Condition**

#### 1 Assets, Liabilities, Principal, and Profit and Loss

Please refer to "II. Balance Sheet," "III. Statement of Income," "IV. Statement of Unitholders' Equity," "V. Notes" and "VI. Statement of Cash Distribution".

#### 2 Changes in the Calculation Method of Depreciation Expenses

Nothing applicable.

### 3 Changes in the Evaluation Method of Real Estate, etc. and Infrastructure Assets, etc.

Nothing applicable.

### 4 Beneficiary Certificates of Investment Trusts, etc. Set Up by the Company

Nothing applicable.

#### Other

# 1 Notice

# (1) General Meeting of Unitholders

INV's General Meeting of Unitholders was held on December 18, 2015. The summary of the matters approved at the General Meeting of Unitholders are as follows.

	Agenda	Summary
Proposal No. 1	Partial Amendment to Articles of Incorporation	1. With the consent of the asset management company, the asset management fees for the period from January 2013 to December 2015 have been reduced. INV has further obtained the consent of the asset management company to reduce the amount of asset management fees for the period from January 2016 to December 2016 to the amount which is lower than the amount applicable if such reduction were not made, but which is higher than the amount applied in 2015, so that the amount of asset management fees become appropriate, considering the expansion of INV's asset scale, profit level and other factors resulting from its internal and external growth. Accordingly, INV amended the standards concerning the amount and payment for the asset management fees for the period from January 2016 to December 2016. Such amendment has taken effect as of January 1, 2016.  2. INV deleted the eligibility requirements for the application of being applied for special taxation treatments on INV, which is no longer required for INV, under the amendment to the Ordinance for Enforcement of the Act on Special Measures Concerning Taxation (Ordinance of the Ministry of Finance No. 15 of 1957, as amended). Furthermore, in line with the amendment to the Ordinance on Accounting at Investment Corporations (Cabinet Office Ordinance No. 47 of 2006, as amended) and the Act on Special

		Measures Concerning Taxation (Act No. 26 of 1957, as amended), etc., in relation to the issue of potential taxation due to discrepancies between taxation and accounting for INV, the relevant provisions have been amended to allow for the distribution of cash in excess of earnings to avoid being subject to taxation such as corporate tax, etc. on INV. In addition, necessary additions or deletions of provisions, revision and clarification of expressions, and other changes in the wording of INV's Articles of Incorporation are made.
Proposal No. 2	Appointment of One (1) Executive Director	Naoki Fukuda was appointed.
Proposal No. 3	Appointment of One (1) Substitute Executive Director	Christopher Reed was appointed.
Proposal No. 4	Appointment of Two (2) Supervisory Directors	Takashi Takahashi and Hiroyuki Fujimoto were appointed.

### (2) Board of Directors of Investment Corporation

There are no matters regarding execution and amendment of the principal agreement approved by INV's Board of Directors in the Reporting Period.

### 2 Disclosure of companies owing real estate overseas

Nothing applicable.

### 3 Disclosure of real estate owned by companies owing real estate overseas

Nothing applicable.

#### 4 Risk Factors

An investment in our units involves significant risks. The principal risks with respect to investment in Invincible Investment Corporation are as follows.

#### **Property and Business Risks**

- Any adverse conditions in the Japanese economy could adversely affect our properties.
- We may not be able to acquire properties to execute our growth and investment strategy in a manner that is accretive to earnings.
- Our reliance on Fortress Group could have a material adverse effect on our business.
- Because of our repositioning of our portfolio in 2014 to include hotels, which include lease terms that contain a variable rent structure, our results of operations will be inherently more volatile and not comparable to previous fiscal periods, and we may not be able to effectively manage our hotel portfolio due to our limited operating history in the hotel business, especially with respect to full service hotels, resort hotels and other non-limited service hotels that we may decide to acquire in greater numbers in the future.
- Increases in prevailing market interest rates, particularly following the Bank of Japan's announcement of a major new policy for monetary easing, would increase our interest expense and may result in a decline in the market price of our units.
- The high geographic concentration of our real estate portfolio in the greater Tokyo area and other major cities could have a material adverse effect on our business.
- Competition for tenants and hotel guests may adversely affect our ability to retain our current tenants and find new tenants, and to maintain occupancy rates and revenue.
- Our hotels are subject to the operating risks common to the hospitality industry, which have a direct effect on the variable rent component of our portfolio's revenue.
- The cyclical and seasonal nature of the hospitality industry may cause fluctuations in our
  operating performance, which could have a material adverse effect on us and our variable
  rent revenues.
- We may incur unexpected expenses, expenditure or other losses for repair or maintenance of our properties, and our hotels require periodic capital reinvestment for renovation.
- The majority of our hotels are leased to MyStays Hotel Management, which is owned by Fortress Group-managed funds, and subject to the risk of default under its hotel lease agreements.
- Our focus on residential properties could have a material adverse effect on our business.
- We may lose rental revenues in the event of defaults by end-tenants under their lease agreements for properties other than hotels.
- Master leases may give rise to certain risks.
- We may suffer large losses if any of our properties incur damage from a natural or man-made disaster or acts of violence.
- We may be strictly liable for an unforeseen loss, damage or injury suffered by a third party at our properties.
- Because most of our operating expenses are largely fixed, we may suffer adverse consequences if our rental revenues decline.

- We may not be able to promptly acquire suitable properties or sell those in our portfolio on acceptable terms in response to changing economic, financial or investment conditions.
- Defects relating to our properties may adversely affect our financial condition and results of operations.
- We rely on expert appraisals and engineering, environmental and seismic reports, which are subject to significant uncertainties.
- The environmental assessments of our properties made prior to our ownership may not have uncovered all environmental liabilities, and Japanese laws subject property owners to strict environmental liabilities.
- Decreases in tenant leasehold and/or security deposits would increase our funding costs.
- Any inability to obtain financing for future acquisitions, or any restrictions on our activities under our financing arrangements, could adversely affect us.
- A high LTV ratio may increase our exposure to changes in interest rates and have a material adverse effect on our results of operations.
- We may suffer impairment losses relating to our properties and may also suffer adverse tax effects upon recognizing impairments.
- The performance of Fortress Group is not an indicator or guarantee of our future results.
- Our financial statements are prepared in accordance with Japanese GAAP, which differs in certain material respects from IFRS, U.S. GAAP and generally accepted accounting principles and financial reporting standards in other jurisdictions.
- We rely on industry and market data that are subject to significant uncertainties.

#### **Management and Governance Risks**

- Our success depends on the performances of service providers to which we are required to assign various key functions.
- There are potential conflicts of interest between us and certain Fortress Group affiliates or Fortress Group-related companies including the Asset Manager, MyStays Hotel Management and Naqua Hotels & Resorts Management
- We depend on the efforts of our executive director and key personnel of the Asset Manager.
- Unitholders have limited control over our policies.
- The Japanese regulatory authorities have tightened regulatory supervision of J-REITs and their asset managers and their corporate governance.
- If unitholders do not exercise their voting rights, we may count their votes in favor of proposals at a general meeting of unitholders.

#### **Taxation Risks**

- Our failure to satisfy a complex series of requirements pursuant to Japanese tax regulations would disqualify us from certain taxation benefits and significantly reduce our distributions to our unitholders.
- If the Japanese tax authorities disagree with the interpretations we used for prior periods, we may be forced to pay additional taxes for those periods.

- We may not be able to benefit from reductions in certain real estate taxes enjoyed by qualified J-REITs.
- Changes in Japanese tax laws may significantly increase our tax burden.
- We expect to be treated as a "passive foreign investment company" for U.S. federal income tax purposes.
- Unitholders may be subject to U.S. Foreign Account Tax Compliance Act (FATCA) withholding tax after 2016.

#### Legal and Regulatory Risks

- Our ownership rights in some of our properties may be declared invalid or limited.
- We may lose our rights in a property we own if the purchase of the property is recharacterized as a secured financing.
- Acquisition of properties for which third parties hold leasehold interests in the land and own the buildings may subject us to various risks.
- Our leasehold interests may be terminated or may not be asserted against a third party in some cases, or our leases with our tenants could be modified.
- We currently hold several properties in the form of compartmentalized ownership interests (*kubun shoyu-ken*) and our rights relating to such properties may be affected by the intentions of other owners
- We may acquire properties in the form of co-ownership (*kyoyu*) and our rights relating to such properties may be affected by the intentions of other owners.
- Tax increases or adverse changes in applicable laws may affect our potential liabilities relating to our properties and operations.
- Compliance with energy conservation regulations in Japan may adversely affect our financial results.
- Our costs of complying with regulations applicable to our properties could adversely affect our results of operations.
- We own a substantial portion of our properties through trust beneficiary interests and may suffer losses as a trust beneficiary.
- The Alternative Investment Fund Managers Directive may negatively affect our ability to market our units in the EEA and increase our compliance costs associated with the marketing of our units in the EEA.
- Our units may be deemed to constitute "plan assets" for ERISA purposes, which may lead to the rescission of certain transactions, tax or fiduciary liability and our being held in violation of ERISA requirements.

#### 5 Other

Unless there are specific statements to the contrary, monetary figures are rounded down to the nearest yen and percentages are rounded off for unspecified values.

# II. Balance Sheet

		Fiscal Period ended June 30, 2015 (reference) (as of June 30, 2015)	(Unit: thousands of yen) Fiscal Period ended December 31, 2015 (as of December 31, 2015)
Assets		(45 67 64116 5 6, 2015)	(45 57 2500111007 21, 2510)
Current assets			
Cash and deposits	<b>%</b> 1	2,691,921	7,885,398
Cash and deposits in trust	<b>%</b> 1	4,822,622	5,933,582
Accrued revenue		190	124
Accounts receivables		637,813	1,069,352
Prepaid expenses		260,394	241,931
Consumption tax receivable		316,413	928,025
Others		0	35
Allowance for doubtful accounts		(2,436)	(2,494)
Total current assets	_	8,726,919	16,055,955
Non-current assets	_		
Property, plant and equipment			
Buildings	<b>%</b> 1	85,914	85,914
Accumulated depreciation		(8,866)	(9,407)
Buildings, net	_	77,048	76,507
Equipment	<b>*</b> 1	38,862	38,862
Accumulated depreciation		(19,774)	(20,593)
Equipment, net	_	19,117	18,268
Building improvements	<b>*</b> 1	2,779	2,779
Accumulated depreciation		(1,270)	(1,335)
Building improvements, net	_	1,509	1,443
Land	<b>*</b> 1	711,834	711,834
Buildings in trust	<b>%</b> 1	49,657,804	65,882,282
Accumulated depreciation		(3,726,114)	(4,510,729)
Buildings in trust, net	_	45,931,690	61,371,553
Equipment in trust	<b>*</b> 1	12,748,349	15,364,500
Accumulated depreciation		(2,551,810)	(3,006,062)
Equipment in trust, net	_	10,196,539	12,358,438
Building improvements in trust	<b>*</b> 1	323,594	327,632
Accumulated depreciation		(128,347)	(138,040)
Building improvements in trust, net	_	195,246	189,591
Tools, furniture and fixtures in trust	<b>*</b> 1	302,397	401,404
Accumulated depreciation		(124,376)	(150,073)
Tools, furniture and fixtures in trust,	net	178,020	251,331
Land in trust	<b>*</b> 1	69,963,823	88,435,785
Total property, plant and equipment	_	127,274,829	163,414,753
Intangible assets	_		
Land leasehold rights in trust		-	5,836,789
Others	_	45	15
Total intangible assets	_	45	5,836,804
Total investment and other assets	_		

(Unit: thou	sands of	yen)
-------------	----------	------

		(Onit. thousands of yell)
	Fiscal Period ended June 30, 2015 (reference) (as of June 30, 2015)	Fiscal Period ended December 31, 2015 (as of December 31, 2015)
Guarantee deposits	10,035	39,518
Long-term prepaid expenses	251,697	533,409
Others	36,218	38,429
Total investments and other assets	297,951	611,357
Total non-current assets	127,572,826	169,862,915
Total assets	136,299,746	185,918,871

Fiscal Period ended June 30, 2015 (reference) (as of June 30, 2015) (reference) (as of December 31, 2015) (as of Decemb				(Unit: thousands of yen)
Current liabilities           Accounts payable         168,742         136,766           Short-term debts         -         1,080,000           Current portion of long-term debts in trust         #1         62,341,000         -           Current portion of long-term debts in trust         #1         9,960,000         -           Accrued liabilities         43,752         47,597           Accrued expenses         174,711         134,010           Accrued income taxes         542         564           Advances received         420,660         473,164           Deposits received         10,108         23,043           Total current liabilities         73,119,517         1,895,146           Non-current liabilities         -         90,619,000           Tenant leasehold and security deposits in trust         1,420,014         1,617,867           Tenant leasehold and security deposits         2,8,663         28,663           Total non-current liabilities         1,448,677         92,265,530           Total liabilities         74,568,195         94,160,677           Net assets           Unitholders' equity         53,096,413         82,465,438           Surplus         6,264,432         6,264,432     <			June 30, 2015 (reference)	December 31, 2015
Accounts payable         168,742         136,766           Short-term debts         -         1,080,000           Current portion of long-term debts         ***         62,341,000         -           Current portion of long-term debts in trust         ***         9,960,000         -           Accrued labilities         43,752         47,597           Accrued expenses         174,711         134,010           Accrued income taxes         542         564           Advances received         420,660         473,164           Deposits received         10,108         23,043           Total current liabilities         73,119,517         1,895,146           Non-current leasehold and security deposits in trust         1,420,014         1,617,867           Tenant leasehold and security deposits in trust         1,420,014         1,617,867           Tenant leasehold and security deposits         28,663         28,663           Total inon-current liabilities         1,448,677         92,265,530           Total liabilities         74,568,195         94,160,677           Net assets         Unitholders' equity         53,096,413         82,465,438           Surplus         6,264,432         6,244,232         6,244,232           Unappr	Liabilities			
Short-term debts         -         1,080,000           Current portion of long-term debts         ***         62,341,000         -           Current portion of long-term debts in trust         ***         9,960,000         -           Accrued liabilities         43,752         47,597           Accrued expenses         174,711         134,010           Accrued income taxes         542         564           Advances received         420,660         473,164           Deposits received         10,108         23,043           Total current liabilities         73,119,517         1,895,146           Non-current liabilities         -         90,619,000           Tenant leasehold and security deposits in trust         1,420,014         1,617,867           Tenant leasehold and security deposits         28,663         28,663           Total inon-current liabilities         1,448,677         92,265,530           Total surplus         53,096,413         82,465,438           Surplus         Capital surplus         6,264,432         6,264,432           Capital surplus         6,264,432         6,264,432         6,264,432           Unappropriated retained earnings/loss         2,370,704         3,028,323           Total unitholders' eq	Current liabilities			
Current portion of long-term debts         #1         62,341,000         -           Current portion of long-term debts in trust         #1         9,960,000         -           Accrued liabilities         43,752         47,597           Accrued expenses         174,711         134,010           Accrued income taxes         542         564           Advances received         420,660         473,164           Deposits received         10,108         23,043           Total current liabilities         73,119,517         1,895,146           Non-current liabilities         -         90,619,000           Tenant leasehold and security deposits in trust         1,420,014         1,617,867           Tenant leasehold and security deposits in trust         28,663         28,663           Total non-current liabilities         74,568,195         94,160,677           Net assets         Unitholders' equity         53,096,413         82,465,438           Unitholders' equity         53,096,413         82,465,438           Unappropriated retained earnings/loss         2,370,704         3,028,323           Total surplus         6,264,432         6,264,432           Unappropriated retained earnings/loss         2,370,704         3,028,323 <td< td=""><td>Accounts payable</td><td></td><td>168,742</td><td>136,766</td></td<>	Accounts payable		168,742	136,766
Current portion of long-term debts in trust         #1         9,960,000         -           Accrued liabilities         43,752         47,597           Accrued expenses         174,711         134,010           Accrued income taxes         542         564           Advances received         420,660         473,164           Deposits received         10,108         23,043           Total current liabilities         73,119,517         1,895,146           Non-current liabilities         -         90,619,000           Tenant leasehold and security deposits in trust         1,420,014         1,617,867           Tenant leasehold and security deposits in trust         1,448,677         92,265,530           Total non-current liabilities         74,568,195         94,160,677           Net assets         Unitholders' equity         53,096,413         82,465,438           Unitholders' equity         53,096,413         82,465,438           Surplus         6,264,432         6,264,432           Unappropriated retained earnings/loss         2,370,704         3,028,323           Total surplus         8,635,136         9,292,755           Total unitholders' equity         61,731,550         91,758,194           Total net assets         41,731,5	Short-term debts		_	1,080,000
Accrued liabilities         43,752         47,597           Accrued expenses         174,711         134,010           Accrued income taxes         542         564           Advances received         420,660         473,164           Deposits received         10,108         23,043           Total current liabilities         73,119,517         1,895,146           Non-current liabilities         -         90,619,000           Tenant leasehold and security deposits in trust         1,420,014         1,617,867           Tenant leasehold and security deposits         28,663         28,663           Total non-current liabilities         1,448,677         92,265,530           Total liabilities         74,568,195         94,160,677           Net assets         Unitholders' equity         53,096,413         82,465,438           Surplus         Capital surplus         6,264,432         6,264,332           Unappropriated retained earnings/loss         2,370,704         3,028,323           Total surplus         8,635,136         9,292,755           Total unitholders' equity         61,731,550         91,758,194           Total net assets         42         61,731,550         91,758,194	Current portion of long-term debts	<b>%</b> 1	62,341,000	-
Accrued expenses       174,711       134,010         Accrued income taxes       542       564         Advances received       420,660       473,164         Deposits received       10,108       23,043         Total current liabilities       73,119,517       1,895,146         Non-current liabilities       -       90,619,000         Tenant leasehold and security deposits in trust       1,420,014       1,617,867         Tenant leasehold and security deposits       28,663       28,663         Total non-current liabilities       1,448,677       92,265,530         Total liabilities       74,568,195       94,160,677         Net assets         Unitholders' equity       53,096,413       82,465,438         Surplus       6,264,432       6,264,332         Unappropriated retained earnings/loss       2,370,704       3,028,323         Total surplus       8,635,136       9,292,755         Total unitholders' equity       61,731,550       91,758,194         Total net assets       *2       61,731,550       91,758,194	Current portion of long-term debts in trust	<b>%</b> 1	9,960,000	-
Accrued income taxes         542         564           Advances received         420,660         473,164           Deposits received         10,108         23,043           Total current liabilities         73,119,517         1,895,146           Non-current liabilities         -         90,619,000           Tenant leasehold and security deposits in trust         1,420,014         1,617,867           Tenant leasehold and security deposits         28,663         28,663           Total non-current liabilities         1,448,677         92,265,530           Total liabilities         74,568,195         94,160,677           Net assets         Unitholders' equity         53,096,413         82,465,438           Surplus         Capital surplus         6,264,432         6,264,432           Unappropriated retained earnings/loss         2,370,704         3,028,323           Total surplus         8,635,136         9,292,755           Total unitholders' equity         61,731,550         91,758,194           Total net assets         42         61,731,550         91,758,194	Accrued liabilities		43,752	47,597
Advances received         420,660         473,164           Deposits received         10,108         23,043           Total current liabilities         73,119,517         1,895,146           Non-current liabilities         -         90,619,000           Tenant leasehold and security deposits in trust         1,420,014         1,617,867           Tenant leasehold and security deposits         28,663         28,663           Total non-current liabilities         1,448,677         92,265,530           Total liabilities         74,568,195         94,160,677           Net assets         Unitholders' equity         Surplus         42,664,432         6,264,432           Capital surplus         6,264,432         6,264,432         6,264,432           Unappropriated retained earnings/loss         2,370,704         3,028,323           Total surplus         8,635,136         9,292,755           Total unitholders' equity         61,731,550         91,758,194           Total net assets         *2         61,731,550         91,758,194	Accrued expenses		174,711	134,010
Deposits received         10,108         23,043           Total current liabilities         73,119,517         1,895,146           Non-current liabilities         -         90,619,000           Tenant leasehold and security deposits in trust         1,420,014         1,617,867           Tenant leasehold and security deposits         28,663         28,663           Total non-current liabilities         1,448,677         92,265,530           Total liabilities         74,568,195         94,160,677           Net assets         Unitholders' equity         53,096,413         82,465,438           Surplus         Capital surplus         6,264,432         6,264,432           Unappropriated retained earnings/loss         2,370,704         3,028,323           Total surplus         8,635,136         9,292,755           Total unitholders' equity         61,731,550         91,758,194           Total net assets         *2         61,731,550         91,758,194	Accrued income taxes		542	564
Total current liabilities         73,119,517         1,895,146           Non-current liabilities         -         90,619,000           Long-term debts         -         90,619,000           Tenant leasehold and security deposits in trust         1,420,014         1,617,867           Tenant leasehold and security deposits         28,663         28,663           Total non-current liabilities         1,448,677         92,265,530           Total liabilities         74,568,195         94,160,677           Net assets           Unitholders' equity         Unitholders' capital         53,096,413         82,465,438           Surplus         6,264,432         6,264,432           Capital surplus         6,264,432         6,264,432           Unappropriated retained earnings/loss         2,370,704         3,028,323           Total surplus         8,635,136         9,292,755           Total unitholders' equity         61,731,550         91,758,194           Total net assets         *2         61,731,550         91,758,194	Advances received		420,660	473,164
Non-current liabilities           Long-term debts         -         90,619,000           Tenant leasehold and security deposits in trust         1,420,014         1,617,867           Tenant leasehold and security deposits         28,663         28,663           Total non-current liabilities         1,448,677         92,265,530           Total liabilities         74,568,195         94,160,677           Net assets         Unitholders' equity         53,096,413         82,465,438           Surplus         Capital surplus         6,264,432         6,264,432           Unappropriated retained earnings/loss         2,370,704         3,028,323           Total surplus         8,635,136         9,292,755           Total unitholders' equity         61,731,550         91,758,194           Total net assets         *2         61,731,550         91,758,194	Deposits received		10,108	23,043
Long-term debts       -       90,619,000         Tenant leasehold and security deposits in trust       1,420,014       1,617,867         Tenant leasehold and security deposits       28,663       28,663         Total non-current liabilities       1,448,677       92,265,530         Total liabilities       74,568,195       94,160,677         Net assets         Unitholders' equity       Unitholders' capital       53,096,413       82,465,438         Surplus       6,264,432       6,264,432         Unappropriated retained earnings/loss       2,370,704       3,028,323         Total surplus       8,635,136       9,292,755         Total unitholders' equity       61,731,550       91,758,194         Total net assets       *2       61,731,550       91,758,194	Total current liabilities	_	73,119,517	1,895,146
Tenant leasehold and security deposits in trust       1,420,014       1,617,867         Tenant leasehold and security deposits       28,663       28,663         Total non-current liabilities       1,448,677       92,265,530         Total liabilities       74,568,195       94,160,677         Net assets       Unitholders' equity         Unitholders' capital       53,096,413       82,465,438         Surplus       Capital surplus       6,264,432       6,264,432         Unappropriated retained earnings/loss       2,370,704       3,028,323         Total surplus       8,635,136       9,292,755         Total unitholders' equity       61,731,550       91,758,194         Total net assets       *2       61,731,550       91,758,194	Non-current liabilities			
Tenant leasehold and security deposits       28,663       28,663         Total non-current liabilities       1,448,677       92,265,530         Total liabilities       74,568,195       94,160,677         Net assets         Unitholders' equity       53,096,413       82,465,438         Surplus       53,096,413       82,465,438         Surplus       6,264,432       6,264,432         Unappropriated retained earnings/loss       2,370,704       3,028,323         Total surplus       8,635,136       9,292,755         Total unitholders' equity       61,731,550       91,758,194         Total net assets       *2       61,731,550       91,758,194	Long-term debts		-	90,619,000
Total non-current liabilities       1,448,677       92,265,530         Total liabilities       74,568,195       94,160,677         Net assets         Unitholders' equity       53,096,413       82,465,438         Surplus       53,096,413       82,465,438         Capital surplus       6,264,432       6,264,432         Unappropriated retained earnings/loss       2,370,704       3,028,323         Total surplus       8,635,136       9,292,755         Total unitholders' equity       61,731,550       91,758,194         Total net assets       **2       61,731,550       91,758,194	Tenant leasehold and security deposits in tru	ıst	1,420,014	1,617,867
Total liabilities       74,568,195       94,160,677         Net assets       Unitholders' equity         Unitholders' capital       53,096,413       82,465,438         Surplus       Capital surplus       6,264,432       6,264,432         Unappropriated retained earnings/loss       2,370,704       3,028,323         Total surplus       8,635,136       9,292,755         Total unitholders' equity       61,731,550       91,758,194         Total net assets       *2       61,731,550       91,758,194	Tenant leasehold and security deposits		28,663	28,663
Net assets         Unitholders' equity       53,096,413       82,465,438         Surplus       6,264,432       6,264,432         Capital surplus       6,264,432       3,028,323         Unappropriated retained earnings/loss       2,370,704       3,028,323         Total surplus       8,635,136       9,292,755         Total unitholders' equity       61,731,550       91,758,194         Total net assets       **2       61,731,550       91,758,194	Total non-current liabilities	_	1,448,677	92,265,530
Unitholders' equity       53,096,413       82,465,438         Surplus       6,264,432       6,264,432         Unappropriated retained earnings/loss       2,370,704       3,028,323         Total surplus       8,635,136       9,292,755         Total unitholders' equity       61,731,550       91,758,194         Total net assets       *2       61,731,550       91,758,194	Total liabilities	_	74,568,195	94,160,677
Unitholders' capital       53,096,413       82,465,438         Surplus       6,264,432       6,264,432         Unappropriated retained earnings/loss       2,370,704       3,028,323         Total surplus       8,635,136       9,292,755         Total unitholders' equity       61,731,550       91,758,194         Total net assets       *2       61,731,550       91,758,194	Net assets			
Surplus         Capital surplus       6,264,432       6,264,432         Unappropriated retained earnings/loss       2,370,704       3,028,323         Total surplus       8,635,136       9,292,755         Total unitholders' equity       61,731,550       91,758,194         Total net assets       *2       61,731,550       91,758,194	Unitholders' equity			
Capital surplus       6,264,432       6,264,432         Unappropriated retained earnings/loss       2,370,704       3,028,323         Total surplus       8,635,136       9,292,755         Total unitholders' equity       61,731,550       91,758,194         Total net assets       **2       61,731,550       91,758,194	Unitholders' capital		53,096,413	82,465,438
Unappropriated retained earnings/loss       2,370,704       3,028,323         Total surplus       8,635,136       9,292,755         Total unitholders' equity       61,731,550       91,758,194         Total net assets       **2       61,731,550       91,758,194	Surplus			
Total surplus         8,635,136         9,292,755           Total unitholders' equity         61,731,550         91,758,194           Total net assets         **2         61,731,550         91,758,194	Capital surplus		6,264,432	6,264,432
Total unitholders' equity         61,731,550         91,758,194           Total net assets         *2         61,731,550         91,758,194	Unappropriated retained earnings/loss		2,370,704	3,028,323
Total net assets	Total surplus	_	8,635,136	9,292,755
<del></del>	Total unitholders' equity		61,731,550	91,758,194
Total liabilities and net assets 136,299,746 185,918,871	Total net assets	<b>*</b> 2	61,731,550	91,758,194
	Total liabilities and net assets		136,299,746	185,918,871

# III. Statement of Income

		(Unit: thousands of yen)
	Fiscal Period ended June 30, 2015 (reference) (from January 1, 2015 to June 30, 2015)	Fiscal Period ended December 31, 2015 (from July 1, 2015 to December 31, 2015)
Operating revenues		
Rental revenues **	4,974,760	6,863,775
Total operating revenues	4,974,760	6,863,775
Operating expenses		
Property related expenses	1,834,039	2,178,165
Asset management fees	180,000	180,000
Directors' remuneration	4,800	4,800
Asset custodian fees	6,342	6,794
Administrative service fees	22,055	25,170
Provision of allowance for doubtful accounts	467	58
Other operating expenses	116,123	99,677
Total operating expenses	2,163,828	2,494,667
Operating income	2,810,931	4,369,108
Non-operating revenues		
Interest revenues	1,242	814
Interest on refund	3,098	936
Miscellaneous income	307	454
Total non-operating revenues	4,648	2,205
Non-operating expenses		
Interest expenses	379,341	296,892
Finance related costs	140,328	982,261
Investment unit issuance expenses	-	138,866
Total non-operating expenses	519,670	1,418,020
Ordinary income	2,295,909	2,953,293
Net income before taxes	2,295,909	2,953,293
Corporate tax, etc.	605	605
Total corporate tax, etc.	605	605
Net income	2,295,304	2,952,688
Retained earnings at the beginning of the period	75,399	75,634
Unappropriated retained earnings/Loss at the end of period	the 2,370,704	3,028,323

# IV. Statement of Unitholders' Equity

Fiscal Period ended June 30, 2015 (reference) (from Janualy 1, 2015 to June 30, 2015)

(Unit: thousands of yen)

Unitholders' Equity						ousunus or yen,
		Surplus				
Unitholders' Ca	Unitholders' Capital	Capital Surplus	Unappropriated Retained Earnings/Loss	Total Surplus	Total Unitholders' Equity	Total Net Assets
Balance at the beginning of the period	53,096,413	6,264,432	2,031,546	8,295,978	61,392,392	61,392,392
Change during the period						
Distributions from surplus			(1,956,146)	(1,956,146)	(1,956,146)	(1,956,146)
Net income			2,295,304	2,295,304	2,295,304	2,295,304
Total change during the period	-	-	339,157	339,157	339,157	339,157
Balance at the end of the period	53,096,413	6,264,432	2,370,704	8,635,136	61,731,550	61,731,550

Fiscal Period ended December 31, 2015 (from July 1, 2015 to December 31, 2015)

(Unit: thousands of yen)

	Unitholders' Equity					lousanus or yen)
			Surplus			T . 1N . A
	Unitholders' Capital	Capital Surplus	Unappropriated Retained Earnings/Loss	Total Surplus	Total Unitholders' Equity	Total Net Assets
Balance at the beginning of the period	53,096,413	6,264,432	2,370,704	8,635,136	61,731,550	61,731,550
Change during the period						
Issuance of new investment units	29,369,025				29,369,025	29,369,025
Distributions from surplus			(2,295,069)	(2,295,069)	(2,295,069)	(2,295,069)
Net income			2,952,688	2,952,688	2,952,688	2,952,688
Total change during the period	29,369,025		657,618	657,618	30,026,643	30,026,643
Balance at the end of the period	82,465,438	6,264,432	3,028,323	9,292,755	91,758,194	91,758,194

# V. Notes

[Notes Concerning Significant Accounting Policies]

	F' 1D ' 1 1 1	E. 1D ; 1 1 1	
By Period	Fiscal Period ended	Fiscal Period ended	
, ,	June 30, 2015 (reference)	December 31, 2015	
Item	(from Janualy 1, 2015 to	(from July 1, 2015 to	
1.36.4.1.6.1	June 30, 2015)	December 31, 2015)	
1. Method of depreciation	(a)Property, plant and equipment	(a)Property, plant and equipment	
of non-current assets	The straight-line method is used.	The straight-line method is used.	
	The useful lives of major property, plant	The useful lives of major property, plant	
	and equipment are as follows.	and equipment are as follows.	
	Buildings 77 years	Buildings 77 years	
	Equipment 8-24 years	Equipment 8-24 years	
	Building improvements 7-18 years	Building improvements 7-18 years	
	Buildings in trust 2-66 years	Buildings in trust 2-67 years	
	Equipment in trust 2-32 years	Equipment in trust 2-32 years	
	Building improvements in trust 4-55 years	Building improvements in trust 4-55 years	
	Tools, furniture and fixtures in trust 2-15 years	Tools, furniture and fixtures in trust 2-15 years	
	(b)Intangible assets	(b)Intangible assets	
	The straight-line method is used.	The straight-line method is used.	
	(c)Long-term prepaid expenses	(c)Long-term prepaid expenses	
	The straight-line method is used.	The straight-line method is used.	
2. Method of calculating	Allowance for doubtful accounts	Allowance for doubtful accounts	
allowances	To reserve for losses on doubtful accounts,	To reserve for losses on doubtful accounts,	
	allowances are provided for normal	allowances are provided for normal	
	receivables using a rate determined based on	receivables using a rate determined based on	
	past bad debt experiences, and specific	past bad debt experiences, and specific	
	allowances are provided for accounts with a	allowances are provided for accounts with a	
	possibility of default based on the estimated	possibility of default based on the estimated	
	amounts considered to be uncollectible by	amounts considered to be uncollectible by	
	considering the collectability of accounts on	considering the collectability of accounts on	
	an individual basis.	an individual basis.	
3. Revenue and expense	Accounting treatment of property taxes and	Accounting treatment of property taxes and	
recognition	other taxes	other taxes	
_	With respect to property taxes, city planning	With respect to property taxes, city planning	
	taxes and depreciable asset taxes, of the tax	taxes and depreciable asset taxes, of the tax	
	amount assessed and determined, the amount	amount assessed and determined, the amount	
	corresponding to the relevant fiscal period is	corresponding to the relevant fiscal period is	
	accounted for as property related expenses.	accounted for as property related expenses.	
	Of the amounts paid to the seller for	Of the amounts paid to the seller for	
	acquisitions of real estate, the amount	acquisitions of real estate, the amount	
	equivalent to property taxes is capitalized as	equivalent to property taxes is capitalized as	
	part of the acquisition cost of the real estate or	part of the acquisition cost of the real estate or	
	trust beneficiary interests in real estate instead	trust beneficiary interests in real estate instead	
	of being charged as expense. The amount	of being charged as expense. The amount	
	equivalent to property taxes that was included	equivalent to property taxes that was included	
	as part of the acquisition of real estate during	as part of the acquisition of real estate during	
	this fiscal period is JPY 42,497 thousand.	this fiscal period is JPY 59,232 thousand.	
	r		

Des Deside d	Fiscal Period ended	Fiscal Period ended		
By Period	June 30, 2015 (reference)	December 31, 2015		
Item	(from Janualy 1, 2015 to	(from July 1, 2015 to		
Item	June 30, 2015)	December 31, 2015)		
4. Other significant matters	(1)Accounting treatment of trust beneficiary	(1)Accounting treatment of trust beneficiary		
which constitute the basis	interests in real estate	interests in real estate		
for preparation of	As to trust beneficiary interests in real	As to trust beneficiary interests in real		
financial statements	estate, all accounts of assets and liabilities	estate, all accounts of assets and liabilities		
	within assets in trust, as well as all income	within assets in trust, as well as all income		
	generated and expenses incurred from assets in	generated and expenses incurred from assets in		
	trust, are recorded in the relevant balance	trust, are recorded in the relevant balance		
	sheets and income statement accounts.	sheets and income statement accounts. Of		
	Of such items, the following significant	such items, the following significant trust		
	trust assets and liabilities are shown separately	assets and liabilities are shown separately on		
	on the balance sheet.	the balance sheet.		
	(a) Cash and deposits in trust	(a)Cash and deposits in trust		
	(b)Buildings in trust	(b)Buildings in trust		
	Equipment in trust	Equipment in trust		
	Building improvements in trust	Building improvements in trust		
	Tools, furniture and fixtures in trust	Tools, furniture and fixtures in trust		
	Land in trust	Land in trust		
	(c)Tenant leasehold and security deposits in	` '		
	trust	(d)Tenant leasehold and security deposits in		
	(d)Current portion of long-term debts in trust	trust		
	Long-term debts in trust	(e)Current portion of long-term debts in trust		
	(2)Accounting treatment of deferred charges	(2)Accounting treatment of deferred charges		
	Investment unit issuance expenses	Investment unit issuance expenses		
	The full amount is recorded as expense at	The full amount is recorded as expense at		
	the time of expenditure.	the time of expenditure.		
	(3)Accounting treatment of consumption taxes	(3)Accounting treatment of consumption taxes		
	Transactions subject to consumption taxes	Transactions subject to consumption taxes		
	are recorded at amounts exclusive of	are recorded at amounts exclusive of		
	consumption taxes.	consumption taxes.		
	-	-		

# [Notes to the Balance Sheets]

Fiscal Period ended June 30, 2015 (reference) (as of June 30, 2015)		Fiscal Period ended December 31, 2015 (as of December 31, 2015)
※1. Assets pledged as collateral an Assets pledged as collateral are a		-
Cash and deposits	312,245 thousand yen	
Cash and deposits in trust	4,822,622 thousand yen	
Buildings	77,048 thousand yen	
Equipment	19,117 thousand yen	
Building improvements	1,509 thousand yen	
Land	711,834 thousand yen	
Buildings in trust	45,931,690 thousand yen	
Equipment in trust	10,196,539 thousand yen	
Building improvements in trust	195,246 thousand yen	
Tools, furniture and fixtures in trust	178,020 thousand yen	
Land in trust	69,963,823 thousand yen	
Total	132,409,697 thousand yen	
Liabilities with collateral are as a	follows.	
Current portion of long-term debts	62,341,000 thousand yen	
Current portion of long-term debts in trust	9,960,000 thousand yen	
Total	72,301,000 thousand yen	
%2. Minimum net assets as required of the Act on Investment Trusts Corporations		※2. Minimum net assets as required by Article 67, Paragraph 4 of the Act on Investment Trusts and Investment Corporations
Corporations	50,000 thousand yen	50,000 thousand yen

# [Notes to Statement of Income]

Fiscal Period ended June 30, 2015 (reference) (from Janualy 1, 2015 to June 30, 2015)		Fiscal Period ended December 31, 2015 (from July 1, 2015 to December 31, 2015)	
※1. Rental revenues and property related exp	penses	※1.Rental revenues and property related ex	penses
	thousands of yen)	(Unit:	thousands of yen)
A. Real property rental revenues		A. Real property rental revenues	
Rental revenues		Rental revenues	
(Rent/common area charges)	4,738,713	(Rent/common area charges)	6,652,619
(Other revenues)	236,047	(Other revenues)	211,156
Total rental revenues	4,974,760	Total rental revenues	6,863,775
B. Real property related expenses		B. Real property related expenses	
Property related expenses		Property related expenses	
(Maintenance costs)	468,393	(Maintenance costs)	472,597
(Taxes and public dues)	201,860	(Taxes and public dues)	250,268
(Insurance expenses)	7,061	(Insurance expenses)	9,934
(Depreciation expenses)	986,765	(Depreciation expenses)	1,275,714
(Other expenses)	169,957	(Other expenses)	169,651
Total real property related expenses	1,834,039	Total real property related expenses	2,178,165
C. Operating income from rental revenues		C. Operating income from rental revenues	
(A-B)	3,140,721	(A-B)	4,685,610

# [Notes to Statement of Unitholders' Equity]

Fiscal Period ended		Fiscal Period ended December 31, 2015		
June 30, 2015 (from January 1, 2015 to		(from July 1, 2015 to		
June 30, 2015)		December 31, 2015)		
Number of investment units authorized and number of investment units issued and outstanding		Number of investment units authorized and number of investment units issued and outstanding		
Number of investment units authorized	10,000,000 units	Number of investment units authorized	10,000,000 units	
Number of investment units issued and outstanding	2,668,686 units	Number of investment units issued and outstanding	3,193,686 units	

# [Notes Related to Tax Accounting]

Fiscal Period 6 June 30, 2015 (re		Fiscal Period ended December 31, 2015		
Significant components of deferred tax assets and liabilities (Deferred tax assets - current assets)		Significant components of deferred tax assets and liabilities     (Deferred tax assets - current assets)		
Enterprise tax payable	489 thousand yen	Enterprise tax payable	489 thousand yen	
Accounts receivable (merger)	186 thousand yen	Accounts receivable (merger)	186 thousand yen	
Allowance for doubtful accounts	787 thousand yen	Allowance for doubtful accounts	806 thousand yen	
Subtotal	1,463 thousand yen	Subtotal	1,482 thousand yen	
Valuation allowance	1,463 thousand yen	Valuation allowance 1,482 thousan		
Total	- thousand yen	Total - thousand		
(Net deferred tax assets - current)	- thousand yen	(Net deferred tax assets - current)	- thousand yen	
(Deferred tax assets - non-current as Buildings and other (merger)	rssets) 746,394 thousand yen	(Deferred tax assets - non-current assets) Buildings and other (merger) 735,158 thousand yen		
Land (merger)	2,129,657 thousand yen	Land (merger)	2,129,657 thousand yen	
Long-term accrued expenses	7,329,595 thousand yen	Long-term accrued expenses	7,329,595 thousand yen	
Subtotal	10,205,647 thousand yen	Subtotal	10,194,411 thousand yen	
Valuation allowance	10,205,647 thousand yen	Valuation allowance	10,194,411 thousand yen	
Total	- thousand yen	Total	- thousand yen	
(Net deferred tax assets - non-current)	- thousand yen	(Net deferred tax assets - non-current)	- thousand yen	
Significant difference between statutory tax rate and the effective tax rate		Significant difference between statutory tax rate and the effective tax rate		
Statutory tax rate	34.15%	Statutory tax rate	32.31%	
Deductible cash distributions	Deductible cash distributions (33.80)%		(31.93)%	
Provision of reserve for reduction entry 0.63%		Provision of reserve for reduction entry (0.38)		
Others (0.95)%		Others 0.02		
Effective tax rate	0.03%	Effective tax rate	0.02%	
3. Revision of the amounts of deferdue to changes in rate of any Coras As a result of the promulgation Revision of the Income Tax Act, etc. March 31, 2015, the statutory tandeferred tax assets and liabilities we for temporary differences, etc. we eliminated in the fiscal period states This change in tax rate has no endeferred tax assets and liabilities, and	poration Tax, etc. on of the "Act on Partial c." (Act No. 9 of 2015) on ax rate used to calculate will be changed to 32.31% which are expected to be arting after July 1, 2015. effect on the amounts of	-		

#### [Notes Related to Lease Contracts]

Fiscal Period ended June 30, 2015 (reference) (from January 1, 2015 to June 30, 2015)			Fiscal Period ended December 31, 2015 (from July 1, 2015 to December 31, 2015)		
Operating lease transactions		Operating lease transactions			
(as lessee)	(Unit: thousands of yen)		(as lessee)	(Unit: thousands of yen)	
	Due within one year	112,249		Due within one year	112,249
Remaining lease payments	Due after one year	2,168,039	Remaining lease payments	Due after one year	2,111,914
	Total	2,280,288		Total	2,224,164
(as lessor)	(Unit: thousands of yen)		(as lessor)	(Unit: thousands of yen)	
	Due within one year	2,413,667		Due within one year	3,657,829
Remaining lease payments	Due after one year	21,199,677	Remaining lease payments	Due after one year	31,055,536
	Total	23,613,345		Total	34,713,366

#### [Notes Related to Financial Instruments]

Fiscal Period ended	Fiscal Period ended		
June 30, 2015 (reference)	December 31, 2015		
(from January 1, 2015 to	(from July 1, 2015 to		
June 30, 2015)	December 31, 2015)		
1 0 00	1 0 00 11		

- 1. Status of financial instruments
- (1)Policy for financial instruments

INV principally conducts its operations through investments in real estate and other specified assets to seek to ensure stable income in the medium to long term.

The policy for raising funds is principally through issuing new investment units or entering into debt.

Derivative transactions are to be entered into for the purpose of hedging against the rate of future interest rate increases, etc. and not for speculation. There are currently no derivative transactions that have been entered into.

Surplus funds are managed carefully after carefully taking into account safety, liquidity, the interest rate environment and financing.

(2)Nature and extent of risks arising from financial instruments and risk management

The funds raised through borrowings are mainly used to acquire real estate properties or properties in trust (including related acquisition costs) and for the repayment of existing debt. Liquidity risks relating to debt are managed by the finance department of the Asset Manager by preparing and updating plans for funds, and monitoring the covenants set forth in loan agreements.

(3)Supplemental information regarding market value, etc. for financial instruments

The fair value of financial instruments is based on quoted market prices if available. When quoted market prices are not available, fair value is determined through a reasonable

- 1. Status of financial instruments
- (1)Policy for financial instruments

INV principally conducts its operations through investments in real estate and other specified assets to seek to ensure stable income in the medium to long term.

The policy for raising funds is principally through issuing new investment units or entering into debt.

Derivative transactions are to be entered into for the purpose of hedging against the rate of future interest rate increases, etc. and not for speculation. There are currently no derivative transactions that have been entered into.

Surplus funds are managed carefully after carefully taking into account safety, liquidity, the interest rate environment and financing.

(2)Nature and extent of risks arising from financial instruments and risk management

The funds raised through borrowings are mainly used to acquire real estate properties or properties in trust (including related acquisition costs) and for the repayment of existing debt. Liquidity risks relating to debt are managed by the finance department of the Asset Manager by preparing and updating plans for funds, and monitoring the covenants set forth in loan agreements.

(3)Supplemental information regarding market value, etc. for financial instruments

The fair value of financial instruments is based on quoted market prices if available. When quoted market prices are not available, fair value is determined through a reasonable

Fiscal Period ended
June 30, 2015 (reference)
(from January 1, 2015 to
June 30, 2015)

June 30, 2015)
estimate. Since certain assumptions are used in estimating the fair value, different assumptions may result in the variance of

Fiscal Period ended December 31, 2015 (from July 1, 2015 to December 31, 2015)

estimate. Since certain assumptions are used in estimating the fair value, different assumptions may result in the variance of such value.

2. Estimated fair value of financial instruments

such value.

Book value, fair value and the difference between values as of June 30, 2015 are as follows.

(Unit: thousands of ven)

		Omi. mous	ands of yen)
	Book Value	Fair Value	Difference
(1) Cash and deposits	2,691,92	2,691,921	-
(2) Cash and deposits in trust	4,822,62	4,822,622	-
Total assets	7,514,54	7,514,543	-
(3) Current portion of long-term debts	62,341,0 00	62,341,000	-
(4) Long-term debts	-	-	-
(5) Current portion of long-term debts in trust	9,960,00	9,960,000	-
Total liabilities	72,301,0	72,301,000	-

(Note 1) Methods to calculate fair values of financial instruments

(1) Cash and deposits (2) Cash and deposits in trust

Due to the short maturities, the book value of these instruments is deemed a reasonable approximation of the fair value, and therefore, the book value is used as the fair value. (3)Current portion of long-term debts (4) Long-term debts

(5) Current portion of long-term debts in trust

The fair values of long-term debt with fixed interest rates are determined based on the present value of contractual cash flows discounted at current market interest rates which would be applicable to new debt with the same amount.

Long-term debt with floating interest rates reflecting changes in market rates within a short term period are stated at their book value as their book values approximate their fair values.

(Note 2) Financial instruments for which fair value is extremely difficult to value

(Unit: thousands of you)

	(Onit. indusands of yen)
Category	Book Value
Tenant leasehold and security deposits	28,663
Tenant leasehold and security deposits in trust	1,420,014

Tenant leasehold and security deposits and tenant leasehold and security deposits in trust have no observable market price, and it is impracticable to reasonably estimate their future cash flows because the repayment dates of those 2. Estimated fair value of financial instruments

Book value, fair value and the difference between values as of December 31, 2015 are as follows.

(Unit: thousands of ven)

		(CIIIII IIII III	ands of you
	Book Value	Fair Value	Difference
(1) Cash and deposits	7,885,398	7,885,398	1
(2) Cash and deposits in trust	5,933,582	5,933,582	-
Total assets	13,818,981	13,818,981	1
(3) Short-term debts	1,080,000	1,080,000	1
(4) Long-term debts	90,619,000-	90,619,000	1
Total liabilities	91,699,000	91,699,000	-

(Note 1) Methods to calculate fair values of financial instruments

- (1) Cash and deposits (2) Cash and deposits in trust
- (3) Short-term debts

Due to the short maturities, the book value of these instruments is deemed a reasonable approximation of the fair value, and therefore, the book value is used as the fair value. (4) Long-term debts

Long-term debt with floating interest rates reflecting changes in market rates within a short term period are stated at their book value as their book values approximate their fair values.

(Note 2) Financial instruments for which fair value is extremely difficult to value

(Unit: thousands of yen)

Category	Book Value
Tenant leasehold and security deposits	28,663
Tenant leasehold and security deposits in trust	1,617,867

Tenant leasehold and security deposits and tenant leasehold and security deposits in trust have no observable market price, and it is impracticable to reasonably estimate their future cash flows because the repayment dates of those

Fiscal Period ended
June 30, 2015 (reference)
(from January 1, 2015 to
June 30, 2015)
damagita and the timing of the legges's exit fro

Fiscal Period ended December 31, 2015 (from July 1, 2015 to December 31, 2015)

deposits and the timing of the lessee's exit from the property are not certain. Thus, their fair value is not disclosed.

deposits and the timing of the lessee's exit from the property are not certain. Thus, their fair value is not disclosed.

closing date of the fiscal period

(Note 3) Remaining schedule of monetary claims after the (Note 3) Remaining schedule of monetary claims after the closing date of the fiscal period

(Unit: thousands of yen)

As of June 30, 2015

(Unit: thousands of y			sands of yen)
	Due within	Due after One	Due after Two
	One Year	to Two Years	to Three Years
Cash and deposits	2,691,921	-	-
Cash and deposits in trust	4,822,622	-	-
Total	7,514,543	-	-

	Due within	Due after One	Due after Two
	One Year	to Two Years	to Three Years
Cash and deposits	7,885,398	-	-
Cash and deposits in trust	5,933,582	-	-
Total	13,818,981	-	-
			·

		Due after Four to Five Years	Due after Five Years
Contract to the	to rour rears	to rive rears	icars
Cash and deposits	-	-	-
Cash and deposits in trust	-	-	-
Total	-	-	-

		Due after Four to Five Years	Due after Five Years
Cash and deposits	-	-	-
Cash and deposits in trust	-	-	-
Total	-	-	-

(Note 4) Redemption schedule of long-term debts and other interest-bearing indebtedness after the closing date of the fiscal period

(Note 4)Redemption schedule of long-term debts and other interest-bearing indebtedness after the closing date of the fiscal period

As of June 30, 2015

As of December 31, 2015

As of December 31, 2015

		(Unit: thou	sands of yen)
	Due within	Due after One	Due after Two
	One Year	to Two Years	to Three Years
Current portion of long-term debts	62,341,000	-	-
Current portion of long-term debts in trust	9,960,000	-	-
Total	72,301,000	-	-

		(Unit: tho	usands of yer
	Due within	Due after One	Due after Two
	One Year	to Two Years	to Three Years
Long-term debts	-	-	28,979,000
Total	-	-	28,979,000

	Due after Three	Due after Five	
	to Four Years	to Five Years	Years
Current portion of			
long-term debts	-	-	-
Current portion of			
long-term debts in trust	-	-	-
Total			
Total	_	-	-

	Due after Three to Four Years	Due after Four to Five Years	Due after Five Years
Long-term debts	32,661,000	28,979,000	-
Total	32,661,000	28,979,000	-

#### [Notes Related to Rental Properties]

Fiscal Period ended June 30, 2015 (reference) (from January 1, 2015 to June 30, 2015)

INV owns residential properties and hotels as core assets and owns other various properties including offices and retails principally in the Tokyo area and major regional cities in order to aim for the establishment of the portfolio which focuses on both improvement of stability and growth potential. The book value, amount changed during the period and balance at the end of the period are as follows.

(Unit: thousands of yen)

		Fair Value at		
Use	Balance at the Beginning of the Period	Change during the Period	Balance at the End of the Period	the End of the Period
Residential	55,569,758	(300,354)	55,269,403	62,209,000
Office	8,551,609	(36,906)	8,514,702	7,181,000
Retail	5,225,394	(47,106)	5,178,288	5,820,000
Parking	100,823	(1)	100,822	109,000
Hotel	45,296,007	12,915,605	58,211,612	71,555,000
Total	114,743,593	12,531,236	127,274,829	146,874,000

Fiscal Period ended December 31, 2015 (from July 1, 2015 to December 31, 2015)

INV owns residential properties and hotels as core assets and owns other various properties including offices and retails principally in the Tokyo area and major regional cities in order to aim for the establishment of the portfolio which focuses on both improvement of stability and growth potential. The book value, amount changed during the period and balance at the end of the period are as follows.

(Unit: thousands of yen)

		Fair Value at		
Use	Balance at the Beginning of the Period	Change during the Period	Balance at the End of the Period	the End of the Period
Residential	55,269,403	5,036,303	60,305,706	68,592,000
Office	8,514,702	(26,826)	8,487,876	7,206,000
Retail	5,178,288	(44,205)	5,134,083	5,830,000
Parking	100,822	(1)	100,821	112,000
Hotel	58,211,612	37,011,441	95,223,054	133,212,000
Total	127,274,829	41,976,712	169,251,542	214,952,000

(Note 1) Book value is the figure calculated by decreasing the (Note 1) Book value is the figure calculated by decreasing the amount of depreciation from acquisition price (includinglamount of depreciation from acquisition price (including acquisition-related costs).

The major factor of the increase for the fiscal period(Note 2) ended June 30, 2015 was acquisition of new hotels and capital ended December 31, 2015 was acquisition of new residential expenditures related to construction work.

The major factor of the decrease was sale of senior construction work. housing properties and depreciation.

(Note 4) The fair value as of the end of the reporting period is housing properties and depreciation. determined based on the appraisal value provided by Asset(Note 4) The fair value as of the end of the reporting period is Research and Development Inc., Japan Real Estate Institute, determined based on the appraisal value provided by Asset Morii Appraisal & Investment Consulting Inc. and Tanizawa Research and Development Inc., Japan Real Estate Institute, Sogo Appraisal Co., Ltd.

For information related to profits and losses from rental properties in the fiscal period ended June 30, 2015, please refer to "Notes to Statement of Income."

acquisition-related costs).

The major factor of the increase for the fiscal period properties and hotels and capital expenditures related to

(Note 3) The major factor of the decrease was sale of senior

Morii Appraisal & Investment Consulting Inc. and Tanizawa Sogo Appraisal Co., Ltd.

For information related to profits and losses from rental properties in the fiscal period ended December 31, 2015, please refer to "Notes to Statement of Income."

# [Notes Related to Restriction on Asset Management]

Fiscal Period ended June 30, 2015 (reference) (from January 1, 2015 to June 30, 2015)	Fiscal Period ended December 31, 2015 (from July 1, 2015 to December 31, 2015)
Nothing applicable.	Nothing applicable.

[Notes Related to Transactions with Related Parties]

Fiscal Period ended June 30, 2015 (reference) (from January 1, 2015 to June 30, 2015)

## 1 Interested parties of the Asset Manager

Classification	Name	Business or Occupation	Ratio of Voting Rights Owned (%)	Type of Transaction	Transaction Amount (Thousands of yen) (Note 1)	Account	Balance at the End of the Period (Thousands of yen) (Note 1)
	Zephyrus Tokutei Mokuteki Kaisha (Note 3)	Investment manage-ment business	-	Purchase of trust beneficiary interests in real estate (Note 2) (Note 5)	2,792,000	-	-
Interested party of the Asset Manager	Nishi Tokutei Mokuteki Kaisha (Note 3)	Investment manage-ment business	-	Purchase of trust beneficiary interests in real estate (Note 2) (Note 5)	2,119,000	1	-
	MyStays Hotel Management Co., Ltd. (Note 3)	Hotel business	-	Rental revenues	1,760,999	Accounts receivables	501,272

- (Note 1) Consumption taxes are not included in transaction amounts, but are included in the balance at the end of the period.
- (Note 2) The terms and conditions have been determined based on the Asset Manager's internal rules and manual regarding transactions with the sponsor company.
- (Note 3) Zephyrus Tokutei Mokuteki Kaisha, Nishi Tokutei Mokuteki Kaisha, Shijodori Holding Tokutei Mokuteki Kaisha, Danube Tokutei Mokuteki Kaisha, Nagahoribashi Holding Tokutei Mokuteki Kaisha, Aki Tokutei Mokuteki Kaisha and MyStays Hotel Management Co., Ltd. have no capital relationship with the Asset Manager to be disclosed. The Tokutei Mokuteki Kaisha or the lessee and operator have received an anonymous partnership investment or investment through funds that are managed by FIG, an affiliate of Calliope. Accordingly, INV treats Zephyrus Tokutei Mokuteki Kaisha, Nishi Tokutei Mokuteki Kaisha, Shijodori Holding Tokutei Mokuteki Kaisha, Danube Tokutei Mokuteki Kaisha, Nagahoribashi Holding Tokutei Mokuteki Kaisha, Aki Tokutei Mokuteki Kaisha and MyStays Hotel Management Co., Ltd. as the equivalent of interested party.
- (Note 4) Calliope holds 609,942 units (holding ratio: 22.85%) of the issued investment units of INV.
- (Note 5) The purchase of trust beneficiary interests pertains to following properties. The transaction amount is the purchase price stated in the trust beneficiary purchase agreement, in which other expenses on acquisition, property taxes, city planning taxes and consumption taxes are not included.

Property Number	Name of Property	Counterparty	Purchase Price (Thousands of yen)
D22	Hotel Nets Hakodate	Zephyrus Tokutei Mokuteki Kaisha	2,792,000
D23	Flexstay Inn Shirogane	Nishi Tokutei Mokuteki Kaisha	2,119,000
	4,911,000		

# 2 Asset Custody Companies

Classification	Name	Business or Occupation	Ratio of Voting Rights (%)	Type of Transaction	Transaction Amount (Thousands of yen)	Account	Balance at the End of the Period (Thousands of yen)
				Loan for long-term debts	470,000	Current portion of long-term debts	5,470,000
Asset Custody Company	Sumitomo Mitsui Trust Bank, Limited	Banking and trust business	-	Finance related fees	9,171	Prepaid expenses	39,318
				Interest expenses	24,918	Accrued expenses	139

- (Note 1) Consumption taxes are not included in transaction amounts, but are included in the balance at the end of the period.
- (Note 2) The terms and conditions have been determined based on market conditions.

### 1 Interested parties of the Asset Manager

Classification	Name	Business or Occupation	Ratio of Voting Rights Owned (%)	Type of Transaction	Transaction Amount (Thousands of yen) (Note 1)	Account	Balance at the End of the Period (Thousands of yen) (Note 1)
	Skye Tokutei Mokuteki Kaisha (Note 3)	Investment manage-ment business	-	Purchase of trust beneficiary interests in real estate (Note 2) (Note 5)	7,801,000	-	-
	Nishi Tokutei Mokuteki Kaisha (Note 3)	Investment manage-ment business	-	Purchase of trust beneficiary interests in real estate (Note 2) (Note 5)	14,405,000	-	-
	Rannoch Tokutei Mokuteki Kaisha (Note 3)	Investment manage-ment business	-	Purchase of trust beneficiary interests in real estate (Note 2) (Note 5)	5,707,000	-	-
	Wakusei Tokutei Mokuteki Kaisha (Note 3)	Investment manage-ment business	-	Purchase of trust beneficiary interests in real estate (Note 2) (Note 5)	2,198,000	-	-
Interested party of the Asset Manager	Suisei Tokutei Mokuteki Kaisha (Note 3)	Investment manage-ment business	-	Purchase of trust beneficiary interests in real estate (Note 2) (Note 5)	2,603,000	-	-
	Aki Tokutei Mokuteki Kaisha (Note 3)	Investment manage-ment business	-	Purchase of trust beneficiary interests in real estate (Note 2) (Note 5)	1,277,000	-	-
	Zephyrus Tokutei Mokuteki Kaisha (Note 3)	Investment manage-ment business	-	Purchase of trust beneficiary interests in real estate (Note 2) (Note 5)	1,237,000	-	-
	Godo Kaisha Baretta (Note 3)	Investment manage-ment business	-	Purchase of trust beneficiary interests in real estate (Note 2) (Note 5)	5,099,000	-	-
	MyStays Hotel Management Co., Ltd. (Note 3)	Hotel business	-	Rental revenues	3,125,985	Accounts receivables	920,391

- (Note 1) Consumption taxes are not included in transaction amounts, but are included in the balance at the end of the period.
- (Note 2) The terms and conditions have been determined based on the Asset Manager's internal rules and manual regarding transactions with the sponsor company.
- (Note 3) Zephyrus Tokutei Mokuteki Kaisha, Nishi Tokutei Mokuteki Kaisha and MyStays Hotel Management Co., Ltd. have no capital relationship with the Asset Manager to be disclosed. The Tokutei Mokuteki Kaisha or the lessee and operator have received an anonymous partnership investment or investment through funds that are managed by FIG, an affiliate of Calliope. Accordingly, INV treats Zephyrus Tokutei Mokuteki Kaisha, Nishi Tokutei Mokuteki Kaisha and MyStays Hotel Management Co., Ltd. as the equivalent of interested party.
- (Note 4) Calliope holds 609,942 units (holding ratio: 19.09%) of the issued investment units of INV.
- (Note 5) The purchase of trust beneficiary interests pertains to following properties. The transaction amount is the purchase price stated in the trust beneficiary purchase agreement, in which other expenses on acquisition, property taxes, city planning taxes and consumption taxes are not included.

Property Number	Name of Property	Counterparty	Purchase Price (Thousands of yen)
A100	City Court Kitaichijo	Godo Kaisha Baretta	1,782,000
A101	Lieto Court Mukojima	Godo Kaisha Baretta	1,683,000
A102	Lieto Court Nishi-Ojima	Godo Kaisha Baretta	1,634,000
D24	Hotel MyStays Haneda	Skye Tokutei Mokuteki Kaisha	7,801,000
D25	Hotel MyStays Kameido P1	Nishi Tokutei Mokuteki Kaisha	5,594,000
D26	Hotel MyStays Ueno Iriyaguchi	Rannoch Tokutei Mokuteki Kaisha	3,821,000
D27	Hotel MyStays Kameido P2	Nishi Tokutei Mokuteki Kaisha	3,742,000
D28	Hotel Vista Shimizu	Wakusei Tokutei Mokuteki Kaisha	2,198,000
D29	Super Hotel Shinbashi/ Karasumoriguchi	Suisei Tokutei Mokuteki Kaisha	1,624,000
D30	Flexstay Inn Higashi-Jujo	Aki Tokutei Mokuteki Kaisha	1,277,000
D31	Hotel MyStays Utsunomiya	Zephyrus Tokutei Mokuteki Kaisha	1,237,000
D32	Flexstay Inn Kawasaki-Kaizuka	Rannoch Tokutei Mokuteki Kaisha	980,000
D33	Comfort Hotel Toyama	Suisei Tokutei Mokuteki Kaisha	979,000
D34	Flexstay Inn Kawasaki-Ogawacho	Rannoch Tokutei Mokuteki Kaisha	906,000
D35	Flexstay Inn Ekoda	Nishi Tokutei Mokuteki Kaisha	5,069,000
	Total		40,327,000

# 2 Asset Custody Companies

Classification	Name	Business or Occupation	Ratio of Voting Rights (%)	Type of Transaction	Transaction Amount (Thousands of yen)	Account	Balance at the End of the Period (Thousands of yen)			
				Loan for long-term debt	8,010,000	Long-term debt	8,010,000			
				Repayment of current portion of long-term debts	5,470,000	Current portion of long-term debts	-			
Asset Custody Company	Sumitomo Mitsui Trust Bank, Limited					-	Finance related fees	47,895	Prepaid expenses	18,186
			T munice related rees	47,075	Long-term Prepaid expenses	46,077				
				Interest expenses	25,318	Accrued expenses	276			

<sup>(</sup>Note 1) Consumption taxes are not included in transaction amounts, but are included in the balance at the end of the period.

<sup>(</sup>Note 2) The terms and conditions have been determined based on market conditions.

# [Notes Related to Per Unit Information]

Fiscal Period end June 30, 2015 (refer (from January 1, 20 June 30, 2015)	ence) 15 to	Fiscal Period ended December 31, 2015 (from July 1, 2015 to December 31, 2015)		
Net assets per unit	23,132 yen	Net assets per unit	28,731 yen	
Net income per unit	860 yen	Net income per unit	937 yen	
Net income per unit is calculated by for the period by the daily weighted av investment units issued and outstandin	rerage number of g. Diluted net income	E .		
per unit is not stated as there are no dil	uted units.	per unit is not stated as there are no diluted units.		

# Note. The basis for calculating net income per unit is as follows.

Fiscal Period ended June 30, 2015 (reference) (from January 1, 2015 to June 30, 2015)		Fiscal Period ended December 31,, 2015 (from July 1, 2015 to December 31, 2015)	
Net income for the fiscal period (thousands of yen) Amounts not attributable to common unit holders (thousands of yen) Net income attributable to common unit holders (thousands of yen) Average number of investment units during the period (units)	2,295,304 - 2,295,304 2,668,686	Net income for the fiscal period (thousands of yen) Amounts not attributable to common unit holders (thousands of yen) Net income attributable to common unit holders (thousands of yen) Average number of investment units during the period (units)	2,952,688 - 2,952,688 3,149,936

Fiscal Period ended	
June 30, 2015 (reference)	
(from January 1 2015 to	
June 30, 2015)	

#### Fiscal Period ended December 31, 2015 (from July 1, 2015 to December 31, 2015)

#### 1. Issuance of new investment units

INV resolved at its meetings of the Board of Directors held on June 25, 2015 and July 8, 2015 respectively to conduct the issuance of new investment units and secondary distribution of investment units. Payment for the new investment units issued through the public offering was completed on July 15, 2015, in accordance with the following terms and conditions. In addition, with respect to the issuance of new investment units through the third-party allotment in connection with the overallotment secondary offering, the payment was completed on August 12, 2015. As a result, the unitholders' equity of INV is JPY 82,465 million and the number of investment units issued and outstanding of INV increased to 3,193,686

(i) Issuance of new investment units through public offering

31111116	
Number of New Investment Units Issued	: 500,000 units
Domestic public offering	: 211,250 units
Overseas offering	: 288,750 units
Issue Price (Offer Price)	: JPY 57,817 per unit
Total Issue Price (Total Offer Price)	: JPY 28,908,500,000
Amount Paid In (Issue Value)	: JPY 55,941 per unit
Total Amount Paid In (Total Issue Value)	: JPY 27,970,500,000
Payment Date	: Wednesday, July 15, 2015

(ii) Secondary offering of investment units outside Japan

Number of Investment	
Units Offered in the	: 25,000 units
Secondary Offering	
Offer Price	: JPY 57,817 per unit
Total Offer Value	: JPY 1,445,425,000
Dalissams Data	: Wednesday, July 16,
Delivery Date	2015

(iii) Secondary offering of investment units (overallotment secondary offering)

Number of Investment	
Units Offered in the	: 25,000 units
Secondary Offering	
Offer Price	: JPY 55,941 per unit
Total Offer Value	: JPY 1,398,525,000
Dovement Data	: Wednesday, August
Payment Date	12, 2015
Allotee	: Mizuho Securities
Allotee	Co., Ltd

#### 1. Borrowing of Fund

In order to raise a part of the funds to be used for the acquisition of trust beneficiary interests for the 5 hotel properties and 1 residential property acquired on January 22, 2016 (see "2. Acquisition of Assets" below), INV implemented the following borrowing on January 22, 2016.

Term Loan (B)

Term Loan (b)	
Lender	: Sumitomo Mitsui Trust
	Bank, Limited.,
	Mitsubishi UFJ Trust
	and Banking
	Corporation.
Borrowing amount	: JPY8,998 million
Interest rate, etc.	: Base Rate (One-month
	JPY TIBOR; however,
	two-month JPY TIBOR
	for the first interest
	calculation period only)
	+ 0.20%, 0.40%,
	0.60%
Interest payment date	: On (i) the last Japanese
	business day of each
	month before the
	principal maturity date,
	beginning with February
	29, 2015, and (ii) the
	principal maturity date
Principal repayment	: Lump-sum repayment
method	
Borrowing method	: Unsecured / with no
	guarantee
Borrowing date	: January 22, 2016
Maturity date	: January 22, 2017,
	January 22, 2019,
	January 22, 2021

#### 2. Acquisition of Assets

INV decided to acquire the following 6 properties (total acquisition price of JPY 10,207 million) on January 20, 2016, and completed the acquisition of all of the 6 properties on January 22, 2016.

Property number: D38 Name of property: Hotel MyStays Shinsaibashi

Acquisition Date	January 22, 2016
Acquisition Price (Note )	JPY3,160 million
Location	Osaka-shi, Osaka
Construction Date	September 1984

Fiscal Period ended
June 30, 2015 (reference)
(from January 1 2015 to
June 30, 2015)

#### Fiscal Period ended December 31, 2015 (from July 1, 2015 to December 31, 2015)

#### 2. Borrowing of Funds

In order to implement refinancing via unsecured lower-interest borrowings for part of the funds to be used for the acquisition of trust beneficiary interests for 11 hotel properties and 3 residential properties acquired on July 16, 2015 (see "4. Acquisition of Assets" below) and all of the existing syndicate loans (New Syndicate Loan (C), New Syndicate Loan (D)) and Prudential LPS Loan B, INV implemented the following borrowing on July 16, 2015.

New Syndicate Loan (E)

Lender	: Sumitomo Mitsui Banking
	Corporation, The Bank of
	Tokyo-Mitsubishi UFJ, Ltd., Mizuho
	Bank, Ltd., Shinsei Bank, Limited,
	Citibank Japan Ltd., Sumitomo
	Mitsui Trust Bank, Limited, Resona
	Bank, Limited and Mitsubishi UFJ
	Trust and Banking Corporation
Borrowing	: JPY88,338 million
amount	
Interest rate,	: Base Rate (One-month JPY TIBOR)
etc.	+ 0.20%, 0.40%, 0.50%, 0.60%
Interest	: On (1) the last Japanese business
payment	day of each month before the
date	principal maturity date, beginning
	with July 31, 2015, and (2) the
	principal maturity date
Principal	: Lump-sum repayment for each
repayment	individual loan
method	
Borrowing	: Unsecured / with no guarantee
method	
Borrowing	: July 16, 2015
date	
Maturity	: May 16, 2016, July 16, 2018, July
date	16, 2019 and July 16, 2020

INV also intends to acquire trust beneficiary interests in real estate for 3 hotel properties on August 28, 2015 (see "4. Acquisition of Assets" below), and resolved at its meeting of the Board of Directors held on August 21, 2015 to implement the following borrowing in order to procure part of the funds for the acquisition of the trust beneficiary interests.

#### Term Loan (A)

Lender	: Mizuho Bank, Ltd.
Borrowing	: JPY3,682 million
amount	
Interest rate, etc.	: Base Rate (One-month JPY
	TIBOR; however, two-month
	JPY TIBOR for the first interest
	calculation period only) +

Category of Assets	Trust Beneficiary Interest
Seller	Aki Tokutei Mokuteki Kaisha
Total Floor Area	1,942.01m <sup>2</sup>
Total Leasable Area	1,942.01m <sup>2</sup>

Property number: D39 Name of property: Comfort Hotel Kurosaki

Acquisition Date Acquisition Price (Note ) Location	January 22, 2016 JPY1,148 million Kitakyushu-shi, Fukuoka
Construction Date	February 2009
Category of Assets	Trust Beneficiary
	Interest
Seller	Navaro Tokutei
	Mokuteki Kaisha
Total Floor Area	3,207.60m <sup>2</sup>
Total Leasable Area	$3,207.60\text{m}^2$

Property number: D40 Name of property: Comfort Hotel Maebashi

Acquisition Date	January 22, 2016 JPY1,128 million
Acquisition Price (Note ) Location	Maebashi-shi, Gunma
Construction Date	March 2009
Category of Assets	Trust Beneficiary
- 1	Interest
Seller	Navaro Tokutei
	Mokuteki Kaisha
Total Floor Area	3,660.96m <sup>2</sup>
Total Leasable Area	3,660.96m <sup>2</sup>

Property number: D41 Name of property: Comfort Hotel

Tsubame-Sanjyo
Acquisition Date

Acquisition Date	January 22, 2016
Acquisition Price (Note)	JPY1,010 million
Location	Sanjyo-shi, Niigata
Construction Date	June 2007
Category of Assets	Trust Beneficiary
	Interest
Seller	Navaro Tokutei
	Mokuteki Kaisha
Total Floor Area	3,099.90m <sup>2</sup>
Total Leasable Area	3,099.90m <sup>2</sup>

Property number: D42 Name of property: Comfort Hotel Kitami

111	
Acquisition Date	January 22, 2016
Acquisition Price (Note)	JPY851 million
Location	Kitami-shi, Hokkaido
Construction Date	March 2008
Category of Assets	Trust Beneficiary
	Interest
Seller	Navaro Tokutei
	Mokuteki Kaisha
Total Floor Area	3,009.50m <sup>2</sup>

Jun	Fiscal Period ended e 30, 2015 (reference)
(fr	om January 1 2015 to June 30, 2015)
	0.50%
Interest payment date	: On (i) the last Japanese business day of each month before the principal maturity date, beginning with September 30, 2015, and (ii) the principal maturity date
Principal repayment method	: Lump-sum repayment
Borrowing method	: Unsecured / with no guarantee
Borrowing date	: August 28, 2015
Maturity date	: August 28, 2019

### 3. Prepayment of Borrowings

INV implemented refinancing in order to procure the funds for acquisition of 11 hotel properties and 3 residential properties on July 16, 2015 and to reduce loan costs, and prepaid the borrowings as follows.

New Syndicate Loan (C)

Lender	: Sumitomo Mitsui Banking
	Corporation, The Bank of
	Tokyo-Mitsubishi UFJ, Ltd.,
	Mizuho Bank, Ltd., Citibank
	Japan Ltd., Shinsei Bank,
	Limited, Sumitomo Mitsui Trust
	Bank, Limited and Resona Bank,
	Limited
Balance of	: JPY56,100 million
borrowing	
Interest rate,	: Base Rate (One-month JPY
etc.	TIBOR) + $0.80\%$
Borrowing	: Secured / with no guarantee
method	
Borrowing date	: July 17, 2014
Maturity date	: July 14, 2017
Prepayment	: July 16, 2015
date	•
Repayment	: JPY56,100 million
amount	
Balance after	: JPY 0
repayment	

New Syndicate Loan (D)

Lender	: Sumitomo Mitsui Banking
	Corporation, The Bank of
	Tokyo-Mitsubishi UFJ, Ltd.,
	Mizuho Bank, Ltd., Citibank
	Japan Ltd., Shinsei Bank,
	Limited, Sumitomo Mitsui Trust
	Bank, Limited and Resona Bank,
	Limited
Balance of	: JPY6,241 million
borrowing	

Fiscal Period ended December 31, 2015 (from July 1, 2015 to December 31, 2015)

Total Leasable Area 3,009.50m<sup>2</sup>

Property number: A103 Name of property: Royal Parks Momozaka

January 22, 2016
JPY2,910 million
Osaka-shi, Osaka
June 2007
Trust Beneficiary
Interest
Momo Tokutei
Mokuteki Kaisha
10,541.69m <sup>2</sup>
8,776.26m <sup>2</sup>

(Note) Acquisition price is based on the purchase price indicated in the relevant purchase agreement and does not include acquisition costs, property taxes, city planning taxes and consumption taxes, etc.

Fiscal Period ended June 30, 2015 (reference) (from January 1 2015 to June 30, 2015)		Fiscal Period ended December 31, 2015 (from July 1, 2015 to December 31, 2015)	
	Interest rate, etc.  Borrowing method	: Base Rate (One-month JPY TIBOR) + 0.80% : Secured / with no guarantee	
	Borrowing date	: February 6, 2015	
	Maturity date	: February 6, 2018	
	Prepayment date	: July 16, 2015	
	Repayment	: JPY6,241 million	

#### Prudential LPS Loan B

after

amount

Balance

repayment

<b>.</b> .	D 1 (1.1.35)	
Lender	: Prudential Mortgage Asset	
	Holdings 1 Japan Investment	
	Limited Partnership	
Balance of	: JPY9,960 million	
borrowing		
Interest rate, etc.	: 1.90%	
Borrowing	: Secured / with no guarantee	
method	-	
Borrowing date	: September 28, 2012	
Maturity dates	: March 31, 2018, March 31,	
	2019 and March 31, 2020	
Prepayment	: July 16, 2015	
date	-	
Repayment	: JPY9,960 million	
amount		
Balance after	: JPY 0	
repayment		

: JPY 0

## 4. Acquisition of Assets

INV decided to acquire the following 14 properties (total acquisition price of JPY 35,258 million) on June 25, 2015, and completed the acquisition of all of the 14 properties on July 16, 2015.

Property number: D24 Name of property: Hotel MyStays Haneda

Acquisition Date	July 16, 2015	
Acquisition Price	JPY7,801 million	
(Note)		
Location	Ota-Ku, Tokyo	
Construction Date	April 2001	
Category of Assets	Trust Beneficiary Interest	
Seller	Skye Tokutei Mokuteki	
	Kaisha	
Total Floor Area	5,400.16 m <sup>2</sup>	
Total Leasable Area	5,400.16 m <sup>2</sup>	

Property number: D25 Name of property: Hotel MyStays Kameido P1

Acquisition Date		July 16, 2015
Acquisition	Price	JPY5,594 million
(Note)		

84

Fiscal Period ended
June 30, 2015 (reference)
(from January 1 2015 to
June 30, 2015)

Fiscal Period ended December 31, 2015 (from July 1, 2015 to December 31, 2015)

Location	Koto-Ku, Tokyo		
Construction Date	March 1991		
Category of Assets	Trust Beneficiary Interest		
Seller	Nishi Tokutei Mokuteki		
	Kaisha		
Total Floor Area	4,349.67 m <sup>2</sup>		
Total Leasable Area	4,349.67 m <sup>2</sup>		

Property number: D26 Name of property: Hotel MyStays Ueno Iriyaguchi

Ceno myagacin	
Acquisition Date	July 16, 2015
Acquisition Price	JPY3,821 million
(Note)	
Location	Taito-Ku, Tokyo
Construction Date	November 1985
Category of Assets	Trust Beneficiary Interest
Seller	Rannoch Tokutei Mokuteki
	Kaisha
Total Floor Area	2,247.92 m <sup>2</sup>
Total Leasable Area	2,247.92 m <sup>2</sup>

Property number: D27 Name of property: Hotel MyStays Kameido P2

Acquisition Date	July 16, 2015	
Acquisition Price	JPY3,742 million	
(Note)		
Location	Koto-Ku, Tokyo	
Construction Date	March 1991	
Category of Assets	Trust Beneficiary Interest	
Seller	Nishi Tokutei Mokuteki	
	Kaisha	
Total Floor Area	2,793.99 m <sup>2</sup>	
Total Leasable Area	2,793.99 m <sup>2</sup>	

Property number: D28 Name of property: Hotel Vista Shimizu

Acquisition Date	July 16, 2015	
Acquisition Price	JPY2,198 million	
(Note)		
Location	Shimizu-Ku, Shizuoka city,	
	Shizuoka	
Construction Date	January 2007	
Category of Assets	Trust Beneficiary Interest	
Seller	Wakusei Tokutei Mokuteki	
	Kaisha	
Total Floor Area	3,559.81 m²	
Total Leasable Area	3,559.81 m²	

Property number: D29 Name of property: Super Hotel Shinbashi/Karasumoriguchi

Acquisition Date	July 16, 2015
Acquisition Price	JPY1,624 million
(Note)	
Location	Minato-Ku, Tokyo
Construction Date	February 2008
Category of Assets	Trust Beneficiary Interest

85

Fiscal Period ended June 30, 2015 (reference) (from January 1 2015 to June 30, 2015)		Fiscal Period ended December 31, 2015 (from July 1, 2015 to December 31, 2015)		
	Seller	Suisei Tokutei Kaisha	Mokuteki	
	Total Floor Area	1,403.89 m²		

Property number: D30 Name of property: Flexstay Inn Higashi-Jujo

Total Leasable Area

1,403.89 m<sup>2</sup>

Tingusini sujo		
Acquisition Date	July 16, 2015	
Acquisition Price	JPY1,277 million	
(Note)		
Location	Kita-Ku, Tokyo	
Construction Date	June 1986	
Category of Assets	Trust Beneficiary Interest	
Seller	Aki Tokutei Mokuteki Kaisha	
Total Floor Area	1,714.53 m²	
Total Leasable Area	1,714.53 m <sup>2</sup>	

Property number: D31 Name of property: Hotel MyStays Utsunomiya

Acquisition Date	July 16, 2015
Acquisition Price	JPY1,237 million
(Note)	
Location	Utsunomiya, Tochigi
Construction Date	January 1990
Category of Assets	Trust Beneficiary Interest
Seller	Zephyrus Tokutei Mokuteki
	Kaisha
Total Floor Area	11,733.23 m²
Total Leasable Area	11,733.23 m²

Property number: D32 Name of property: Flexstay Inn Kawasaki-Kaizuka

TRUTT GOURT TRUTE GIRG		
Acquisition Date	July 16, 2015	
Acquisition Price	JPY980 million	
(Note)		
Location	Kawasaki, Kanagawa	
Construction Date	April 1990	
Category of Assets	Trust Beneficiary Interest	
Seller	Rannoch Tokutei Mokuteki	
	Kaisha	
Total Floor Area	$1,190.57\mathrm{m}^2$	
Total Leasable Area	1,190.57 m <sup>2</sup>	

Property number: D33 Name of property: Comfort Hotel Toyama

Acquisition Date	July 16, 2015	
Acquisition Price	JPY979 million	
(Note)		
Location	Toyama city, Toyama	
Construction Date	March 2007	
Category of Assets	Trust Beneficiary Interest	
Seller	Suisei Tokutei Mokuteki	
	Kaisha	
Total Floor Area	3,305.64 m <sup>2</sup>	
Total Leasable Area	3,305.64 m <sup>2</sup>	

86

Fiscal Period ended
June 30, 2015 (reference)
(from January 1 2015 to
June 30, 2015)

Fiscal Period ended December 31, 2015 (from July 1, 2015 to December 31, 2015)

Property number: D34 Name of property: Flexstay Inn

Acquisition Date	July 16, 2015	
Acquisition Price	JPY906 million	
(Note)		
Location	Kawasaki, Kanagawa	
Construction Date	April 1989	
Category of Assets	Trust Beneficiary Interest	
Seller	Rannoch Tokutei Mokuteki	
	Kaisha	
Total Floor Area	725.6 m <sup>2</sup>	
Total Leasable Area	725.6 m <sup>2</sup>	

Property number: A100

Name of property:

Court		

Acquisition Date	July 16, 2015
Acquisition Price	JPY1,782 million
(Note)	
Location	Sapporo, Hokkaido
Construction Date	November 2007
Category of Assets	Trust Beneficiary Interest
Seller	Valletta Godo Kaisha
Total Floor Area	7,577.24 m²
Total Leasable Area	5,230.18 m <sup>2</sup>

Property number: A101 Lieto Court Mukojima

Name of property:

Acquisition Date	July 16, 2015
Acquisition Price	JPY1,683 million
(Note)	
Location	Sumida-Ku, Tokyo
Construction Date	February 2008
Category of Assets	Trust Beneficiary Interest
Seller	Valletta Godo Kaisha
Total Floor Area	3,170.99 m²
Total Leasable Area	2,940.20 m²

Property number: A102

Name of property:

Lieto Court Nishi-Ojima

Acquisition Date	July 16, 2015
Acquisition Price	JPY1,634 million
(Note)	
Location	Tokyo
Construction Date	February 2008
Category of Assets	Trust Beneficiary Interest
Seller	Valletta Godo Kaisha
Total Floor Area	2,210.45 m <sup>2</sup>
Total Leasable Area	2,048.28 m <sup>2</sup>

INV resolved at its meeting of the Board of Directors held on August 21, 2015 to acquire the following three hotel properties (total acquisition price: JPY7,369 million) as of April 28, 2015, by utilizing the excess cash-on-hand and new loans.

Property number: D35 Name of property: Flexstay Inn

June 30	al Period ended ), 2015 (reference) January 1 2015 to	Fiscal Period ended December 31, 2015 (from July 1, 2015 to
	une 30, 2015)	December 31, 2015)
Ekoda		
Acquisition Date	August 28, 2015	
Acquisition Price (Note)	JPY5,069 million	
Location	Nerima-Ku, Tokyo	
Construction Date	January 27, 1989	
Category of Assets	Trust Beneficiary Interest	
Seller	Tsukiji One Godo Kaisha	
Total Floor Area	3,932.93 m <sup>2</sup>	
Total Leasable Area	3.932.93 m <sup>2</sup>	
	- 7	
Property number: D36 Tokyo-JR Tachikawa K	Name of property: Super Hotel	
Acquisition Date	August 28, 2015	
Acquisition Price (Note)	JPY1,170 million	
Location	Tachikawa, Tokyo	
Construction Date	November 2007	
Category of Assets	Trust Beneficiary Interest	
Seller	Tsukiji One Godo Kaisha	
Total Floor Area	1,832.97 m²	
Total Leasable Area	1,832.97 m²	
Shirogane Acquisition Date	Name of property: Flexstay Inn August 28, 2015	
Acquisition Price (Note)	JPY1,130 million	
Location	Taito-Ku, Tokyo	
Construction Date	March 2006	
Category of Assets	Trust Beneficiary Interest	
Seller	Tsukiji One Godo Kaisha	
Total Floor Area	1,279.16m²	
Total Leasable Area	1,279.16m²	
price indicated in the	price is based on the purchase relevant purchase agreement and isition costs, property taxes, city	

# [Other Notes]

Fiscal Period ended	Fiscal Period ended
June 30, 2015 (reference)	December 31, 2015
(from January 1, 2015 to	(from July 1, 2015 to
June 30, 2015)	December 31, 2015)
_	In the statement of cash distribution, INV recorded JPY
	708 thousand of reserve for temporary difference
	adjustments regarding the gain on negative goodwill that
	accrue during a fiscal period prior to the Reporting
	Period. All amount of such reserve is scheduled to be
	reversed in the following fiscal period.

# VI. Statement of Cash Distribution

	Fiscal Period ended June 30, 2015 (reference)	Fiscal Period ended December 31, 2015
	(from January 1, 2015 to June 30, 2015)	(from July 1, 2015 to December 31, 2015)
I. Unappropriated retained earnings	2,370,704,364 yen	3,028,323,270 yen
II. Distribution in excess of profits		
Deduction from unitholders' capita	-	763,290,954 yen
III. Distribution amount	2,295,069,960 yen	3,790,905,282 yen
(Distribution per unit)	(860 yen)	(1,187 yen)
Profit distribution	2,295,069,960 yen	3,027,614,328 Yen
(Profit distribution per unit)	(860 yen)	(948 yen)
Excess profit distribution	-	763,290,954 yen
(Excess profit distribution per unit)	-	(239 yen)
IV Voluntary reserve		
Reserve for temporary difference adjustments	-	708,942 yen
V Retained earnings carried forward	75,634,404 yen	-
Calculation method of	In accordance with the	In accordance with the
distribution amount	distribution policy set forth in	distribution policy set forth in
	Article 17, Paragraph 1 of the	Article 17, Paragraph 1 of the
	Articles of Incorporation of	Articles of Incorporation of
	Investment Corporation, the	INV, the distribution amount
	distribution amount shall be the	shall be the amount which does
	amount which does not exceed	not exceed the amount of
	the amount of profits but	profits but exceeds 90% of the
	exceeds 90% of the	distributable profit as defined
	distributable profit as defined	in Article 67-15 of the Special
	in Article 67-15 of the Special	Taxation Measures Act.

Taxation Measures Act. However, in the event that any tax losses arise, or if no profits have been recorded for tax purposes due to tax losses carried forward, the distribution amount may be as reasonably determined Investment Corporation. Pursuant to this policy, Investment Corporation determined the distribution amount to be 2,295,069,960 yen out of the net income of 2,295,304,665 yen. Investment Corporation did not distribute any amounts in excess of profit, as set forth in Article 17, Paragraph 4 of the Articles of Incorporation.

However, in the event that any tax losses arise, or if no profits have been recorded for tax purposes due to tax losses carried forward, the distribution amount may be as reasonably determined by INV. Pursuant to this policy, INV determined the distribution amount 3,027,614,328 yen out of the unappropriated retained earnings of 3,028,323,270 yen. Moreover, INV make exess profit distribution (refund of investment), based on policy on the distribution of funds as set forth in Article 17, Paragraph 4 of the Articles of Incorporation. Based on such policy, INV declared a distribution (refund of investment) of 763,290,954 yen, which is the amount equivalent to approximately 60% the depreciation of expense of 1,275,714,057 yen.

(Note) INV is permitted to distribute the amount determined by INV as excess profit distribution if the amount of the profit is less than 90% of the distributable profit, or if INV determines that such distribution is appropriate, to the extent that such distribution amount does not exceed the amount prescribed in the relevant laws and regulations, etc. (including the rules of The Investment Trusts Association, Japan, etc.). Moreover, if the distribution amount does not satisfy certain requirements provided in the special taxation measures for investment corporations, INV is permitted to distribute cash in any amount determined by INV for the purpose of satisfying such requirements. Please note that the amount of distribution in excess of the profit for the relevant fiscal period shall be subtracted from the balance of the capital surplus upon payment of the distribution amount.

#### **Note**

Accompanying English financial information, comprising Balance Sheet, Statement of Income, Statement of Unitholders' Equity, Notes to financial statements and statement of Cash Distribution, have been translated from the Japanese financial statements of the Investment Corporation prepared in accordance with the Act on Investment Trusts and Investment Corporations of Japan.

Under Article 130 of the Act on Investment Trusts and Investment Corporations of Japan, the Japanese financial statements for the six months ended December 31, 2015 have been audited by Ernst & Young ShinNihon LLC, in accordance with auditing standards generally accepted in Japan. However, English translation of the Japanese language report of independent auditors is not attached herein since the accompanying English translation of Balance Sheet, Statement of Income, Statements of Unitholders' Equity, Notes to financial statements and Statement of Cash Distribution are unaudited.

Regarding the English audited financial statements, please refer to the "Audited Financial Statements" on the website of Invincible Investment Corporation:

http://www.invincible-inv.co.jp/eng/cms/doc.html

# VII. Statement of Cash Flow (Reference Information)

		(Unit: thousands of yen)
	Fiscal Period ended June 30, 2015 (from January 1, 2015 to June 30, 2015)	Fiscal Period ended December 31, 2015 (from July 1, 2015 to December 31, 2015)
Cash flows from operating activities	· · · · · ·	, ,
Net income before taxes	2,295,909	2,953,293
Depreciation expenses	986,795	1,275,744
Investment unit issuance expenses	-	138,866
Finance related costs	140,328	982,261
Interest received	(1,242)	(814)
Interest paid	379,341	296,892
Increase (decrease) in allowance for doubtful accounts	467	58
Decrease (increase) in accounts receivable	6,739	(431,538)
Decrease (increase) in consumption tax receivable	1,002,839	(611,612)
Increase (decrease) in accounts payable	21,539	(25,114)
Increase (decrease) in accrued liabilities	17,865	1,989
Increase (decrease) in accrued expenses	49,396	(9,097)
Increase (decrease) in advances received	49,576	52,504
Increase (decrease) in deposits received	(13,787)	12,935
Others	(9,953)	4,131
Subtotal	4,925,816	4,640,500
Proceeds of interest	1,242	814
Payment of interest	(381,197)	(328,496)
Payment of corporate taxes, etc.	(640)	(583)
Cash flows from operating activities	4,545,220	4,312,234
Cash flows from investing activities		
Payment for acquisition of tangible assets in trust	(13,512,228)	(37,422,498)
Payment for acquisition of intangible assets in trust	-	(5,836,789)
Proceeds of tenant leasehold and security deposits in trust	406,054	239,098
Proceeds of tenant leasehold and security deposits in trust	(95,186)	(40,738)
Others	(1,487)	(31,694)
Cash flows from investing activities	(13,202,847)	(43,092,621)
Cash flows from financing activities		
Proceeds from short-term debt	-	1,401,000
Repayment of short-term debt	-	(321,000)
Proceeds from long-term debt	6,241,000	90,619,000
Repayment of long-term debt	(1,200,000)	(62,341,000)
Repayment of long-term debt in trust		(9,960,000)
Finance related costs	(81,398)	(1,250,43)
Payment of distributions	(1,952,824)	(2,292,901)
Proceeds from issuance of investment units	-	29,230,158

		(Unit: thousands of yen)
	Fiscal Period ended	Fiscal Period ended
	June 30, 2015	December 31, 2015
	(from January 1, 2015 to	(from July 1, 2015 to
	June 30, 2015)	December 31, 2015)
Cash flows from financing activities	3,006,776	45,084,824
Increase (decrease) in cash and cash equivalents	(5,650,850)	6,304,437
Beginning balance of cash and cash equivalents	13,165,393	7,514,543
Closing balance of cash and cash equivalents *1	7,514,543	13,818,981

# [Notes Concerning Significant Accounting Policies (Reference Information)]

By Period	Fiscal Period ended June 30, 2015	Fiscal Period ended December 31,
Item	(from January 1 to June 30, 2015)	2015 (from July 1 to December 31,
		2015)
Cash and cash equivalents as stated	Cash and cash equivalents as stated	Cash and cash equivalents as stated
in Statement of Cash Flows	in the Statement of Cash Flows	in the Statement of Cash Flows
	consist of cash on hand and cash in	consist of cash on hand and cash in
	trust, floating deposits, deposits in	trust, floating deposits, deposits in
	trust and short-term investments that	trust and short-term investments that
	are very liquid and realizable with a	are very liquid and realizable with a
	maturity of three months or less	maturity of three months or less
	when purchased and that are subject	when purchased and that are subject
	to insignificant risks of changes in	to insignificant risks of changes in
	value.	value.

# [Notes to Statement of Cash Flow (Reference Information)]

By Period	Fiscal Period ended June 30, 2015	Fiscal Period ended December 31,	
Item	(from January 1 to June 30, 2015)	2015 (from July 1 to December 31,	
		2015)	
*1. Relationship between cash	(As of June 30, 2015) (Unit: thousands of yen)	,	
and cash equivalents in statement of	Cash and deposits 2,691,92	1 Cash and deposits 7,885,398	
cash flows and amounts in	Cash and deposits in trust 4,822,62	Cash and deposits in trust 5,933,582	
accompanying balance sheet	Cash and cash equivalents 7,514,54	Cash and cash equivalents 13,818,981	

"My Number" informed by municipalities is necessary for taxation procedure on investment units. Thus, it is necessary for unitholders to notify your "My Number" with your brokerage, etc.

Usage of "My Number" in investment units related affairs

"My Number" is recorded on payment record and the payment record is filed with the relevant tax authority pursuant to laws and ordinances.

Major payment record \*Payment record regarding cash distribution

Usage of "My Number" includes taxation related procedures on the investment units. It is necessary for unitholders to notify your "My Number" with your brokerage, etc.

Inquiries regarding notifying "My Number"

- Unitholders whose investment units are managed in brokerage accounts Each brokerage
- Unitholders who have no brokerage account
   Transfer Agent Department, Sumitomo Mitsui Trust Bank, Limited
   Toll-free Telephone Number 0120-782-031

\* As of October 2015

## Overview of Unitholders/Investment Units

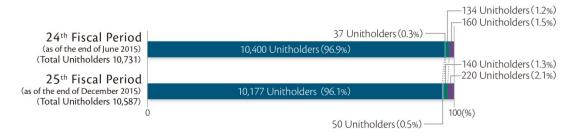
#### **■**Historical Unit Price



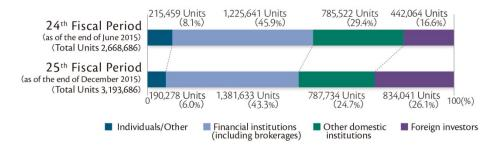
(Note) Unit prices indicate the closing price on the TSE market. Development of Tokyo Stock Exchange REIT Index indicates on or after January 4, 2013 on the assumption that the closing price of INV's unit price is deemed as identical to the closing price of Tokyo Stock Exchange REIT index as of January 4, 2013.

#### **■ Distribution of Unitholders**

#### ■ Number of Unitholders by Owner



### ■ Number of Investment Units by Owner



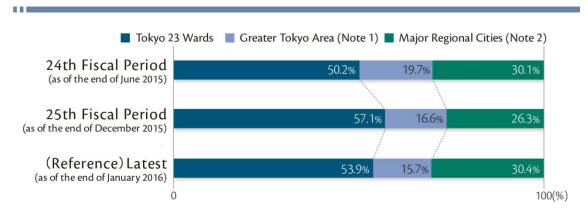
# Portfolio Data

#### Portfolio Characteristics

At the end of the reporting period, the number of properties held by the Investment Corporation totaled 111, including 66 residential properties, 37 hotels, 7 retail and office buildings, and as well as one parking lot with a total acquisition value of JPY 173,815 million and a total leasable area of 295,546.92 m<sup>2</sup>.

#### **Investment Ratio by Region**

(Note) The ratios below are indicated based on the acquisition price and are rounded to one decimal place.



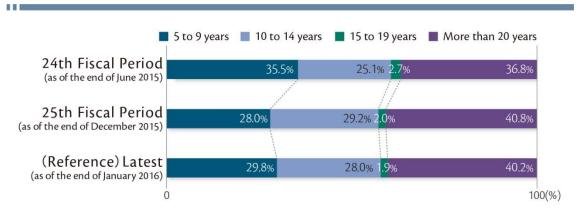
(Note 1) Greater Tokyo Area indicates Tokyo excluding 23 Wards, Kanagawa, Chiba, and Saitama.

(Note 2) Major Regional Cities indicates "areas surrounding Tokyo" and "major cities including ordinance designated cities and surrounding areas.

#### **By Property Type**



### By Property Age



(Note) Open parking lots are not counted in the property age distribution since they lack building structures.

Property			Leasable Area	Rentable	Acquisition	Investment	Occupancy
Number	Name of Property	Location	(m <sup>2</sup> )	Units	Price (JPY mn)	Ratio (%)	Rate (%
A26 A27	Nisshin Palacestage Daitabashi	Suginami-ku, Tokyo	1,771.13	98	1,251	0.7	ç
A27	Nisshin Palacestage Higashi- Nagasaki	Toshima-ku, Tokyo	2,681.94	60	1,229	0.7	ç
A28	Growth Maison Gotanda	Shinagawa-ku, Tokyo	1,051.50	48	888	0.5	10
A29	Growth Maison Kameido	Koto-ku, Tokyo	1,367.96	66	1,070	0.6	9
A30	Emerald House	Itabashi-ku, Tokyo	2,152.31	96	1,505	0.8	9
A31	Harmonie Ochanomizu	Bunkyo-ku, Tokyo	1,748.24	65	1,428	0.8	10
A32	Suncrest Shakujii-Koen	Nerima-ku, Tokyo	3,029.16	29	1,088	0.6	!
A33	Growth Maison Shin- Yokohama	Yokohama-shi, Kanagawa	1,858.44	68	1,059	0.6	
A34	Belle Face Ueno- Okachimachi	Taito-ku, Tokyo	1,351.11	64	1,023	0.6	1
A35	Grand Rire Kameido	Koto-ku, Tokyo	1,562.26	72	906	0.5	1
A36	Growth Maison Ikebukuro	Toshima-ku, Tokyo	952.89	42	825	0.4	!
A37	Growth Maison Yoga	Setagaya-ku, Tokyo	1,015.34	39	795	0.4	!
A38	Route Tachikawa	Tachikawa-shi, Tokyo	1,368.57	24	676	0.4	10
A39	Shibuya-Honmachi Mansion	Shibuya-ku, Tokyo	1,167.50	25	651	0.4	1
A40	City Heights Kinuta	Setagaya-ku, Tokyo	1,235.93	19	646	0.4	
A41	Acseeds Tower Kawaguchi- Namiki	Kawaguchi-shi, Saitama	1,210.74	57	620	0.3	
A42	Capital Heights Kagurazaka	Shinjuku-ku, Tokyo	1,126.65	26	604	0.3	
A43	College Square Machida	Machida-shi, Tokyo	1,047.75	62	589	0.3	1
A44	Belair Meguro	Meguro-ku, Tokyo	557.05	25	589	0.3	
A45	Wacore Tsunashima I	Yokohama-shi, Kanagawa	907.46	50	572	0.3	
A46	Foros Nakamurabashi	Nerima-ku, Tokyo	815.77	37	566	0.3	1
A47	Growth Maison Kaijin	Funabashi-shi, Chiba	2,040.27	34	557	0.3	
A48	College Square Machiya	Arakawa-ku, Tokyo	871.35	43	510	0.3	1
A51	City House Tokyo Shinbashi	Minato-ku, Tokyo	3,364.00	86	2,520	1.4	
A52	Winbell Kagurazaka	Shinjuku-ku, Tokyo	4,032.70	118	3,260	1.8	
A53	Nishiwaseda Cresent Mansion	Shinjuku-ku, Tokyo	4,310.77	69	1,880	1.0	
A54	Lexington Square Akebonobashi	Shinjuku-ku, Tokyo	1,987.88	88	1,450	0.8	
A56	Casa Eremitaggio	Meguro-ku, Tokyo	1,197.19	17	1,070	0.6	
A59	Towa City Coop Shinotsuka II	Toshima-ku, Tokyo	1,627.13	58	866	0.5	
A61	Bichsel Musashiseki	Nerima-ku, Tokyo	1,220.24	70	577	0.3	
A62	Lexel Mansion Ueno Matsugaya	Taito-ku, Tokyo	1,969.45	29	970	0.5	1
A63	Towa City Coop Sengencho	Yokohama-shi, Kanagawa	3,426.36	154	1,110	0.6	
A64	Royal Park Omachi	Sendai-shi, Miyagi	1,929.59	51	415	0.2	
A65	Lexington Square Haginomachi	Sendai-shi, Miyagi	1,528.58	39	330	0.2	
A66	Visconti Kakuozan	Nagoya-shi, Aichi	705.75	8	255	0.1	
A71	Lexington Square Daitabashi	Suginami-ku, Tokyo	1,430.64	43	977	0.5	
A72	Lexington Square Honjo Azumabashi	Sumida-ku, Tokyo	784.74	33	511	0.3	
A73	AMS TOWER Minami 6-Jo	Sapporo-shi, Hokkaido	4,460.56	120	1,180	0.6	
A75	Spacia Ebisu	Shibuya-ku, Tokyo	7,794.91	109	7,010	3.8	
A76	Neo Prominence	Kita-ku, Tokyo	3,574.70	52	1,660	0.9	
A77	Invoice Shin-Kobe Residence	Kobe-shi, Hyogo	2,773.71	81	1,260	0.7	
	i .		+				
A78	Cosmo Court Motomachi	Kobe-shi, Hyogo	2,310.49	82	973	0.5	

Purpose	Property Number	Name of Property	Location	Leasable Area (m²)	Rentable Units	Acquisitio n Price (JPY mn)	Investment Ratio (%)	Occupancy Rate (%)
Resi	A80	Revest Matsubara	Nagoya-shi, Aichi	1,955.40	70	657	0.4	93.1
Residential	A81	Sun Terrace Minami Ikebukuro	Toshima-ku, Tokyo	898.70	38	625	0.3	100.0
	A82	Alba Noritake Shinmachi	Nagoya-shi, Aichi	1,731.68	64	608	0.3	95.1
	A83	Revest Meieki Minami	Nagoya-shi, Aichi	1,634.60	61	597	0.3	100.0
	A84	Revest Heian	Nagoya-shi, Aichi	1,554.03	40	595	0.3	100.0
	A85	Vendir Hamaotsu Ekimae	Otsu-shi, Shiga	2,670.66	81	581	0.3	87.4
	A86	Salvo Sala	Osaka-shi, Osaka	1,428.12	54	544	0.3	98.5
	A87	Excellente Kagurazaka	Shinjuku-ku,Tokyo	701.92	33	543	0.3	88.2
	A88	Luna Court Edobori	Osaka-shi, Osaka	1,185.50	50	525	0.3	100.0
	A89	Winntage Kobe Motomachi	Kobe-shi, Hyogo	1,433.35	57	512	0.3	82.4
	A90	Queen's Court Fukuzumi	Koto-ku, Tokyo	765.18	25	456	0.2	96.6
	A91	Corp Higashinotoin	Kyoto-shi, Kyoto	1,029.05	42	446	0.2	97.9
	A92	Belair Oimachi	Shinagawa-ku, Tokyo	530.60	26	412	0.2	100.0
	A93	Siete Minami-Tsukaguchi	Amagasaki-shi, Hyogo	1,020.86	40	374	0.2	95.0
	A94	Prime Life Sannomiya Isogami Koen	Kobe-shi, Hyogo	789.12	32	373	0.2	100.0
	A95	HERMITAGE NANBA WEST	Osaka-shi, Osaka	992.76	21	355	0.2	91.2
	A96	Century Park Shinkawa 1-bankan	Nagoya-shi, Aich	1,477.62	44	335	0.2	91.0
	A97	West Avenue	Kunitachi-shi, Tokyo	794.80	40	331	0.2	80.0
	A98	Little River Honmachibashi	Okasa-shi, Osaka	974.81	31	310	0.2	96.9
	A99	Prime Life Mikage	Kobe-shi, Hyogo	761.18	28	297	0.2	96.6
	A100	City Court Kitaichijo	Sapporo-shi, Hokkaido	5,230.18	127	1,782	1.0	96.8
	A101	Lieto Court Mukojima	Sumida-ku, Tokyo	2,940.20	82	1,683	0.9	99.0
	A102	Lieto Court Nishi-Ojima	Koto-ku, Tokyo	2,048.28	91	1,634	0.9	100.0
	A103	Royal Parks Momozaka (Note 2)	Osaka-shi, Osaka	8,776.26	147	2,910	1.6	100.0
	Subtotal		1	128,579.37	3,860	66,092	35.9	95.7
Offic	В8	Kindai Kagakusha Building	Shinjuku-ku, Tokyo	1,451.54	13	1,301	0.7	98.7
e Builc	В9	Shinjuku Island	Shinjuku-ku, Tokyo	526.43	1	715	0.4	100.0
Buildings/Retail Facilities	B14	Lexington Plaza Nishigotanda	Shinagawa-ku, Tokyo	6,033.58	11	4,880	2.7	100.0
Retail I	B15	Cross Square NAKANO	Nakano-ku, Tokyo	2,145.00	45	1,060	0.6	79.1
aciliti	B16	Ohki Aoba Building	Sendai-shi, Miyagi	2,178.41	13	816	0.4	100.0
SS	B17	Lexington Plaza Hachiman	Sendai-shi, Miyagi	8,419.15	18	3,280	1.8	100.0
	B18	AEON TOWN Sukagawa	Sukagawa-shi, Fukushima	18,440.58	1	2,320	1.3	100.0
		Subtotal		39,194.69	102	14,372	7.8	98.8
Parking Lots	C1	Stop Parking Kanda-Sudacho	Chiyoda-ku Tokyo	81.04	1	97	0.1	100.0
		Subtotal		81.04	1	97	0.1	100.0
Hotel	D1	Hotel MyStays Kanda	Chiyoda-ku, Tokyo	2,585.72	126	2,851	1.5	100.0
s	D2	Hotel MyStays Asakusa	Sumida-ku, Tokyo	3,327.38	160	2,584	1.4	100.0
	D3	Hotel MyStays Kyoto-shijo	Kyoto-shi, Kyoto	7,241.51	224	6,024	3.3	100.0
	D4	MyStays Shin-Urayasu Conference Center	Urayasu-shi, Chiba	6,232.30	175	4,930	2.7	100.0
	D5	Hotel MyStays Maihama	Urayasu-shi, Chiba	2,456.36	90	4,870	2.6	100.0

Property Number		Location	Leasable Area (m²)	Rentable Units	Acquisitio n Price (JPY mn)	Investment Ratio (%)	Occupancy Rate (%)
D6	Hotel Vista Premio Dojima	Osaka-shi, Osaka	9,445.32	141	3,845	2.1	100.0
D7	Hotel MyStays Nagoya-Sakae	Nagoya-shi, Aichi	9,064.71	270	2,958	1.6	100.0
D8	Hotel MyStays Sakaisuji-Honmachi	Osaka -shi, Osaka	4,188.83	190	2,514	1.4	100.
D9	Hotel MyStays Yokohama	Yokohama-shi, Kanagawa	7,379.43	190	2,119	1.2	100.
D10	Hotel MyStays Nippori	Arakawa-ku , Tokyo	1,719.29	93	1,898	1.0	100.
D11	Hotel MyStays Fukuoka-Tenjin-Minami	Fukuoka-shi, Fukuoka	3,412.71	177	1,570	0.9	100.
D12	Flexstay Inn Iidabashi	Shinjuku-ku, Tokyo	2,953.38	59	1,381	0.8	100.
D13	Hotel MyStays Ueno Inaricho	Taito-ku, Tokyo	1,150.76	72	1,331	0.7	100.
D14	Flexstay Inn Shinagawa	Shinagawa-ku, Tokyo	1,134.52	55	1,242	0.7	100
D15	Flexstay Inn Tokiwadai	Itabashi-ku, Tokyo	2,539.75	129	1,242	0.7	100
D16	Flexstay Inn Sugamo	Toshima-ku, Tokyo	2,089.86	104	1,192	0.6	100
D17	Hotel MyStays Otemae	Osaka-shi, Osaka	4,956.66	110	1,192	0.6	100
D18	Flexstay Inn Kiyosumi Shirakawa	Koto-ku, Tokyo	2,673.64	55	749	0.4	100
D19	Flexstay Inn Nakanobu P1	Shinagawa-ku, Tokyo	770.56	39	589	0.3	100
D20	Flexstay Inn Nakanobu P2	Shinagawa-ku, Tokyo	391.49	22	283	0.2	100
D21	APA Hotel Yokohama-Kannai	Yokohama-shi, Kanagawa	6,568.51	451	8,350	4.5	100
D22	Hotel Nets Hakodate	Hakodate-shi, Hokkaido	7,961.26	202	2,792	1.5	100
D23	Flexstay Inn Shirogane	Minato-ku, Tokyo	1,754.06	84	2,119	1.2	100
D24	Hotel MyStays Haneda	Ota-ku, Tokyo	5,400.16	174	7,801	4.2	100
D25	Hotel MyStays Kameido P1	Koto-ku, Tokyo	4,349.67	265	5,594	3.0	100
D26	Hotel MyStays Ueno Iriyaguchi	Taito-ku, Tokyo	2,247.92	97	3,821	2.1	100
D27	Hotel MyStays Kameido P2	Koto-ku, Tokyo	2,793.99	175	3,742	2.0	100
D28	Hotel Vista Shimizu	Shizuoka-shi, Shizuoka	3,559.81	152	2,198	1.2	100
D29	Super Hotel Shinbashi/ Karasumoriguchi	Minato-ku, Tokyo	1,403.89	74	1,624	0.9	100
D30	Flexstay Inn Higashi-Jujo	Kita-ku, Tokyo	1,714.53	88	1,277	0.7	100
D31	Hotel MyStays Utsunomiya	Utsunomiya-shi, Tochigi	11,733.23	116	1,237	0.7	100
D32	Flexstay Inn Kawasaki-Kaizuka	Kawasaki-shi, Kanagawa	1,190.57	64	980	0.5	100
D33	Comfort Hotel Toyama	Toyoma-shi, Toyama	3,305.64	150	979	0.5	100
D34	Flexstay Inn Kawasaki-Ogawacho	Kawasaki-shi, Kanagawa	725.60	62	906	0.5	100
D35	Flexstay Inn Ekoda	Nerima-ku, Tokyo	3,932.93	210	5,069	2.8	100
D36	Super Hotel Tokyo-JR Tachikawa Kitaguchi	Tachikawa-shi, Tokyo	1,832.97	96	1,170	0.6	100
D37	Super Hotel JR Uenoiriyaguchi	Taito-ku, Tokyo	1,279.16	69	1,130	0.6	100
D38	Hotel MyStays Shinsaibash (Note 2)	Osaka-shi, Osaka	1,942.01	54	3,160	1.7	100
D39	Comfort Hotel Kurosaki (Note 2)		3,207.60	151	1,148	0.6	100
D40	Comfort Hotel Maebashi (Note 2)	Maebashi-shi, Gunma	3,660.96	153	1,128	0.6	100
D41	Comfort Hotel Tsubame-Sanjo (Note 2)	Sanjo-shi, Niigata	3,099.90	132	1,010	0.5	100
D42		Kitami-shi, Hokkaido	3,009.50	127	851	0.5	100
-	Subtotal	I.	152,388.05	5,627	103,459	56.2	100
	Total		320,243.15	9,590	184,022	100.0	98

(Note1) Figures are rounded down to the indicated unit and percentages are rounded to one decimal place.(Note2) Acquired as of January 22, 2016

# Overview of the properties acquired in January, 2016 (6 properties)

# 5 Hotels and 1 Residential Property Acquired in January

# D38: Hotel MyStays Shinsaibashi FOIEL MYSTAYS



Location	1-930, Nishi-Shinsaibashi, Chuo-Ku, Osaka City, Osaka		
Transport	2 min from Subway Midosuji Line, Shinsaibashi station		
Constrcution Date	September 1984		
Renovation Date	March 2015		
Number of Guest Rooms	54		
Total Floor Area (m²)	1,942.01m²		
Lot Area (m²)	413.96m²		
Type of Contract	Fixed rent plus variable rent type		





Location	3-13-13, Kurosaki, Yahatanishi-Ku, Kitakyusyu Cit Fukuoka			
Transport	3 min from JR Kagoshima Main Line, Kurosaki station			
Constrcution Date	February 2009			
Renovation Date	_			
Number of Guest Rooms	151			
Total Floor Area (m²)	3,207.60ml			
Lot Area (m²)	826.45ml			
Type of Contract	Fixed rent			



Location	2-18-14, Omote-Cho, Maebashi City, Gunma
Transport	3 min from JR Ryomou Line, Maebashi station
Constrcution Date	March 2009
Renovation Date	_
Number of Guest Rooms	153
Total Floor Area (m²)	3,660.96ml
Lot Area (m²)	874_39㎡
Type of Contract	Fixed rent

## A103 : Royal Parks Momozaka









Location	5-38, Fudegasaki-Chou, Tennouji-Ku, Osaka City, Osaka
Transport	6 min from Kintetsu Nara/Osaka Line, Osaka-Uehonmach station
Constrcution Date	June 2007
Structure / No. of Stories	Steel frame and reinforced concrete structure with flat roof, 14 stories with basement
Rentable Units	144, 3 (Retail)
Leasable Area (m²)	8,776.26ml
Lot Area (m²)	3,043.89ml
Type of contract	Fixed rent (Residential) / Pass-through (Retail)

#### D41 : Comfort Hotel Tsubamesanjo





Location	2-115, Sugoro, Sanjyo City, Niigata		
Transport	3 min from JR Jyoetsu Shinkansen, Tsubamesanjyo station		
Constrcution Date	June 2007		
Renovation Date	_		
Number of Guest Rooms	132		
Total Floor Area (m²)	3,099.90m²		
Lot Area (m²)	1,936.96m²		
Type of Contract	Fixed rent		

#### D42 : Comfort Hotel Kitami





Location	3-4, Ohdori-Nishi, Kitami City, Hokkaido
Transport	3 min from JR Sekihoku Main Line, Kitami station
Constrcution Date	March 2008
Renovation Date	_
Number of Guest Rooms	127
Total Floor Area (m²)	3,009.50ml
Lot Area (m²)	926.30ml
Type of Contract	Fixed rent

## Information for Unitholders

## Notification Process for Address Changes

Please notify your brokerage (financial instruments business operator) regarding changes to addresses, names, registered seals, and the like. Unitholders who have special accounts instead of brokerage accounts should contact the transfer account management institution (financial instruments business operator) below.

Unitholders of the pre-merger Investment Corporation (former Tokyo Growth REIT Fund)

Mitsubishi UFJ Trust and Banking Corporation Limited Toll-free Number: 0120-255-100

Unitholders of the former LCP Investment Corporation

Sumitomo Mitsui Trust Bank, Limited Toll-free Number: 0120-782-031

### Dividends

Unitholders may collect "dividends" by submitting the "Dividends Receipt" at your local Japan Post Bank or at the deposit teller of a post office. In the case that the collection period is past, please specify the collection method on the back of the "Dividends Receipt," and either mail the receipt to the Transfer Agent Department of the Sumitomo Mitsui Trust Bank, Limited or collect from a branch teller.

(Bank Transfers)

Should you desire to specify bank transfers for future dividends, please notify your brokerage (financial instruments business operator).

(Note) Please collect dividends within 3 years of distribution. Please note that payments cannot be made after 3 years due to the rules and regulations of the Articles of Incorporation of the Investment Corporation.

### Notification

(Notice of Dividend Payment)

The 2008 amendment of the Special Taxation Measures Law (Act No. 23 of April 30, 2008) mandated the sending to unitholders a "Notice of Dividend Payment" stating the dividend amount, amount of taxes withheld, and the like. If you collect dividends via a "Dividends Receipt," please view the "Notice of Dividend Payment" sent alongside it. If you have specified a wire transfer, the

"Dividend Statement" delivered with the dividend payment is the "Notice of Dividend Payment." Both documents may be used as supporting documents when filing income tax returns.

#### (Characters for Addresses and Names of Unitholders)

With the digitization of investment securities, if there are Chinese characters in your address or names that the Japan Securities Depository Center (JASDEC) has not included in the transfer system, please list in the Investors' Registry by converting part or all of the characters to those that JASDEC has included in the transfer system or to katakana. Please be aware that correspondence may be addressed using characters that JASDEC has included in the transfer system. Please inquire with your brokerage regarding characters registered for your address and name.

## Annual Schedule



## Inquiries

For inquiries regarding INV: Consonant Investment Management Co., Ltd.

TEL: 03-5411-2731 (Main)

Weekdays 9:30-17:30

## Website What's New Portfolio This page describes up-Portfolio MAP and Portfolio List provides summaries of particular properties. Occupancy Rates and Hotel Performance is renewed toward the end of each month. dated information in addition press releases. Investor Relations This page describes Financial Results Information, Financial インヴィンシブル 投資法人 E#>-+:863 Information, Disclosure Materials, and the IR Schedule. RSS 2014年5月末 2014年12月末 573円(出版) 733円(出版) 733円(出版) 831(1年取 1,306円 Through the RSS system INV provides updated information on this website. Distribution Per Unit This page describes the latest information about distribution. IRメール配信登録 ADMONSOR Continues Continues

**INV** Website

http://www.invincible-inv.co.jp/

## For Unitholders

Inquiries

Investors' Registry	Sumitomo Mitsui Trust Bank, Limited 4-1, Marunouchi 1-chome,			
Administrator	Chiyoda-ku, Tokyo			
Special Account Management	<unitholders former="" fund="" growth="" of="" reit="" the="" tokyo=""></unitholders>			
Institution	Mitsubishi UFJ Trust and Banking Corporation Limited			
	4-5, Marunouchi 1-chome, Chiyoda-ku, Tokyo			
	<unitholders corporation="" forme="" investment="" lcp="" of="" the=""></unitholders>			
	Sumitomo Mitsui Trust Bank, Limited			
	4-1, Marunouchi 1-chome Chiyoda-ku, Tokyo			
Correspondence	Transfer Agent Department, Sumitomo Mitsui Trust Bank,			
	Limited			
	8-4, Izumi 2-chome, Suginami-ku, Tokyo, 168-0063			
(Telephone Assistance)	Toll-free Telephone Number 0120-782-031			
	Administrative services are available at the main and branch			
	offices throughout			
	Japan of Sumitomo Mitsui Trust Bank, Limited			

Matters to be additionally stated regarding Asset Management Report (Fiscal Period ended December 31, 2015 (July 1, 2015 to December 31, 2015))

# **Invincible Investment Corporation**

With respect to the contents of page 18 of INV's Asset Management Report (Fiscal Period ended December 31, 2015 (July 1, 2015 to December 31, 2015)), INV adds the following matters to the end of "Overview of the Investment Corporation, 4. Asset Management Company, Asset Custody Companies, and General Administrative Agents".

- (Note 5) In the Reporting Period, with respect to the handling of the Individual Numbers and the Corporate Numbers (hereinafter referred to as the "Individual Numbers, etc."), INV has amended the details of the entrustment of the affairs pertaining to the General Administrative Agent, due to the Act on the Use of Numbers to Identify a Specific Individual in the Administrative Procedure coming into effect.
  - (i) As of December 15, 2015, (a) with respect to the entrustment agreement that was entered into between INV and Sumitomo Mitsui Trust Bank, Limited, which is the general administrative agent (administration of investors' registry), INV has added the entrustment of the affairs regarding the collection, registration, storage and disposal or deletion of the Individual Numbers, etc. of the unitholders and the holders of investment unit options and (b) with respect to the special account management agreement that was entered into between INV and Sumitomo Mitsui Trust Bank, Limited, which is the special account management company, INV has added the entrustment of the affairs regarding the collection, registration, storage and disposal or deletion of the Individual Numbers, etc. of the affiliates of special accounts; and
  - (ii) As of October 23, 2015, with respect to the special account management agreement that was entered into between INV and Mitsubishi UFJ Trust and Banking Corporation Limited, the special account management company, INV has added the entrustment of the affairs regarding the collection, registration, storage and disposal or deletion of the Individual Numbers, etc. of the affiliates of special accounts.